

# **VINTAGETM**

K-2240

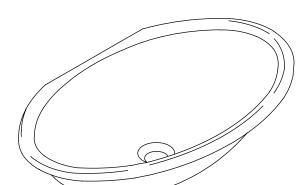
#### **Features**

- Vitreous china
- Undercounter
- With overflow
- 21-1/4" (54 cm) x 12-1/4" (31.1 cm)

## **Codes/Standards Applicable**

Specified model meets or exceeds the following:

- ASME A112.19.2
- IAPMO/UPC
- CSA B45



**UNDERCOUNTER LAVATORY** 

#### Colors/Finishes

- 0: White
- Other: Refer to Price Book for additional colors/finishes

#### **Accessories:**

- CP: Polished Chrome
- Other: Refer to Price Book for additional colors/finishes

# **Specified Model**

Model	Description	Colors/Finishes				
K-2240	21-1/4" (54 cm) x 12-1/4" (31.1 cm) undercounter lavatory	□ 0 White	□ Other			
Recommended Accessory						
K-8998	P-trap	□ CP	☐ Other			

# **Product Specification**

The undercounter lavatory shall be 21-1/4" (54 cm) in length and 12-1/4" (31.1 cm) in width. Lavatory shall be made of vitreous china. Lavatory shall have overflow. Lavatory shall be Kohler Model K-2240-\_\_\_\_\_.

# **VINTAGETM**

### **Technical Information**

Fixture*:		basin area	water depth		
Lavatory		21" (53.3 cm) x	4-7/8"		
_		12" (30.5 cm)	(12.4 cm)		
Drain	1-3/4"				
hole	(4.4 cm) D.				
* Approximate measurements for comparison only.					

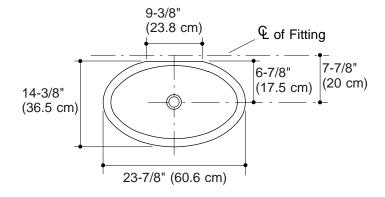
Included Components:				
Basin clamp assembly	52047			
Adjustable linkage	40372			
Cut-out template	1046699-7			
,				

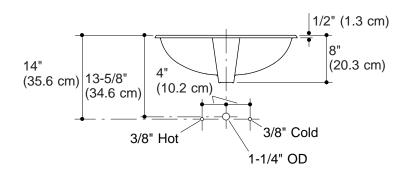
### **Installation Notes**

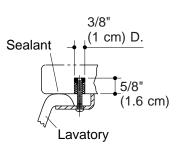
Install this product according to the installation guide.

Supplied basin clamp assemblies require 1" (2.5 cm) minimum countertop thickness. Installer must supply anchors for thinner countertops.

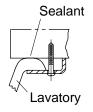
NOTICE: Countertop manufacturer or cutter must use the cut-out template provided with the product or a current one provided by Kohler (call 1-800-4-KOHLER). Kohler is not responsible for cut-out errors when an incorrect cut-out template is used.







**Marble Slab** Installation



**Wood Counter** Installation

Note: Waterproof unprotected overhang area on the underside of wood counter.

**Product Diagram** 

