

## TEA-FOR-TWO<sub>TM</sub>

#### **Features**

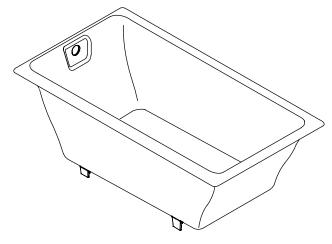
- Cast iron with Safeguard® finish
- 66" (167.6 cm) x 36" (91.4 cm) x 24" (61 cm)

## **Codes/Standards Applicable**

Specified model meets or exceeds the following:

- IAPMO/UPC
- ASME A112.19.1M
- ASME A112.19.7M
- ICC/ANSI A117.1





#### Colors/Finishes

- 0: White
- Other: Refer to Price Book for additional colors/finishes

#### **Accessories:**

- CP: Polished Chrome
- PB: Polished Brass
- Other: Refer to Price Book for additional colors/finishes
- NA: None applicable

## **Specified Model**

Model	Description		Colors/Finis	hes
K-855	Bath, drop-in rim style		□ 0	☐ Other
K-855-L	Bath, left drain, integral flange		□ 0	☐ Other
K-855-R	Bath, right drain, integral flange		□ 0	☐ Other
Required Ac	cessory			
	Drain	□ CP	□ PB	☐ Other

### **Product Specification**

Undermount installation kit

The bath shall be 66'' (167.6 cm) in length, 36'' (91.4 cm) in width, and 24'' (61 cm) in height. Bath shall be made of cast iron with Safeguard<sub>®</sub> finish. Bath shall be Kohler Model K-855-\_\_\_\_\_.

□ NA

K-587

# TEA-FOR-TWOTM

### **Technical Information**

Fixture*:				
Weight	440 lbs (199.6 kg)			
Bathing Well:				
Basin area	45" (114.3 cm) x 25" (63.5 cm)			
Top area	58" (147.3 cm) x 29" (73.7 cm)			
To Overflow:				
Water depth	19-1/2" (49.5 cm)			
Capacity	105 gal (397.4 L)			
* Approximate measurements for comparison only.				

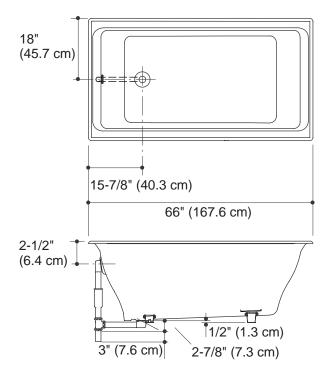
### **Installation Notes**

Install this product according to the installation guide.

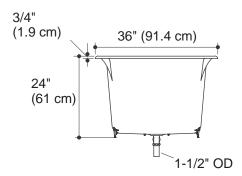
Floor support under the whirlpool must provide for a minimum of 2000 lbs (907.2 kg) loading.

For a drop-in installation, the cut-out dimension is 64-1/2'' (163.8 cm) x 34-1/2'' (87.6 cm).

For an undermount installation, the K-587 template is required.



No change in measurements if connected with drain illustrated.



**Product Diagram** 

