

ANTIQUE™

LAVATORY FAUCET
K-108


FEATURES

- Brass construction
- Flexible connections
- Brass valve bodies
- Quarter-turn washerless ceramic disc valves
- 4-5/8" spout
- 2.0 gallons per minute
- Pop-up drain with lift rod and tailpiece
- Available with six-prong or lever handles

CODES/STANDARDS APPLICABLE

Specified model meets or exceeds the following:

- ASME/ANSI A112.18.1M
- CSA B125
- Energy Policy Act of 1992
- IAPMO/UPC
- NSF 61



COLORS/FINISHES

CP Polished ChromePB Polished Brass

Other Refer to Faucets Price Book for additional finishes

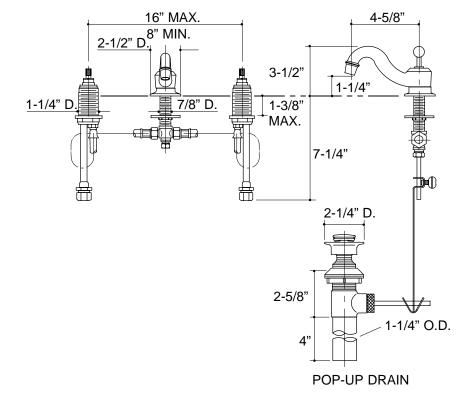
SPECIFIED MODEL:

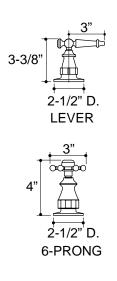
Model	Description	AC
K-108-3	With Six-Prong Handles	□СР □РВ
K-108-4	With Lever Handles	□CP □PB □Oth-er
Optional A	Accessories	

Optional Accessories		9	
K-9637	Small Lever Inserts, Pair	□СР	□РВ
K-9657	Small Lever Inserts, Pair	□Other	

PRODUCT SPECIFICATION:

Two-handle widespread lavatory faucet shall be of brass construction. Faucet shall feature brass valve bodies. Faucet shall feature quarter-turn washerless ceramic disc valves, assuring positive handle stop positioning. Product shall include flexible connections, 4-5/8" spout, pop-up drain with lift rod and tailpiece, and six-prong or lever handles. Faucet shall be Kohler Model K-108-





PRODUCT DIAGRAM

18