
January 3, 2011 Updated July 2, 2018 800-424-2432





Contents



# N

Ordering C.O.M., C.		High
	Point  Renduct Creen Rey Ontario and Tunelo	2
	Bonduel, Green Bay, Ontario, and Tupelo Shipping Location	(
LaResta® Day Bed	General Information	{
	Built-In	1(
	Freestanding Modern	12 16
Perth®	General Information	18
	Sleeper	20
	Sleeper Replacement Parts Recliner	26 28
	Patient Chair	36
	Patient Chair Replacement Parts	40
	Bariatric	42
	Glider	44
Perth® II	General Information	46
	Recliner Recliner Replacement Parts	48 54
Rose™ Seating	General Information	56
	Sled Base Chair	58
	4-Leg Metal Chair Accessories/Options	60 62
Soltice®	General Information	64
	Sleeper	66
	Sleeper Replacement Parts Recliner	76 78
	Recliner Replacement Parts	84
	Patient Chair	86
	Patient Chair Replacement Parts	88
	Bariatric	90
	Bariatric Replacement Parts	92
	Glider Glider Replacement Parts	94 96
	· ·	
Soltice® 1.5	General Information Recliner	98 100
Soltice® II	General Information Recliner	106
Coltino® 1 F and Co.	Itice® II Recliner Replacement Parts	114
	nite in recilier replacement rans	
Index		116

# Ordering C.O.M., C.O.L., and C.O.V.

# Customer's Own Material

Specifications Form January 2017

All fabrics, including COM, COL, KOM and in grades will be applied at the factory's discretion. If a pattern or stripe is to be applied in a certain direction, the customer MUST specify this in writing on the P.O. and attach a sample of the fabric with it running in the application direction to the P.O. Specifying fabric direction may increase the amount of COM or KOM yardage required. Check with KI Customer Service to see if an increase in yardage is necessary BEFORE specifying, ordering and sending COM and COL to the factory or having KOM quoted.

ALL C.O.M AND C.O.L SHIPMENTS

MUST BE PREPAID TO:

217 Feld Avenue High Point, NC 27263

COM and COL must be identified as follows:

- I. Name and address
- 2. Your purchase order number
- 3. Our style number to which fabric is to be applied
- 4. Supplier name and fabric name, number, and color

COLLECT SHIPMENTS WILL BE REFUSED.

SHIPMENT SCHEDULE WILL BE GIVEN WHEN ALL FABRIC IS RECEIVED FOR ENTIRE ORDER

YARDAGE REQUIREMENTS LISTED IN PRICE LIST ARE BASED ON PLAIN GOODS 54" WIDE. Fabrics less than 54" wide, or those requiring matching (stripes, plaids, prints, large patterns) will require additional yardage based on the fabric used and the item ordered. CONSULT MATRIX BELOW FOR ADDITIONAL YARDAGE NEEDED.

C.O.M. INCREASE MATRIX (The yardage matrix is also applicable to any reservations of KI Ingrade, Pallas, or KOM upholsteries).

This table is a general guide.

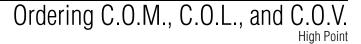
FABRIC WIDTH	PLAIN FABRIC	UNDER 7" REPEAT	8"-13" REPEAT	14"-21" REPEAT	22"-27" REPEAT	28"-33" REPEAT	34"-40" REPEAT	41"-48" REPEAT
54"	0	20%	25%	30%	45%	55%	70%	80%
51"-53"	15%	25%	30%	35%	50%	60%	80%	90%
48"-50"	20%	30%	35%	40%	55%	65%	85%	95%
45"-47"	30%	45%	50%	55%	60%	80%	90%	100%
36"-44"	50%	65%	70%	75%	80%	100%	110%	120%

FABRIC WITH DOUBLE REPEAT: IF USING A FABRIC WITH A DOUBLE REPEAT, PLEASE FOLLOW THIS FORMULA: TAKE THE TOTAL AMOUNT OF THE LARGER AND HALF OF THE SMALLER REPEAT; ADD TOGETHER TO FIND THE CORRECT OVERALL REPEAT. EXAMPLE: 10" VERTICAL WITH 14" HORIZONTAL WOULD BE 14+5=19.

IF FABRIC COMES IN ON MULTIPLE ROLLS. ONE ADDITIONAL YARD PER ROLL NEEDS TO BE ADDED TO THE YARDAGE REQUIREMENT.

SPECIAL NOTE: WE CAN ASSUME NO RESPONSIBILITY FOR THE DURABILITY OR TAILORING QUALITY OF CUSTOMER  $FURNISHED\ COVERINGS\ (C.O.M.)\ OR\ KOM.\ KOM:\ is\ fabric\ that\ KI\ will\ purchase\ for\ you\ at\ jobber's\ price\ (net)\ plus\ a\ nominal\ charge$ for handling, shipping, and managing.







# Customer's Own Material ■

Specifications Form January 2017

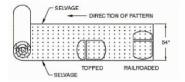
## ADDITIONAL NOTES:

- Orders cannot go into production without the information listed at right.
- Attach memo sample to this approval sheet.
- If your order has been placed, list PO#
- The cost of the COM sample will be paid by the client.
- Even after preliminary approval, KI reserves the right to reject COM/COL if necessary when the quality is not satisfactory for the product to be upholstered. KI assumes no responsibility for its overall appearance, flammability, durability, color fastness or any other quality after upholstered on a KI product.

#### ALL COM MUST BE APPROVED.

Photocopy this form and submit with COM fabric for approval:

(This fabric approval is for the purpose of advising how to apply your COM fabric, verify yardage required, and suitability.)



YOUR COMPANY NAME		
PHONE	FAX	
Material Supplier		
Material Name	Number	
Material Color		
Vertical Repeat		
Fiber Content		
Direction Stripe/Pattern to be applied		
COM TO BE USED ON THE FOLLOWING:		
QTY PRODUCT NAME/NUMBER		



# Ordering C.O.M., C.O.L., and C.O.V.

Bonduel, Green Bay, Ontario, and Tupelo

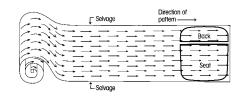
How to Specify C.O.M. Upholstery Textile designs often have intricate patterns. Not all individuals will interpret fabric

direction in the same manner.

As a standard procedure, KI cuts fabrics off the roll in a horizontal fashion as shown in Diagram A at the right. By cutting in this fashion, most waste is eliminated. Our requirements for yardage in this book are based on this type of cutting. When directional or patterned fabrics are used, they often require more yardage than solid colors.

By providing KI with a completely filled-out copy of the form on this page, we will be able to expedite your order. We find it particularly helpful with directional or patterned upholstery material. It is critical that copies of this form accompany test quantities as well as production quantities of C.O.M.

C.O.M. must be supplied in continuous vardage.



#### C.O.M., C.O.L. and C.O.V. Testing

KI will require for testing actual yardage to upholster one chair. The testing requirements depend on which chair you have selected on your order.

Test samples will be applied to the order and will be held for 6 months if needed. After 6 months, the sample can no longer be applied to your order. For all products to be tested, send test samples for approval to:

> KI Attn: C.O.M. Specialist 1687 Westminster Drive, Gate 3 Green Bay WI 54302

To expedite the procedure, attach a copy of the "C.O.M. Information Form" on this page.

All C.O.M., C.O.L. and C.O.V. must be labeled with the purchase order number.

#### C.O.M., C.O.L. and C.O.V. Production

Customer's fabrics and leathers must be approved prior to acceptance for production. Upon test approval, a 1' square sample swatch of upholstery material must accompany the order. KI assumes no responsibility for wear, defects or performance of customer's own fabrics, vinyl or leather. C.O.M., C.O.L. and C.O.V. orders are available on a deferred delivery basis.

Orders for production of C.O.M., C.O.L. and C.O.V. upholstered products are not scheduled for processing until upholstery material is received. Upon receipt, KI will provide an acknowledgement and an estimated shipping date.

KI recommends that leather be ordered in yardage. Leather must be usable. The outer edges cannot be calculated as square feet or yardage.

The C.O.M., C.O.L. and C.O.V. yardage requirements accompanying products in the pricing section are for 10 chairs/seats or less, 54" wide nondirectional material. On larger orders, less material is required.

For exact production yardage requirements, call 1-800-424-2432, ext. 2707.

C.O.M., C.O.L. and C.O.V. Order Processing
For products shipped from Green Bay, WI facility,
ship upholstery material to:

KI Attn: C.O.M. Storage 1687 Westminster Drive, Gate 3 Green Bay, WI 54302

For products shipped from Tupelo, MS facility ship material to:

KI Tupelo Attn: C.O.M. Storage 2112 South Green Street Tupelo, MS 38801 For products shipped from Bonduel, WI facility, ship material to:

KI Attn: C.O.M. Storage 204 West South Street Bonduel, WI 54107

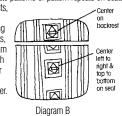
For products shipped from Ontario, CA facility, ship material to:

Avail/Impress/Kismet/Medical & Laboratory Stools/Pilot Attn: C.O.M. Storage 1110 S. Mildred Ave. Ontario, CA 91761

#### **Intricate Patterns**

In the event of specific requirements for positioning of intricate patterns or pattern repeats on seats and backrests, provide a sketch noting

provide a sketch noting requirements, as in Diagram B, along with materials for testing, and with the order.



#### **Treated Materials**

If C.O.M. requires processing such as Scotchgard® or acrylic backing, it often shrinks. To prevent delays in delivery or back ordering due to shrinkage, please have your processor remeasure after processing and assure adequate yardage shipment.

#### Split Orders

If a portion of the shipment which does not require C.O.M., C.O.L. or C.O.M. applications is to be processed and shipped early, KI will enter the order immediately at your request. These split shipments are subject to minimum order changes.

Contact the C.O.M. Specialist at 1-800-424-2432, ext. 2707, with questions or to verify a split order.

#### **Excess Upholstery Material**

KI will dispose of excess upholstery material at the time of shipment unless expressly requested to return it with the product shipment.

# **Cancelled or Changed Orders**

Kl assumes no responsibility for extra C.O.M., C.O.L. or C.O.V. material due to a change of upholstery or cancellation of an order. It is the customers responsibility to arrange for return of this material.

#### C.O.M., C.O.L and C.O.V. Information Form Please see information below and check the appropriate box. A copy of this form should accompany test requests and production orders. Please fill it out ☐ Submitted for testing. Test approved. Submitted for production. completely, and, if your order has been Purchase Order Number KI Acknowledgement Number acknowledged, provide the acknowledgement number. Purchasing Agent (Dealer or buying organization) In all instances, send this form to the C.O.M. Specialist. Attention B<sup>Selvage</sup> Side and Side Selvage Top and Bottom Address City State Zip Project Name Type of seating and number of units of each type

Ordering C.O.M., C.O.L., and C.O.V. Bonduel, Green Bay, Ontario, and Tupelo



# Ordering C.O.M., C.O.L., and C.O.V.

Shipping Location

# C.O.M. SHIPPING LOCATION



Architectural Walls	Wireworks	MN	Impress Ultra Task Chairs	OM
Genius WallsMN	Unite	MN	Jessa Lounge Seating	HN
			Jubi Guest Chair	GB
Casegoods	Residence Hall Furniture		Kismet Task/Guest Chairs & Stools	OM
Dante BenchesAG	RoomScape Furniture	MN	Kurv Benches	HN
Aristotle TackboardsMN			LaResta Day Beds	HN
	Screens		Lyra Lounge Seating	HN
Classroom Furniture	All Terrain	KP	Maestro Stack Chairs	GB
360° Classroom Furniture BW	Connection Zone	BW	Matrix Stack Chairs	GB
Dorsal 1090 ChairsGB	True/Volition	KP	Medical & Laboratory Stools	OM
Intellect Wave ChairsGB	Genesis	KP	Mesa Lounge Seating	HN
Learn2GB			MyWay Seating	HN
	Seating		Neena Benches	HN
Desking	100 Series Folding Chairs	BW	Oath Task Chairs and Stools	TM
700 Series DeskingKP	300 Series Folding Chairs		Opt4	GB
Balance OverheadsMN	600 Series Stools	BW	Perry Stack Chairs	GB
Genesis DeskingMN	700 Series Folding Chairs	BW	Perth Multiple & Healthcare Seating	HN
True DeskingKP	1000 Series	GB	Perth II Healthcare Seating	HN
Universal OverheadsMN	I 100 Series Folding Chairs	BW	Pilot Task Chairs	OM
WorkZone DeskingMN	Aerdyn Guest Seating	HN	Piretti Stack Chairs	GB
	Affina Collection	HN	Promenade Seating System	BW
Files & Storage	Arissa Lounge	HN	Rapture Stack Chairs & Stools	GB
700 Series Pedestal CushionGB	Altus Task Chairs	TM	Ruckus	GB
Connection Zone Pads BW	Apply Stack Chairs	GB	Rose Healthcare	BW
U-Series Pedestal CushionGB	Auditorium Folding Chairs	BW	Sela Lounge Seating	HN
	Avail Task Chairs	OM	Sift Task Chairs	TM
Fixed Seating	Bantam Guest Seating	HN	Silhouette Stack Chairs & Stools	BW
Concerto Auditorium Seating BW	Cinturon Lounge Seating	HN	Soltice Metal Collection	HN
Single Pedestal SeatingGB	Cody Lounge Seating	HN	Soltice Multiple, Healthcare & Gues	t HN
Jury Base SeatingGB	Connection Zone Privacy Booths	HN	Soltice II Healthcare Seating	HN
Lancaster Auditorium Seating BW	Doni Collection	GB	Strive Multiple, Stack & Task	GB
Sequence SeatingGB	Dorsal Stack & Tandem Seating	GB	Sway	BW
University SeatingGB	Engage Task Chairs & Stools	GB	Tea Cup Lounge Seating	HN
, ,	FourC Seating	TM	Torsion-on-the-Go! Nesting Chairs	GB
Panel Systems	Front Row Seats (Silk Screening)	BW	Torsion Air Stack and Task Seating	GB
All TerrainKP	GateOne Public Seating	BW	Torsion Stack and Task Seating	GB
Balance OverheadsMN	Grazie Seating	GB	Versa Stack Chairs & Stools	GB
System 3000MN	Hub Modular Lounge Seating	HN		
Universal OverheadsMN	Impress Task Chairs	OM		

KI Manufacturing Sites - Customer's Own Material Shipment Manufacturing Site Addresses

<u>AG</u> Contact KI at I-800-424-2432

GB KI Green Bay Attn: COM Storage 1687 Westminster Drive - Gate 3

Green Bay, WI 54302

High Point, NC 27263

KP KI Pembroke Attn: COM Storage 1000 Olympic Dr. Pembroke, Ontario K8A6X7 MN KI Manitowoc Attn: COM Storage I 400 S. 4 I st St. Manitowoc, WI 54220

BW KI Bonduel Attn: COM Storage 204 West South St. Bonduel, WI 54107 HN KI-HN Attn: COM Storage 217 Feld Avenue

OM KI Attn: COM Storage 1110 S. Mildred Ave. Ontario, CA 91761 TM KI Tupelo 2112 South Green St. Tupelo, MS 38804

Ordering C.O.M., C.O.L., and C.O.V. Shipping Location



General Information









Standard Built-In

Freestanding -Affina™ Arm

Freestanding - Perth® Arm

Freestanding -Soltice® Arm

Features				
One-piece design	•	•	•	•
One-step fold-down mechanism	•	•	•	•
Optional casters to provide mobility			•	•
Storage	•	•	•	•
General Dimensions				
Seat height	18-1/4"	18-1/4"	18-1/4"	18-1/4"
Back height	34"	34"	34"	34"
Arm height		26-1/2"	25-1/4"	27-1/2"
Individual arm width		4"	2-1/4"	2-1/2"
Sleep surface height	26"	26"	26"	26"
Overall Dimensions				
Standard built-in width	79-3/8"			
Freestanding width		84-1/4"	80-5/8"	81-1/8"
Arm depth		34"	31"	31"
Sleep surface	34" x 75"	34" x 75"	34" x 75"	34" x 75"

## **SPECIFICATIONS**

# **Complimentary Furniture**

The following lounge collections offer complimentary furniture that creates continuity and a cohesive look throughout a facility. These complimentary pieces can be found in other sections of the KI price list.

LARESTA® FSD model with PERTH® ARM - Perth® Healthcare, and Multiple Seating

LARESTA® FSD model with SOLTICE® ARM - Soltice® Healthcare, Multiple Seating, Guest, and Lounge Seating

# UPHOLSTERY INFORMATION

#### C.O.M. Fabric

For C.O.M. fabric sent to KI-High Point on multiple rolls, add an additional yard of fabric per roll to the yardage requirements. Multiple rolls have shorter pieces of fabric on them and do not allow nesting and stacking of the fabric to achieve the best yield as is done with one large roll. This results in yardage shortages and requests for additional fabric from the client, which can hold up the order. For each roll that is sent, one yard needs to be added and needs to be added to one of the rolls, not separately.

#### **Fabric Disclaimer**

Fabric will be applied as swatched by the fabric manufacturer. Fabric that is required to be applied differently than is swatched will need a Special Cost Request written specifying the direction the fabric is to be applied. The posted standard lead time will apply to the Special Cost Request.

## FINISH INFORMATION

#### SPECIAL FINISH MATCHES

KI can match special finish requests at an upcharge of \$68 List per item, up to 12 or a maximum charge of \$818 List per order per color. Special finish requests must be sent to your KI customer service representative.

Upon receipt from KI, the finishing department will prepare a "strike-off" which will be sent to the customer for approval.

The approval form accompanying the strikeoff should be faxed to your KI customer service representative. Upon receipt of the signed approval form, KI will proceed with the order. Disapproved samples may be sent back to KI directly with an explanation of disapproval. A Special Finish Number (SFN) will be assigned to this finish sample for future reference or reorders





# Modern Style

Features		
One-piece design	•	
One-step fold-down mechanism	•	
Optional casters to provide mobility		
Storage	•	
General Dimensions		
Seat height	18-1/4"	
Back height	32"	
Arm height	24-1/2"	
Individual arm width	5-1/2"	
Sleep surface height	26"	
Overall Dimensions		
Arm depth	31"	
Sleep surface	32" x 75"	
Modern width - no storage	87-1/4"	
Modern width - storage one side	97-3/4"	
Modern width - storage both sides	108-1/4"	

# INFORMATION

**WARRANTY**Refer to KI Terms & Conditions document or visit ki.com

Ruilt-Ir

				MODEL	NUMBER						
	MODEL	Features	СОМ	Basic Model	Non-Contrast or Fabric Contrast 1	Fabric Contrast 2	Paint Color	Laminate Color	Edge Color	Pull Option	
	Built-In, Basic (Laminated Sides)	Non-contrast	8.5 yd	BIB/NC							
	• 1 = Back (Fabric Contrast 1) C.O.M. =	Contrast		BIB/FC							
1	4.5 yd • 2 = Seat (Fabric Contrast 2) C.O.M. = 3										
2	yd										
	•										
LRSTA											
	Built-In, Laminated Front Panel and	Non-contrast	8.5 yd	BIP/NC							
	Sides	Contrast		BIP/FC							
1	<ul> <li>1 = Back (Fabric Contrast 1) C.O.M. = 4.5 vd</li> </ul>										
2	<ul> <li>2 = Seat (Fabric Contrast 2) C.O.M. = 3</li> </ul>										
	yd										
LRSTA											
	Built-In, Laminated Drawers and Sides	Non-contrast	8.5 yd	BID/NC							
	• 1 = Back (Fabric Contrast 1) C.O.M. =	Contrast		BID/FC							
	4.5 yd • 2 = Seat (Fabric Contrast 2) C.O.M. = 3										
2	yd										
	•										
LDOTA											
LRSTA											
				A	$oldsymbol{\Theta}$	Θ	0	ⅎ	•	Θ	

# HOW TO ORDER

Indicate the following information on order form:

- 1. Quantity of each item.
- Model number, including options. See
   "How To Build a Model Number".
- 3. Any special service required.

Note:  $\bullet$  The  $\square$  indicates that a choice is required.

- $\bullet$  The absence of the  $\square$  indicates that no choice is required.
- Alpha-numeric characters in place of

   indicate that no other alternatives are available.

# **HOW TO BUILD A MODEL NUMBER**

- A Select basic model.
- ③ Select non-contrast or fabric contrast 1. Refer to the <u>KI Color Addendum</u> or <u>KI</u> <u>Fabrics & Finishes binder</u>.
- Select fabric contrast 2.
  Refer to the KI Color Addendum or KI
  Fabrics & Finishes binder.
- OSelect handle paint color.

  Refer to the KI Color Addendum or KI
  Fabrics & Finishes binder
- Select laminate color.
  Refer to the KI Color Addendum or KI
  Fabrics & Finishes binder.
- Select edge color.
  Refer to the KI Color Addendum or KI
  Fabrics & Finishes binder.

GSelect bowfront drawer pull color.

 PLBL
 - Black

 PLBG
 - Blue grey

 PLBN
 - Brushed nickel

 PLSD
 - Sand

 PLWG
 - Warm grey

 NDP
 - No pull



Approx. Packaged Weight	Gra C.C	ade D.M.	Gr C	ade	Gra D	ade	Εð	ade & O.L.	Gr F	rade	Gı G	ade	Gr H	ade	Gra I	ade	Gr J	ade	Gra K	ade		nde eather	Gra M	ade Leather
220.0#	\$	4225	\$	4550	\$	4635	\$	4739	\$	4809	\$	4947	\$	5087	\$	5258	\$	5601	\$	5944	\$	6290	\$	6979
220.0#		4334		4660		4742		4847		4917		5055		5193		5364		5709		6053		6399		7087
230.0#	\$	4315	\$		\$	4726	\$	4832	\$	4900	\$		\$	5178	\$	5347	\$	5691	\$	6036	\$	6382	\$	7071
230.0#		4423		4750		4836		4939		5009		5146		5284		5453		5799		6144		6489		7178
050.0#	Φ.	4740	Φ.	5000	Φ.	5455	Φ.	5004	Φ.	5000	Φ.	F 407	Φ.	5000	Φ.	F777	Φ.	0110	Φ.	0404	Φ.	0000	Φ.	7400
250.0#	\$	4742	\$	5069	\$	5155	\$	5261	\$		\$		\$	5606	\$	5777	\$	6119	\$	6464	\$	6809	\$	7499
250.0#		4851		5179		5264		5366		5438		5575		5712		5884		6228		6572		6918		7608

#### INFORMATION

Moisture Barrier \$371 TB133 \$617

#### C.O.M. Requirements

C.O.M. yardage requirements listed above are based on plain goods 54" wide. If less than 54" wide or fabrics requiring matching (stripes, plaids, prints, large patterns), additional yardage will be needed. Consult C.O.M. matrix on the Ordering C.O.M. and C.O.L. page for additional yardage needed. For C.O.M. fabric sent to KI-High Point on multiple rolls, add an additional yard of fabric per roll to the yardage requirements.

# C.O.L. Requirements

Figure 18 sq. ft. of leather (C.O.L.) for each yard shown (i.e.,  $4.75 \times 18 = 85.5 \text{ sq. ft.}$ ).

#### **Contrasting Upholstery**

When contrasting fabric is chosen, price at highest in-grade.

#### Minimum Fabric/Leather Quantity

Minimum order for fabric is 1 yard. Minimum order for leather is 1 hide (approximately 50 sq. ft).

# Powder Coat for Handle and Drawer Pull

See color addendum for standard powder coat selections. Additional KI powder coat colors are available at an \$1057 list upcharge per order.

#### California TB133 Fire Safety Code

The above seating products can be manufactured using the appropriate flame-retardant materials and fabric selections for compliance to California Technical Bulletin 133. Add "FR" to end of model number and add upcharge. Please contact KI customer service for fabric compliance. Not available with moisture barrier. Nano-Tex treatments can be used when TB133 is required.

#### Construction

Frame constructed of kiln-dried lumber, laminated hardwood plywood, and 14-gauge steel. Tight seats and backs are wrapped with multiple densities of polyurethane foam.

# Options

Available in leather as a special.

# SPECIAL SERVICES

# Special Carton Marking

With specially marked information

N/C

### Shipping

Ships assembled unless replacement parts which ship knocked down, FOB High Point, NC 27263, freight prepaid. Freight class 125.

Freestanding

			MODEL NU	IMBER								
	Features	СОМ	Basic Model	Non-Contrast or Fabric Contrast 1	Fabric Contrast 2	Paint Color	Casters	Arm Cap	Wood Finish	Laminate Color	Edge Color	Approx. Packaged Weight
	Non-contrast	10.5 yd	FSB/AF/NC									375.0#
	Contrast		FSB/AF/FC									375.0#
	Non-contrast	10.5 yd	FSB/PE/NC									235.0#
	Contrast		FSB/PE/FC									235.0#
	Non-contrast	10.5 yd	FSB/SL/NC									235.0#
Soltice arms shown	Contrast		FSB/SL/FC									235.0#
Soluce arms shown												
LRSTA												
Freestanding, Basic												
4. Park and some (Fabric Contract												
<ul> <li>1 = Back and arms (Fabric Contrast</li> <li>1) C.O.M. = 7.5 vd</li> </ul>												
• 2 = Seat (Fabric Contrast 2) C.O.M. =												
3 yd												
<ul> <li>AF = Affina™ arm</li> <li>PE = Perth® arm</li> </ul>												
• SL = Soltice® arm												
	Non-contrast	10.5 yd	FSP/AF/NC									
	Contrast		FSP/AF/FC									
1	Non-contrast	10.5 yd	FSP/PE/NC									245.0#
2	Contrast		FSP/PE/FC									
	Non-contrast	10.5 yd	FSP/SL/NC									245.0#
	Contrast		FSP/SL/FC									245.0#
Perth arms shown												
LRSTA												
Freestanding, Laminated Front Panel												
• 1 = Back and arms (Fabric Contrast												
1) C.O.M. = 7.5 yd												
• 2 = Seat (Fabric Contrast 2) C.O.M. = 3 vd												
• AF = Affina™ arm												
PE = Perth® arm												
<ul> <li>SL = Soltice<sup>®</sup> arm</li> </ul>												
			A	<b>3</b>	Θ	0	•	•	Ѳ	0	0	

# HOW TO ORDER

Indicate the following information on order form:

- 1. Quantity of each item.
- 2. Model number, including options. See "How To Build a Model Number".
- 3. Any special service required.

Note:  $\bullet$  The  $\square$  indicates that a choice is required.

- $\bullet$  The absence of the  $\square$  indicates that no choice is required.
- Alpha-numeric characters in place of

   indicate that no other alternatives are available.

# **HOW TO BUILD A MODEL NUMBER**

- A Select basic model.
- ③ Select non-contrast or fabric contrast 1.

  Refer to the <u>KI Color Addendum</u> or <u>KI Fabrics & Finishes binder</u>.
- Select fabric contrast 2.

  Refer to the KI Color Addendum or KI
  Fabrics & Finishes binder.
- Oselect frame color.

  Refer to the KI Color Addendum or KI Fabrics & Finishes binder
- Select caster option.

NCST - No casters
FRCST - Casters-front locking/rear
swivel; add \$138

Select armcap option.

upcharge.

NAC - No armcap
PAC - Black poly (pair); add \$149
WAC - Wood armcaps (pair); add
\$160
SAC - Solid surface armcaps; add

\$693 Perth Arms: Standard wood armcap. No

Affina Arms: Standard no armcap. Choice of solid surface or wood with upcharge. Solid surface armcap color is always Corian™ glacier white.

Soltice Arms: Standard wood armcap. Choice of poly with upcharge.

Select wood finish color.
 Pick only if product has wood armcaps or "no casters" is selected.
 Refer to the <u>KI Color Addendum</u> or <u>KI Fabrics & Finishes binder</u>.
 For Kensington Maple add upcharge.

- Select laminate color.
  Refer to the <u>KI Color Addendum</u> or <u>KI Fabrics & Finishes binder</u>.
- Select edge color.
  Refer to the <u>KI Color Addendum</u> or <u>KI</u>
  Fabrics & Finishes binder.



Grade C.O.M.	Grade C	Grade D	Grade E & C.O.L.	Grade F	Grade G	Grade H	Grade I	Grade J	Grade K	Grade L Leather	Grade M Leather
\$ 4298	\$ 4699	\$ 4803	\$ 4936	\$ 5021	\$ 5189	\$ 5359	\$ 5571	\$ 5998	\$ 6424	\$ 6852	\$ 7700
4405	4806	4910	5043	5127	5296	5466	5678	6104	6531	6958	7807
4395	4795	4900	5032	5117	5286	5455	5667	6093	6519	6948	7796
4501	4902	5009	5139	5223	5393	5564	5777	6202	6628	7051	7903
4477	4880	4985	5116	5200	5370	5540	5751	6180	6604	7030	7880
4586	4987	5093	5222	5309	5479	5650	5859	6286	6712	7136	7989

\$ 4472	\$ 4875	\$ 4978	\$ 5111	\$ 5196	\$ 5363	\$ 5535	\$ 5747	\$ 6174	\$ 6599	\$ 7026	\$ 7876
4579	4981	5085	5217	5302	5470	5642	5854	6280	6706	7132	7983
4568	4971	5075	5207	5292	5460	5630	5843	6269	6694	7121	7972
4676	5078	5184	5314	5398	5568	5740	5951	6376	6802	7226	8079
4736	5140	5244	5374	5459	5629	5800	6012	6437	6863	7290	8141
4845	5247	5354	5482	5567	5738	5909	6119	6545	6971	7396	8249

# **KENSINGTON MAPLE UPCHARGE**

Kensington Maple requires extended

leadtimes.	
Model	
FSB/AF	\$62
FSB/PE	\$62
FSB/SL	\$62
FSD/AF	\$62
FSD/PE	\$62
FSD/SL	\$62
FSP/AF	\$62
FSP/PE	\$62
FSP/SL	\$62

#### INFORMATION

Moisture Barrier \$371 TB133 \$617

# C.O.M. Requirements

C.O.M. yardage requirements listed above are based on plain goods 54" wide. If less than 54" wide or fabrics requiring matching (stripes, plaids, prints, large patterns),

additional yardage will be needed. Consult C.O.M. matrix on the Ordering C.O.M. and C.O.L. page for additional yardage needed. For C.O.M. fabric sent to KI-High Point on multiple rolls, add an additional yard of fabric per roll to the yardage requirements.

## C.O.L. Requirements

Figure 18 sq. ft. of leather (C.O.L.) for each yard shown (i.e.,  $4.75 \times 18 = 85.5 \text{ sq. ft.}$ ).

#### **Contrasting Upholstery**

When contrasting fabric is chosen, price at highest in-grade.

#### Minimum Fabric/Leather Quantity

Minimum order for fabric is 1 yard. Minimum order for leather is 1 hide (approximately 50 sq. ft).

#### **Powder Coat for Handle and Drawer** Pull

See color addendum for standard powder coat selections. Additional KI powder coat

colors are available at an \$1057 list upcharge per order.

### California TB133 Fire Safety Code

The above seating products can be manufactured using the appropriate flame-retardant materials and fabric selections for compliance to California Technical Bulletin 133. Add "FR" to end of model number and add upcharge. Please contact KI customer service for fabric compliance. Not available with moisture barrier. Nano-Tex treatments can be used when TB133 is required.

#### Construction

Frame constructed of kiln-dried lumber, laminated hardwood plywood, and 14-gauge steel. Tight seats and backs are wrapped with multiple densities of polyurethane foam.

# Options

Available in leather as a special.

# **SPECIAL SERVICES**

# **Special Carton Marking**

With specially marked information

N/C

#### Shipping

Ships assembled unless replacement parts which ship knocked down, FOB High Point, NC 27263, freight prepaid. Freight class 125.

Freestanding

			MODEL NU	MBER									
	Features	СОМ	Basic Model	Non-Contrast or Fabric Contrast 1	Fabric Contrast 2	Paint Color	Casters	Arm Cap	Wood Finish	Laminate Color	Edge Color	Pull Option	
	Non-contrast	10.5 yd	FSD/AF/NC										
	Contrast		FSD/AF/FC										
1	Non-contrast	10.5 yd	FSD/PE/NC										
2	Contrast		FSD/PE/FC										
	Non-contrast	10.5 yd	FSD/SL/NC										
Affina arms shown	Contrast		FSD/SL/FC										
W.													
RSTA													
reestanding, Laminated Drawers													
1 = Back and arms (Fabric Contrast													
1) C.O.M. = 7.5 yd													
2 = Seat (Fabric Contrast 2) C.O.M. = 3 yd													
AF = Affina™ arm													
PE = Perth® arm													
SL = Soltice® arm													
			_	•	•	_	A	•	•	Φ.		_	
			Δ	<b>B</b>	Θ	0	<b>(3</b>	<b>(3</b>	Ө	0	O	0	

#### **HOW TO ORDER**

Indicate the following information on order form:

- 1. Quantity of each item.
- 2. Model number, including options. See "How To Build a Model Number".
- 3. Any special service required.

Note:  $\bullet$  The  $\square$  indicates that a choice is required.

- $\bullet$  The absence of the  $\square$  indicates that no choice is required.
- Alpha-numeric characters in place of

   indicate that no other alternatives are available.

# HOW TO BUILD A MODEL NUMBER

- A Select basic model.
- ②Select non-contrast or fabric contrast 1.
  Refer to the KI Color Addendum or KI
  Fabrics & Finishes binder.
- Select fabric contrast 2.
  Refer to the KI Color Addendum or KI
  Fabrics & Finishes binder.
- ② Select frame color.
  Refer to the KI Color Addendum or KI Fabrics & Finishes binder
- Select caster option.

NCST - No casters
FRCST - Casters-front locking/rear
swivel; add \$138

Select armcap option.

NAC - No armcap
PAC - Black poly (pair); add \$149
WAC - Wood armcaps (pair); add
\$160
SAC - Solid surface armcaps; add

\$693 Perth Arms: Standard wood armcap. No upcharge.

Affina Arms: Standard no armcap. Choice of solid surface or wood with upcharge. Solid surface armcap color is always Corian™ glacier white.

Soltice Arms: Standard wood armcap. Choice of poly with upcharge.

Select wood finish color.
Pick only if product has wood armcaps or
"no casters" is selected.
Refer to the <u>KI Color Addendum</u> or <u>KI</u>
<u>Fabrics & Finishes binder</u>.

For Kensington Maple add upcharge.

- Select laminate color.
  Refer to the <u>KI Color Addendum</u> or <u>KI Fabrics & Finishes binder</u>.
- Oselect edge color.
  Refer to the <u>KI Color Addendum</u> or <u>KI</u>
  Fabrics & Finishes binder.
- Select bowfront drawer pull color.

 PLBL
 - Black

 PLBG
 - Blue grey

 PLBN
 - Brushed nickel

 PLSD
 - Sand

 PLWG
 - Warm grey

 NDP
 - No pull



Approx. Packaged Weight	Grade C.O.M.	Grade C	Grade D	Grade E & C.O.L.	Grade F	Grade G	Grade H	Grade I	Grade J	Grade K	Grade L Leather	Grade M Leather
375.0#	\$ 4927	\$ 5330	\$ 5436	\$ 5564	\$ 5649	\$ 5820	\$ 5991	\$ 6203	\$ 6628	\$ 7051	\$ 7477	\$ 8330
375.0#	5033	5437	5542	5671	5756	5926	6097	6309	6735	7158	7583	8436
260.0#	5022	5427	5532	5659	5745	5915	6086	6298	6723	7148	7573	8426
260.0#	5130	5534	5638	5767	5854	6025	6193	6405	6831	7255	7681	8533
260.0#	5127	5531	5634	5764	5851	6020	6190	6401	6827	7252	7677	8529
260.0#	5234	5636	5742	5873	5960	6127	6298	6508	6935	7360	7787	8638

# KENSINGTON MAPLE UPCHARGE

Kensington Maple requires extended

leadtimes.		
Model		
FSB/AF	\$62	
FSB/PE	\$62	
FSB/SL	\$62	
FSD/AF	\$62	
FSD/PE	\$62	
FSD/SL	\$62	
FSP/AF	\$62	
FSP/PE	\$62	
FSP/SL	\$62	

# INFORMATION

Moisture Barrier \$371 TB133 \$617

#### C.O.M. Requirements

C.O.M. yardage requirements listed above are based on plain goods 54" wide. If less than 54" wide or fabrics requiring matching

(stripes, plaids, prints, large patterns), additional yardage will be needed. Consult C.O.M. matrix on the Ordering C.O.M. and C.O.L. page for additional yardage needed. For C.O.M. fabric sent to KI-High Point on multiple rolls, add an additional yard of fabric per roll to the yardage requirements.

#### C.O.L. Requirements

Figure 18 sq. ft. of leather (C.O.L.) for each yard shown (i.e.,  $4.75 \times 18 = 85.5 \text{ sq. ft.}$ ).

# **Contrasting Upholstery**

When contrasting fabric is chosen, price at highest in-grade.

#### Minimum Fabric/Leather Quantity

Minimum order for fabric is 1 yard. Minimum order for leather is 1 hide (approximately 50 sq. ft).

# Powder Coat for Handle and Drawer

See color addendum for standard powder

coat selections. Additional KI powder coat colors are available at an \$1057 list upcharge per order.

#### California TB133 Fire Safety Code

The above seating products can be manufactured using the appropriate flame-retardant materials and fabric selections for compliance to California Technical Bulletin 133. Add "FR" to end of model number and add upcharge. Please contact KI customer service for fabric compliance. Not available with moisture barrier. Nano-Tex treatments can be used when TB133 is required.

# Construction

Frame constructed of kiln-dried lumber, laminated hardwood plywood, and 14-gauge steel. Tight seats and backs are wrapped with multiple densities of polyurethane foam.

#### **Options**

Available in leather as a special.

# **SPECIAL SERVICES**

# **Special Carton Marking**

With specially marked information

#### nation N/C

# Shipping

Ships assembled unless replacement parts which ship knocked down, FOB High Point, NC 27263, freight prepaid. Freight class 125.

Modern

				MODEL NUI	MBER				
	MODEL	Features	СОМ	Basic Model	Non-Contrast or Fabric Contrast 1	Fabric Contrast 2	Paint Color	Laminate Color	Edge Color
	Modern, No Storage	Non-contrast	10.5 yd	FNS/NC					
1 2	<ul> <li>1 = Back, arms, and lower front panel (Fabric Contrast 1) C.O.M. = 7.25 yd</li> <li>2 = Seat (Fabric Contrast 2) C.O.M. = 3 yd</li> </ul>	Contrast		FNS/FC					
LRSTA									
LIGH	Modern, Storage Left Side	Non-contrast	11 yd	FS1/LFS/NC					
	<ul> <li>1 = Back, arms, and lower front panel</li> </ul>	Contrast	, .	FS1/LFS/FC					
2	(Fabric Contrast 1) C.O.M. = 7.5 yd • 2 = Seat (Fabric Contrast 2) C.O.M. = 3 yd								
LRSTA									
	Modern, Storage Right Side	Non-contrast	11 yd	FS1/RFS/NC					
1 1 1	<ul> <li>1 = Back, arms, and lower front panel (Fabric Contrast 1) C.O.M. = 7.5 yd</li> <li>2 = Seat (Fabric Contrast 2) C.O.M. = 3 yd</li> </ul>	Contrast		FS1/RFS/FC					
LRSTA									
	Modern, Storage Both Sides	Non-contrast	11.25 yd	FSS/NC					
	<ul> <li>1 = Back, arms, and lower front panel (Fabric Contrast 1) C.O.M. = 8.25 yd</li> <li>2 = Seat (Fabric Contrast 2) C.O.M. = 3 yd</li> </ul>	Contrast		FSS/FC					
LRSTA				<b>A</b>	<b>3</b>	•	•	<b>(3</b>	<b>.</b>
				•	•	•		•	•

# HOW TO ORDER

Indicate the following information on order form:

- 1. Quantity of each item.
- Model number, including options. See
   "How To Build a Model Number".
- 3. Any special service required.

Note:  $\bullet$  The  $\square$  indicates that a choice is required.

- $\bullet$  The absence of the  $\square$  indicates that no choice is required.
- Alpha-numeric characters in place of

   indicate that no other alternatives are available.

# **HOW TO BUILD A MODEL NUMBER**

- A Select basic model.
- ③ Select non-contrast or fabric contrast 1.

  Refer to the <u>KI Color Addendum</u> or <u>KI</u>

  <u>Fabrics & Finishes binder</u>.
- Select fabric contrast 2.

  Refer to the KI Color Addendum or KI
  Fabrics & Finishes binder.
- OSelect frame color.

  Refer to the KI Color Addendum or KI
  Fabrics & Finishes binder
- Select laminate color.
  Refer to the <u>KI Color Addendum</u> or <u>KI</u>
  <u>Fabrics & Finishes binder</u>.
- Select edge color.
  Refer to the KI Color Addendum or KI
  Fabrics & Finishes binder.



Approx. Packaged Weight		ade O.M.	Gı C	rade	Gr D	ade	E	ade & O.L.	Gı F	rade	Gr G	ade	Gr H	ade	Gr I	ade	Gr J	ade	Gı K	ade		ade Leather		ade Leather
255.0#	\$	4295	\$	4697	\$	4802	\$	4934	\$	5019	\$	5188	\$	5360	\$	5569	\$	5997	\$	6422	\$	6849	\$	7700
255.0#		4403		4806		4910		5041		5127		5296		5467		5678		6104		6529		6956		7806
000 0#	Φ.	4000	Φ.	F040	•	F1F0	•	F007	\$	F070	Ф.	FFFC	Φ.	F70.4		5050	Φ.	C401	Φ.	C0.40	Φ.	7295	Φ.	8185
290.0# 290.0#	\$	4620 4727	\$	5043 5150	\$	5153 5262	\$	5287 5394	\$	5378 5484	\$	5556 5662	\$	5734 5842	\$	5958 6064	\$	6401 6508	\$	6849 6956	\$	7295	\$	8293
290.0#		4/2/		3130		3202		JJ94		3404		3002		3042		0004		0000		0930		7400		0293
290.0#	\$	4620	\$	5043	\$	5153	\$	5287	\$	5378	\$	5556	\$	5734	\$	5958	\$	6401	\$	6849	\$	7295	\$	8185
290.0#		4727		5150		5262		5394		5484		5662		5842		6064		6508		6956		7400		8293
325.0#	\$	4645	\$		\$	5180	\$	5314	\$	5402	\$	5582	\$		\$	5980	\$		\$		\$	7321	\$	8212
325.0#		4755		5178		5286		5422		5510		5690		5867		6089		6536		6980		7428		8319

#### INFORMATION

Moisture Barrier \$371 TB133 \$617

#### C.O.M. Requirements

C.O.M. yardage requirements listed above are based on plain goods 54" wide. If less than 54" wide or fabrics requiring matching (stripes, plaids, prints, large patterns), additional yardage will be needed. Consult C.O.M. matrix on the Ordering C.O.M. and C.O.L. page for additional yardage needed. For C.O.M. fabric sent to KI-High Point on multiple rolls, add an additional yard of fabric per roll to the yardage requirements.

# C.O.L. Requirements

Figure 18 sq. ft. of leather (C.O.L.) for each yard shown (i.e.,  $4.75 \times 18 = 85.5$  sq. ft.).

# **Contrasting Upholstery**

When contrasting fabric is chosen, price at highest in-grade.

#### Minimum Fabric/Leather Quantity

Minimum order for fabric is 1 yard. Minimum order for leather is 1 hide (approximately 50 sq. ft).

# Powder Coat for Handle and Drawer Pull

See color addendum for standard powder coat selections. Additional KI powder coat colors are available at an \$1057 list upcharge per order.

#### California TB133 Fire Safety Code

The above seating products can be manufactured using the appropriate flame-retardant materials and fabric selections for compliance to California Technical Bulletin 133. Add "FR" to end of model number and add upcharge. Please contact KI customer service for fabric compliance. Not available with moisture barrier. Nano-Tex treatments can be used when TB133 is required.

#### Construction

Frame constructed of kiln-dried lumber, laminated hardwood plywood, and 14-gauge steel. Tight seats and backs are wrapped with multiple densities of polyurethane foam.

# **Options**

Available in leather as a special.

# SPECIAL SERVICES

Special Carton Marking
With specially marked information

N/C

# Shipping

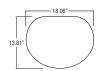
Ships assembled unless replacement parts which ship knocked down, FOB High Point, NC 27263, freight prepaid. Freight class 125.

# Perth® General Information



	Lounge Sleeper	Loveseat Sleeper	Recliner	Recliner Wall Saver	Patient Chiar (Open Arm)
General Dimensions					
Seat width	27-1/2"	56"	24-1/2"	23-1/2"	20-1/2"
Seat depth	20"	20"	20-3/4"	20-1/2"	19-1/2"
Seat height	17-1/2"	17-1/2"	19"	19"	19-1/2"
Arm Height	26"	26"	25-1/2"	25-1/2"	26"
Sleep surface width	27-1/2"	27-1/2" LFS/RFS - 56" DS			
Sleep surface depth	77"	77" LFS/RFS/DS			
Sleep surface thickness	3-1/2"	3-1/2" LFS/RFS/DS			
Full recline depth			67-1/4"	63"	
Overall Dimensions					
Width	31-1/2"	60-1/2"	28-3/4"	28"	23-1/2"
Depth	37-1/2"	37-1/2"	36"	34"	27-1/4"
Height	33-1/2"	33-1/2"	44"	41"	42-1/2"
Depth in sleep position	82"	82"			

# **Tablet Arm Option**



Side-Mounted Articulating Tablet

## **SPECIFICATIONS**

## **Complimentary Furniture**

The following lounge collections offer complimentary furniture that creates continuity and a cohesive look throughout a facility. These complimentary pieces can be found in other sections of the KI price list.

PERTH® HEALTHCARE SEATING - Perth® Multiple Seating, LaResta® Day Bed (FSD/PE)

## **UPHOLSTERY INFORMATION**

#### C.O.M. Fabric

For C.O.M. fabric sent to KI-High Point on multiple rolls, add an additional yard of fabric per roll to the yardage requirements. Multiple rolls have shorter pieces of fabric on them and do not allow nesting and stacking of the fabric to achieve the best yield as is done with one large roll. This results in yardage shortages and requests for additional fabric from the client, which can hold up the order. For each roll that is sent, one yard needs to be added and needs to be added to one of the rolls, not separately.

#### **Fabric Disclaimer**

Fabric will be applied as swatched by the fabric manufacturer. Fabric that is required to be applied differently than is swatched will need a Special Cost Request written specifying the direction the fabric is to be applied. The posted standard lead time will apply to the Special Cost Request.

## FINISH INFORMATION

#### **SPECIAL FINISH MATCHES**

KI can match special finish requests at an upcharge of \$70 List per item, up to 12 or a maximum charge of \$847 List per order per color. Special finish requests must be sent to your KI customer service representative.

Upon receipt from KI, the finishing department will prepare a "strike-off" which will be sent to the customer for approval.

The approval form accompanying the strikeoff should be faxed to your KI customer service representative. Upon receipt of the signed approval form, KI will proceed with the order. Disapproved samples may be sent back to KI directly with an explanation of disapproval. A Special Finish Number (SFN) will be assigned to this finish sample for future reference or reorders















	Patient Chair (Closed Arm)	Motion Patient Chair (Open Arm)	Patient Chair Ottoman	Bariatric Chair (Open Arm)	Glider (Closed Arm)
General Dimensions					
Seat width	20-1/2"	20-3/4"		29-3/4"	21-1/4"
Seat depth	19-1/2"	18-1/2"		19-3/4"	20"
Seat height	19-1/2"	18-3/4"		19-3/4"	19"
Arm Height	26"	24"		25-1/2"	24-1/2"
Minimum glide range					11"
Minimum disance from wall					9-1/2"
Overall Dimensions					
Width	23-1/2"	24-3/4"	19-1/4"	32-3/4"	24-1/4"
Depth	27-1/4"	29"	21-1/4"	25-1/2"	26-1/2"
Height	42-1/2"	43-1/2"	13-1/4"	34"	41-1/2"

# INFORMATION

**Warranty** Refer to KI Terms & Conditions document or visit ki.com

			MODEL	. NUMBER								4
	Features	СОМ	Basic Model	Non-Contrast or Fabric Contrast 1	Fabric Contrast 2	Pull Color	Wood Finish	Casters	Arm Cap	Fire Code	Moisture Barrier	Approx. Packaged Weight
	Non-contrast	8.25 yd	PLS/NC									175.0#
	Contrast		PLS/FC									175.0#
4					-							
PRLS					4	4						
Lounge Sleeper												
<ul> <li>1 = Seat and back/sleep surface (Fabric Contrast 1) C.O.M. = 3.75 yd</li> <li>2 = Arms and frame (Fabric Contrast 2) C.O.M. = 4.5 yd</li> </ul>												
- Ontional armon unb (Fabria Contract					<b>—</b>	<b>—</b>	<u> </u>	$\vdash$				
Optional armcap uph (Fabric Contrast 1) C.O.M. = 1 yd/pair					<u> </u>							
	Non-contrast	3.75 yd	PLSC									25.0#
PRRP					'	'	L1	1	'	'		
Lounge Sleeper Replacement Seat & Back Cushions					-							
		•	A	<b>3</b>	Θ	0	<b>(3</b>	•	Ф	0	0	

# **HOW TO ORDER**

Indicate the following information on order

- 1. Quantity of each item.
- 2. Model number, including options. See "How To Build a Model Number".
- 3. Any special service required.

Note: • The  $\square$  indicates that a choice is required.

- $\bullet$  The absence of the  $\square$  indicates that no choice is required.
- · Alpha-numeric characters in place of  $\square$  indicate that no other alternatives are available.

# **HOW TO BUILD A MODEL NUMBER**

- A Select basic model.
- BSelect non-contrast or fabric contrast 1. Refer to the **KI Color Addendum** or **KI** Fabrics & Finishes binder.
- Select fabric contrast 2. Refer to the KI Color Addendum or KI Fabrics & Finishes binder.
- Select pull handle color. Refer to the KI Color Addendum or KI Fabrics & Finishes binder.
- Select wood finish color. Refer to the KI Color Addendum or KI Fabrics & Finishes binder. For Kensington Maple add upcharge.

Select casters.

NCST - No casters (standard)

FRCST - Locking casters-fixed front/ rear swivel; add \$142

- GSelect armcaps.

  - WAC Wood armcaps (pair)
    UAC Upholstered (pair); add \$142
  - PAC - Polyurethane (pair); add \$197 Armcap upholstery matches seat back fabric selection.
- Select fire code.
  - Compliance to TB 117-2013 - Compliance to TB 133
  - See pricing column for TB133 upcharge.
- Select moisture barrier.
  - No moisture barrier
  - Moisture barrier

See pricing column for moisture barrier upcharge.





Grade C.O.M.	Grade C	Grade D	Grade E & C.O.L.	Grade F	Grade G	Grade H	Grade I	Grade J	Grade K	Grade L Leather	Grade M Leather	TB133 add to list price	Moisture Barrier add to list price
\$ 3012	\$ 3066	\$ 3153	\$ 3258	\$ 3330	\$ 3470	\$ 3610	\$ 3785	\$ 4137	\$ 4489	\$ 4838	\$ 5542	\$ 401	\$ 142
3069	3124	3212	3315	3387	3527	3666	3843	4195	4547	4899	5602	401	142

\$ 731	\$ 77	70 \$	842	\$	924	\$	989	\$ 1101	\$	1211	\$	1440	\$	1720	\$	2010	\$	2290	\$	2865	\$	147	\$	187
--------	-------	-------	-----	----	-----	----	-----	---------	----	------	----	------	----	------	----	------	----	------	----	------	----	-----	----	-----

#### **KENSINGTON MAPLE UPCHARGE**

Kensington Maple requires extended

leadtimes. Model PLS/NC \$33 PLS/FC PLSS/LFS/NC \$33 PLSS/RFS/NC \$33 PLSS/DS/NC \$33 PLSS/LFS/FC \$33 PLSS/RFS/FC \$33 PLSS/DS/FC \$33

#### INFORMATION

#### California TB133 Fire Safety Code

The above seating products can be manufactured using the appropriate flame-retardant materials and fabric selections for compliance to California Technical Bulletin 133. Please contact KI customer service for fabric compliance. Not available with moisture barrier.

#### C.O.M. Requirements

C.O.M. yardage requirements listed above are based on plain goods 54" wide. If less than 54" wide or fabrics requiring matching (stripes, plaids, prints, large patterns), additional yardage will be needed. Consult C.O.M. matrix on the Ordering C.O.M. and C.O.L. page for additional yardage needed. For C.O.M. fabric sent to KI-High Point on multiple rolls, add an additional yard of fabric per roll to the yardage requirements.

# $\textbf{C.O.L.} \ \textbf{Requirements}$

Figure 18 sq. ft. of leather (C.O.L.) for each yard shown (i.e.,  $4.75 \times 18 = 85.5 \text{ sq. ft.}$ ).

#### **Contrasting Upholstery**

When contrasting fabric is chosen, price at highest in-grade.

# Minimum Fabric/Leather Quantity Minimum order for fabric is 1 yard Mini

Minimum order for fabric is 1 yard. Minimum order for leather is 1 hide (approximately 50 sq. ft).

#### **Moisture Barrier**

Moisture barrier is applied underneath the fabric cover as a means of protecting the foam. Not available with TB133.

#### California TB133 Fire Safety Code

The above seating products can be manufactured using the appropriate flame-retardant materials and fabric selections for compliance to California Technical Bulletin 133. Please contact KI customer service for fabric compliance. Not available with moisture barrier.

#### Construction

Seat and back frame constructed of welded structural steel. Arms constructed of kiln-dried hardwood. Arms are not field replaceable. Cushions constructed of multiple densities of polyurethane foam. Storage boxes constructed of laminated plywood, black paint standard.

#### **SPECIAL SERVICES**

# **Special Carton Marking**

With specially marked information

N/C

## Shipping

Ships assembled, FOB High Point, NC 27263, freight prepaid. Freight class 125.

			MODEL NUM	BER							
	Features	СОМ	Basic Model	Non-Contrast or Fabric Contrast 1	Fabric Contrast 2	Pull Color	Wood Finish	Arm Cap	Fire Code	Moisture Barrier	Approx. Packaged Weight
	Non-contrast	13 yd	PLSS/LFS/NC								210.0#
	Contrast		PLSS/LFS/FC								210.0#
DDI 0											
PRLS  Loveseat Sleeper - LFS (Open, Left Side Facing)											
1 = Seat and back/sleep surface (Fabric Contrast 1) C.O.M. = 7.5 yd     2 = Arms and frame (Fabric Contrast 2) C.O.M. = 5.5 yd											
Optional armcap uph (Fabric Contrast 1) C.O.M. = 1 yd/pair											
1	Non-contrast Contrast	13 yd	PLSS/RFS/NC PLSS/RFS/FC	0000							210.0# 210.0#
2 1											
PRLS											
Loveseat Sleeper - RFS (Open, Right Side Facing)											
1 = Seat and back/sleep surface (Fabric Contrast 1) C.O.M. = 7.5 yd     2 = Arms and frame (Fabric Contrast 2) C.O.M. = 5.5 yd											
Optional armcap uph (Fabric Contrast 1) C.O.M. = 1 yd/pair											
			A	0	Θ	0	<b>3</b>	<b>3</b>	Ө	0	_

# **HOW TO ORDER**

Indicate the following information on order

- 1. Quantity of each item.
- 2. Model number, including options. See "How To Build a Model Number".
- 3. Any special service required.

Note: ullet The  $\square$  indicates that a choice is required.

- ullet The absence of the  $\square$  indicates that no choice is required.
- · Alpha-numeric characters in place of  $\square$  indicate that no other alternatives are available.

# **HOW TO BUILD A MODEL NUMBER**

- A Select basic model.
- **B**Select non-contrast or fabric contrast 1. Refer to the **KI Color Addendum** or **KI** Fabrics & Finishes binder.
- Select fabric contrast 2. Refer to the KI Color Addendum or KI Fabrics & Finishes binder.
- Select pull handle color. Refer to the KI Color Addendum or KI Fabrics & Finishes binder.
- Select wood finish color. Refer to the KI Color Addendum or KI Fabrics & Finishes binder. For Kensington Maple add upcharge.

# Select armcaps.

- Wood armcaps (pair)
- Upholstered (pair); add \$142 WAC - Polyurethane (pair); add \$197

Armcap upholstery matches seat back (Fabric Contrast 1) C.O.M. yardage = 1 yd per pair.

GSelect fire code.

NFR - Compliance to TB 117-2013 FR - Compliance to TB 133
See pricing column for TB133 upcharge.

Select moisture barrier.

NMB - No moisture barrier - Moisture barrier

See pricing column for moisture barrier upcharge.



Perth™ Sleeper

Grade C.O.M.	Grade C	Grade D	Grade E & C.O.L.	Grade F	Grade G	Grade H	Grade I	Grade J	Grade K	Grade L Leather	Grade M Leather	TB133 add to list price	Moisture Barrier add to list price
\$ 4757	\$ 4865	\$ 5041	\$ 5254	\$ 5398	\$ 5681	\$ 5967	\$ 6322	\$ 7034	\$ 7743	\$ 8456	\$ 10174	\$ 526	\$ 318
4845	4951	5129	5342	5486	5770	6054	6409	7121	7832	8543	10261	526	318

\$ 4757	\$ 4865	\$ 5041	\$ 5254	\$ 5398	\$ 5681	\$ 5967	\$ 6322	\$ 7034	\$ 7743	\$ 8456	\$ 10174	\$ 526	\$ 318
4845	4951	5129	5342	5486	5770	6054	6409	7121	7832	8543	10261	526	318

#### **KENSINGTON MAPLE UPCHARGE**

Kensington Maple requires extended leadtimes.

Model PLS/NC \$33 PLS/FC \$33 PLSS/LFS/NC \$33 PLSS/RFS/NC \$33 PLSS/DS/NC \$33 PLSS/LFS/FC \$33 PLSS/RFS/FC \$33 PLSS/DS/FC \$33

# INFORMATION

#### C.O.M. Requirements

C.O.M. yardage requirements listed above are based on plain goods 54\* wide. If less than 54\* wide or fabrics requiring matching (stripes, plaids, prints, large patterns), additional yardage will be needed. Consult C.O.M. matrix on the Ordering C.O.M. and

C.O.L. page for additional yardage needed. For C.O.M. fabric sent to KI-High Point on multiple rolls, add an additional yard of fabric per roll to the yardage requirements.

#### C.O.L. Requirements

Figure 18 sq. ft. of leather (C.O.L.) for each yard shown (i.e.,  $4.75 \times 18 = 85.5$  sq. ft.).

# **Contrasting Upholstery**

When contrasting fabric is chosen, price at highest in-grade.

# Minimum Fabric/Leather Quantity

Minimum order for fabric is 1 yard. Minimum order for leather is 1 hide (approximately 50 sq. ft).

#### **Moisture Barrier**

Moisture barrier is applied underneath the fabric cover as a means of protecting the foam. Not available with TB133.

#### California TB133 Fire Safety Code

The above seating products can be manufactured using the appropriate flame-retardant materials and fabric selections for compliance to California Technical Bulletin 133. Please contact KI customer service for fabric compliance. Not available with moisture barrier.

#### Construction

Seat and back frame constructed of welded structural steel. Arms constructed of kilndried hardwood. Arms are not field replaceable. Cushions constructed of multiple densities of polyurethane foam. Storage boxes constructed of laminated plywood, black paint standard.

#### Options

Casters are NOT available on PLSS loveseat sleeper.

#### **SPECIAL SERVICES**

# **Special Carton Marking**

With specially marked information

N/C

## Shipping

Ships assembled, FOB High Point, NC 27263, freight prepaid. Freight class 125.

# Perth™

Sleepe

			MODEL NUM	/IBER							
	Features	СОМ	Basic Model	Non-Contrast or Fabric Contrast 1	Fabric Contrast 2	Pull Color	Wood Finish	Arm Cap	Fire Code	Moisture Barrier	Approx. Packaged Weight
	Non-contrast	13 yd	PLSS/DS/NC								255.0#
	Contrast		PLSS/DS/FC								255.0#
1											
1											
1											
2 1											
<b>Y</b>											
PRLS											
Loveseat Sleeper - DS (Open, Both Sides Facing)											
<ul> <li>1 = Seat and back/sleep surface</li> </ul>											
(Fabric Contrast 1) C.O.M. = 7.5 yd											
• 2 = Arms and frame (Fabric Contrast											
2) C.O.M. = 5.5 yd											
Optional armcap uph (Fabric Contrast											
1) C.O.M. = 1 yd/pair											
			Δ	ß	Θ	0	<b>3</b>	<b>3</b>	Ө	0	
			•	•			•	•	•	•	

# HOW TO ORDER

Indicate the following information on order form:

- 1. Quantity of each item.
- 2. Model number, including options. See "How To Build a Model Number".
- 3. Any special service required.

Note:  $\bullet$  The  $\square$  indicates that a choice is required.

- $\bullet$  The absence of the  $\square$  indicates that no choice is required.
- Alpha-numeric characters in place of

   indicate that no other alternatives are available.

# **HOW TO BUILD A MODEL NUMBER**

- A Select basic model.
- ③Select non-contrast or fabric contrast 1.

  Refer to the KI Color Addendum or KI
  Fabrics & Finishes binder.
- Select fabric contrast 2.

  Refer to the <u>KI Color Addendum</u> or <u>KI</u>

  <u>Fabrics & Finishes binder</u>.
- Select pull handle color.

  Refer to the KI Color Addendum or KI
  Fabrics & Finishes binder.
- Select wood finish color.

  Refer to the <u>KI Color Addendum</u> or <u>KI Fabrics & Finishes binder</u>.

  For Kensington Maple add upcharge.

Select armcaps.

WAC - Wood armcaps (pair)
UAC - Upholstered (pair); add \$142
PAC - Polyurethane (pair); add \$197
Armcap upholstery matches seat back
fabric selection.

**G**Select fire code.

NFR - Compliance to TB 117-2013
FR - Compliance to TB 133
See pricing column for TB133 upcharge.

Select moisture barrier.

NMB - No moisture barrier
MB - Moisture barrier
See pricing column for moisture barrier
upcharge.





Grade C.O.M.	Grade C	Grade D	Grade E & C.O.L.	Grade F	Grade G	Grade H	Grade I	Grade J	Grade K	Grade L Leather	Grade M Leather	TB133 add to list price	Moisture Barrier add to list price
\$ 6181	\$ 6289	\$ 6466	\$ 6677	\$ 6823	\$ 7105	\$ 7390	\$ 7745	\$ 8457	\$ 9167	\$ 9878	\$ 11595	\$ 526	\$ 318
6268	6377	6554	6766	6908	7192	7478	7833	8544	9255	9968	11684	526	318

#### **KENSINGTON MAPLE UPCHARGE**

Kensington Maple requires extended

leadtimes.		
Model		
PLS/NC	\$33	
PLS/FC	\$33	
PLSS/LFS/NC	\$33	
PLSS/RFS/NC	\$33	
PLSS/DS/NC	\$33	
PLSS/LFS/FC	\$33	
PLSS/RFS/FC	\$33	
PLSS/DS/FC	\$33	

#### INFORMATION

#### C.O.M. Requirements

C.O.M. yardage requirements listed above are based on plain goods 54" wide. If less than 54" wide or fabrics requiring matching (stripes, plaids, prints, large patterns), additional yardage will be needed. Consult C.O.M. matrix on the Ordering C.O.M. and C.O.L. page for additional yardage needed. For C.O.M. fabric sent to KI-High Point on

multiple rolls, add an additional yard of fabric per roll to the yardage requirements.

### C.O.L. Requirements

Figure 18 sq. ft. of leather (C.O.L.) for each yard shown (i.e.,  $4.75 \times 18 = 85.5 \text{ sq. ft.}$ ).

# **Contrasting Upholstery**

When contrasting fabric is chosen, price at highest in-grade.

# Minimum Fabric/Leather Quantity

Minimum order for fabric is 1 yard. Minimum order for leather is 1 hide (approximately 50 sq. ft).

#### **Moisture Barrier**

Moisture barrier is applied underneath the fabric cover as a means of protecting the foam. Not available with TB133.

# California TB133 Fire Safety Code

The above seating products can be manufactured using the appropriate flame-

retardant materials and fabric selections for compliance to California Technical Bulletin 133. Please contact KI customer service for fabric compliance. Not available with moisture barrier.

## Construction

Seat and back frame constructed of welded structural steel. Arms constructed of kilndried hardwood. Arms are not field replaceable. Cushions constructed of multiple densities of polyurethane foam. Storage boxes constructed of laminated plywood, black paint standard.

#### Options

Casters are NOT available on PLSS loveseat sleeper.

# SPECIAL SERVICES

# **Special Carton Marking**

With specially marked information

N/C

# Shipping

Ships assembled, FOB High Point, NC 27263, freight prepaid. Freight class 125.

# Perth™

Sleeper Replacement Parts

			MODEL NUMBER						
	MODEL	COM	Basic Model	Non-Contrast or Fabric Contrast 1	Fire Code	Moisture Barrier	Approx. Packaged Weight	Delivered Pricing	
PRRP	Loveseat Sleeper Replacement Seat & Back Cushions - LFS • Open, left side facing	3.75 yd	PLSSC/LFS				25.0#	N/A	
PRRP	Loveseat Sleeper Replacement Seat & Back Cushions - RFS • Open, right side facing	3.75 yd	PLSSC/RFS				25.0#	N/A	
PRRP	Loveseat Sleeper Replacement Seat & Back Cushions - DS • Open, both sides facing	7.5 yd	PLSSC/DS				50.0#	N/A	
HRDPT	Replacement Med Caster Kit Includes: • (2) Med caster locking casters • (2) Med caster non-locking casters • (8) Hex nuts, (4) lock washers • (1) Small tube of Loc-Tite		RETRO.MEDCASTER				7.0#	\$ 237	
			<b>Q</b>	3	Θ	<b>O</b>	•		

## **HOW TO ORDER**

Indicate the following information on order form:

- 1. Quantity of each item.
- Model number, including options. See
   "How To Build a Model Number".
- 3. Any special service required.

Note:  $\bullet$  The  $\square$  indicates that a choice is required.

- $\bullet$  The absence of the  $\square$  indicates that no choice is required.
- Alpha-numeric characters in place of

   indicate that no other alternatives are available.

# **HOW TO BUILD A MODEL NUMBER**

- A Select basic model.
- ③ Select non-contrast or fabric contrast 1. Refer to the <u>KI Color Addendum</u> or <u>KI Fabrics & Finishes binder</u>.
- Select fire code.

NFR - Compliance to TB 117-2013
FR - Compliance to TB 133
See pricing column for TB133 upcharge.

• Select moisture barrier.

NMB - No moisture barrier
MB - Moisture barrier
See pricing column for moisture barrier
upcharge.



# Perth<sup>™</sup> Sleeper Replacement Parts

Gra C.O		Grad C	de	Gra D	de	Gra E & C.O		Gra F	de	Gra G	de	Gra H	ade	Gra I	ade	Gr: J	ade	Gra K	ade	ade _eather	Gra M	ade Leather	TB133 add to price		Moistu Barrier add to price	
\$	812	\$	836	\$	877	\$	926	\$	960	\$	1025	\$	1091	\$	1173	\$	1337	\$	1501	\$ 1663	\$	1995	\$	147	\$	187
\$	812	\$	836	\$	877	\$	926	\$	960	\$	1025	\$	1091	\$	1173	\$	1337	\$	1501	\$ 1663	\$	1995	\$	147	\$	187
\$	1625	\$	1668	\$	1754	\$	1852	\$	1920	\$	2052	\$	2180	\$	2347	\$	2674	\$	2997	\$ 3331	\$	3990	\$	147	\$	187
																								N/A		N/A
																								,,,,		

#### INFORMATION

#### C.O.M. Requirements

C.O.M. yardage requirements listed above are based on plain goods 54" wide. If less than 54" wide or fabrics requiring matching (stripes, plaids, prints, large patterns), additional yardage will be needed. Consult C.O.M. matrix on the Ordering C.O.M. and C.O.L. page for additional yardage needed. For C.O.M. fabric sent to KI-High Point on multiple rolls, add an additional yard of fabric per roll to the yardage requirements.

# C.O.L. Requirements

Figure 18 sq. ft. of leather (C.O.L.) for each yard shown (i.e.,  $4.75 \times 18 = 85.5 \text{ sq. ft.}$ ).

# **Moisture Barrier**

Moisture barrier is applied underneath the fabric cover as a means of protecting the foam. Not available with TB133.

#### California TB133 Fire Safety Code

The above seating products can be manufactured using the appropriate flame-retardant materials and fabric selections for compliance to California Technical Bulletin 133. Please contact KI customer service for fabric compliance. Not available with moisture barrier.

# SPECIAL SERVICES

# **Special Carton Marking**

With specially marked information

N/C

# Shipping

Ships knocked down, FOB High Point, NC 27263, freight prepaid. Freight class 125.



			MODE	NUMBER							
	Features	СОМ	Basic Model	Non-Contrast or Fabric Contrast 1	Fabric Contrast 2	I.V. Pole	Casters	Arm Cap	Magazine Rack	Wood Finish	Moisture Barrier
	Non-contrast	6.5 yd	PR/NC								
-	Contrast		PR/FC								
1 12											
PRRL											
Recliner											
<ul> <li>1 = Back and arms (Fabric Contrast</li> <li>1) C.O.M. = 5.75 yd (includes front</li> </ul>											
kick panel below seat and footrest on applicable models)											
2 = Seat (Fabric Contrast 2) C.O.M. = 1.75 yd											
Optional uph armcap (Fabric Contrast 1) C.O.M. = 1 yd/pair											
Optional magazine rack (Fabric Contrast 1) C.O.M. = .5 yd											
· · · · · ·		4 yd	PRRC								
PRRP		, .									
PR Replacement Cover Set											
			<b>(</b>	<b>3</b>	Θ	0	ⅎ	ø	O	0	0

# **HOW TO ORDER**

Indicate the following information on order

- 1. Quantity of each item.
- 2. Model number, including options. See "How To Build a Model Number".
- 3. Any special service required.

Note: ullet The  $\square$  indicates that a choice is required.

- $\bullet$  The absence of the  $\square$  indicates that no choice is required.
- · Alpha-numeric characters in place of  $\square$  indicate that no other alternatives are available.

# **HOW TO BUILD A MODEL NUMBER**

- A Select basic model.
- BSelect non-contrast or fabric contrast 1. Refer to the KI Color Addendum or KI Fabrics & Finishes binder.
- Select fabric contrast 2. Refer to the KI Color Addendum or KI Fabrics & Finishes binder.

DSelect I.V. pole (facing).

- No pole

- Left facing front; add \$318 - Left facing rear; add \$318 - Right facing front; add \$318 RRFIV - Right facing rear; add \$318

Select casters.

CSTRPB - Casters & push bar (stan-

LEGS - Legs, no casters or push bar; add \$70

Select armcaps.

- Wood armcaps (pair) WAC - Black poly (pair); add \$98

- Upholstered (pair); add \$142 UAC Upholstered armcap fabric will match arm fabric selection

GSelect magazine rack.

- No rack

- Left side rack; add \$212 - Right side rack; add \$212

Magazine rack fabric will match arm fabric selection

- Select wood finish color. Refer to the **KI Color Addendum** or **KI** Fabrics & Finishes binder. For Kensington Maple add upcharge.
- Select moisture barrier.

- No moisture barrier NMB

- Moisture barrier See pricing column for moisture barrier upcharge.





Approx. Packaged Weight	Grade C.O.M.	Grade C	Grade D	Grade E & C.O.L.	Grade F	Grade G	Grade H	Grade I	Grade J	Grade K	Grade L Leather	Grade M Leather	Moisture Barrier add to list price
150.0#	\$ 2769	\$ 2820	\$ 2903	\$ 2998	\$ 3067	\$ 3198	\$ 3330	\$ 3491	\$ 3821	\$ 4148	\$ 4477	\$ 5134	\$ 142
150.0#	2858	2911	2990	3087	3155	3288	3416	3581	3910	4238	4565	5223	142

5.0#	\$ 523	\$ 552	\$ 599	\$ 659	\$ 694	\$ 773	\$ 848	\$ 946	\$ 1136	\$ 1327	\$ 1518	\$ 1900	\$ 82

#### **Kensington Maple Upcharge**

Kensington Maple requires extended lead-times

Model: PR \$33

# INFORMATION

# C.O.M. Requirements

C.O.M. yardage requirements listed above are based on plain goods 54" wide. If less than 54" wide or fabrics requiring matching (stripes, plaids, prints, large patterns), additional yardage will be needed. Consult C.O.M. matrix on the Ordering C.O.M. and C.O.L. page for additional yardage needed. For C.O.M. fabric sent to KI-High Point on multiple rolls, add an additional yard of fabric per roll to the yardage requirements.

#### C.O.L. Requirements

Figure 18 sq. ft. of leather (C.O.L.) for each yard shown (i.e.,  $4.75 \times 18 = 85.5 \text{ sq. ft.}$ ).

#### Contrasting Upholstery

When contrasting fabric is chosen, price at highest in-grade.

# Minimum Fabric/Leather Quantity

Minimum order for fabric is 1 yard. Minimum order for leather is 1 hide (approximately 50 sq. ft).

# California TB133 Fire Safety Code

The above seating products can be manufactured using the appropriate flame-retardant materials and fabric selections for compliance to California Technical Bulletin 133. Add "FR" to end of model number and add upcharge. Please contact KI customer service for fabric compliance. Not available with moisture barrier. Nano-Tex treatments can be used when TB133 is required. TB133 \$324

#### Construction

Seat platform constructed of tubular steel and kiln-dried hardwood. Back constructed of kiln-dried hardwood and laminated

plywood. Arms constructed of kiln-dried hardwood. Cushioning of multiple densities of polyurethane foam and Dacron fiber.

#### **Options**

Additional options may be ordered. Add / xx to the end of the model number and upcharge.

Trendelenberg: /TM and \$176

Catheter attachment (specified as facing chair)
/LRCA - Left rear - add \$48
/LFCA - Left front - add \$48
/RRCA - Right rear - add \$48
/RFCA - Right front - add \$48
NOTE: If optional I.V. pole is specified, catheter attachment can not be specified in the same location.

Posey restraints may be done as a special.

#### **SPECIAL SERVICES**

# **Special Carton Marking**

With specially marked information

N/C

# Shipping

Ships assembled, FOB High Point, NC 27263, freight prepaid. Freight class 250.

			MODEL NUME	BER							
	Features	СОМ	Basic Model	Non-Contrast or Fabric Contrast 1	Fabric Contrast 2	I.V. Pole	Casters	Arm Cap	Magazine Rack	Wood Finish	Lam. Color
	Left facing	6.5 yd	PR/NC/LFT/LT								
	Right facing	6.5 yd	PR/NC/RFT/LT								
PRRL											
Recliner (w/ Laminate Side Articulat- ing Tablet) - Non-contrast											
ing rubici) iton contract	Left facing		PR/FC/LFT/LT								
2 1 1 1	Right facing		PR/FC/RFT/LT								
PRRL											
tecliner (w/ Laminate Side Articulat- ng Tablet) - Contrast											
1 = Back and arms (Fabric Contrast 1) C.O.M. = 5.75 yd (includes front kick panel below seat and footrest on											
applicable models) 2 = Seat (Fabric Contrast 2) C.O.M. = 1.75 yd											
Optional uph armcap (Fabric Contrast											
1) C.O.M. = 1 yd/pair Optional magazine rack (Fabric Contrast 1) C.O.M. = .5 yd											
oontrast 1) o.o.ivi. = .o yu				_			_				
			Ø	•	Θ	0	•	•	Θ	0	0

# **HOW TO ORDER**

Indicate the following information on order

- 1. Quantity of each item.
- 2. Model number, including options. See "How To Build a Model Number".
- 3. Any special service required.

Note: ullet The  $\square$  indicates that a choice is required.

- $\bullet$  The absence of the  $\square$  indicates that no choice is required.
- · Alpha-numeric characters in place of  $\square$  indicate that no other alternatives are available.

# **HOW TO BUILD A MODEL NUMBER**

- A Select basic model.
- BSelect non-contrast or fabric contrast 1. Refer to the KI Color Addendum or KI Fabrics & Finishes binder.
- Select fabric contrast 2. Refer to the KI Color Addendum or KI Fabrics & Finishes binder.

DSelect I.V. pole (facing).

- No pole

- Left facing front; add \$318 - Left facing rear; add \$318 - Right facing front; add \$318 RRFIV - Right facing rear; add \$318

Select casters.

CSTRPB - Casters & push bar (stan-

LEGS - Legs, no casters or push bar; add \$70

Select armcaps.

WAC - Wood armcaps (pair) - Black poly (pair); add \$98

- Upholstered (pair); add \$142 UAC Upholstered armcap fabric will match arm fabric selection

GSelect magazine rack.

- No rack

Right side rack; add \$212 - Left side rack; add \$212

Magazine rack fabric will match arm fabric selection

- Select wood finish color. Refer to the **KI Color Addendum** or **KI** Fabrics & Finishes binder. For Kensington Maple add upcharge.
- Select laminate color. Refer to the KI Color Addendum or KI Fabrics & Finishes binder.

#### Kensington Maple Upcharge

Kensington Maple requires extended lead-times

Model: PR \$33





Approx. Packaged Weight	ade D.M.	Gr C	ade	Gr D	ade	Εĕ	ade & O.L.	Gr F	ade	Gr G	ade	Gr H	ade	Gr I	rade	Gr. J	ade	Gr K	ade	ade Leather	ade Leather	Mois Barri add t price	er
155.0#	\$ 3027	\$	3080	\$	3161	\$	3258	\$	3324	\$	3456	\$	3585	\$	3753	\$	4082	\$	4407	\$ 4735	\$ 5392	\$	142
155.0#	3027		3080		3161		3258		3324		3456		3585		3753		4082		4407	4735	5392		142
155.0#	\$ 3116	\$	3169	\$	3249	\$	3346	\$	3411	\$	3545	\$	3673	\$	3840	\$	4168	\$	4497	\$ 4824	\$ 5480	\$	142
155.0#	3116		3169		3249		3346		3411		3545		3673		3840		4168		4497	4824	5480		142

#### INFORMATION

#### C.O.M. Requirements

C.O.M. yardage requirements listed above are based on plain goods 54\* wide. If less than 54\* wide or fabrics requiring matching (stripes, plaids, prints, large patterns), additional yardage will be needed. Consult C.O.M. matrix on the Ordering C.O.M. and C.O.L. page for additional yardage needed. For C.O.M. fabric sent to KI-High Point on multiple rolls, add an additional yard of fabric per roll to the yardage requirements.

#### C.O.L. Requirements

Figure 18 sq. ft. of leather (C.O.L.) for each yard shown (i.e.,  $4.75 \times 18 = 85.5 \text{ sq. ft.}$ ).

#### **Contrasting Upholstery**

When contrasting fabric is chosen, price at highest in-grade.

#### Minimum Fabric/Leather Quantity

Minimum order for fabric is 1 yard. Minimum order for leather is 1 hide (approximately 50 sq. ft).

#### California TB133 Fire Safety Code

The above seating products can be manufactured using the appropriate flame-retardant materials and fabric selections for compliance to California Technical Bulletin 133. Add "FR" to end of model number and add upcharge. Please contact KI customer service for fabric compliance. Not available with moisture barrier. Nano-Tex treatments can be used when TB133 is required.

# Construction

Seat platform constructed of tubular steel and kiln-dried hardwood. Back constructed of kiln-dried hardwood and laminated plywood. Arms constructed of kiln-dried hardwood. Cushioning of multiple densities of polyurethane foam and Dacron fiber.

#### **Options**

Additional options may be ordered. Add / xx to the end of the model number and upcharge.

Trendelenberg: /TM and \$176

Catheter attachment (specified as facing chair)
/LRCA - Left rear - add \$48

/LFCA - Left front - add \$48 /RRCA - Right rear - add \$48 /RFCA - Right front - add \$48 NOTE: If optional I.V. pole is specified, catheter attachment can not be specified in the same location.

Posey restraints may be done as a special.

#### **SPECIAL SERVICES**

# **Special Carton Marking**

With specially marked information

N/C

### **Shipping**

Ships assembled, FOB High Point, NC 27263, freight prepaid. Freight class 250.



			MODEL NUMB	IODEL NUMBER									
	Features	СОМ	Basic Model	Non-Contrast or Fabric Contrast 1	Fabric Contrast 2	I.V. Pole	Casters	Arm Cap	Magazine Rack	Wood Finish	Veneer Color		
	Left facing	6.5 yd	PR/NC/LFT/VT										
	Right facing	6.5 yd	PR/NC/RFT/VT										
PRRL													
Recliner (w/ Veneer Side Articulating Tablet) - Non-contrast													
	Left facing		PR/FC/LFT/VT										
2 1 1 1	Right facing		PR/FC/RFT/VT										
PRRL													
Recliner (w/ Veneer Side Articulating Tablet) - Contrast													
1 = Back and arms (Fabric Contrast     1) C.O.M. = 5.75 yd (includes front kick panel below seat and footrest on applicable models)													
• 2 = Seat (Fabric Contrast 2) C.O.M. = 1.75 yd													
Optional uph armcap (Fabric Contrast													
1) C.O.M. = 1 yd/pair													
Optional magazine rack (Fabric Contrast 1) C.O.M. = .5 yd													
			A	<b>3</b>	Θ	O	•	•	Θ	0	0		

#### **HOW TO ORDER**

Indicate the following information on order

- 1. Quantity of each item.
- 2. Model number, including options. See "How To Build a Model Number".
- 3. Any special service required.

Note: ullet The  $\square$  indicates that a choice is required.

- $\bullet$  The absence of the  $\square$  indicates that no choice is required.
- · Alpha-numeric characters in place of  $\square$  indicate that no other alternatives are available.

# **HOW TO BUILD A MODEL NUMBER**

- A Select basic model.
- BSelect non-contrast or fabric contrast 1. Refer to the KI Color Addendum or KI Fabrics & Finishes binder.
- Select fabric contrast 2. Refer to the KI Color Addendum or KI Fabrics & Finishes binder.

DSelect I.V. pole (facing).

- No pole

- Left facing front; add \$318 - Left facing rear; add \$318 - Right facing front; add \$318 RRFIV - Right facing rear; add \$318

Select casters.

CSTRPB - Casters & push bar (stan-

LEGS - Legs, no casters or push bar; add \$70

Select armcaps.

- Wood armcaps (pair) WAC - Black poly (pair); add \$98

- Upholstered (pair); add \$142 UAC Upholstered armcap fabric will match arm fabric selection

GSelect magazine rack.

- No rack - Right side rack; add \$212 - Left side rack; add \$212

Magazine rack fabric will match arm fabric selection

- Select wood finish color. Refer to the **KI Color Addendum** or **KI** Fabrics & Finishes binder. For Kensington Maple add upcharge.
- Select veneer color. Refer to the KI Color Addendum or KI Fabrics & Finishes binder.

#### **Kensington Maple Upcharge**

Kensington Maple requires extended lead-times

Model: PR \$33





Approx. Packaged Weight	d Grade		Gr C	ade	Gr D	ade	Εá	ade & O.L.	Gr F	ade	Gr G	ade	Gr H	ade	Gr I	rade	Gr. J	Grade Grade K		Grade L Leather		Gra M I	nde Leather	Mois Barri add t price	er o list	
155.0#	\$	3027	\$	3080	\$	3161	\$	3258	\$	3324	\$	3456	\$	3585	\$	3753	\$	4082	\$	4407	\$	4735	\$	5392	\$	142
155.0#		3027		3080		3161		3258		3324		3456		3585		3753		4082		4407		4735		5392		142
155.0#	\$	3116	\$	3169	\$	3249	\$	3346	\$	3411	\$	3545	\$	3673	\$	3840	\$	4168	\$	4497	\$	4824	\$	5480	\$	142
155.0#		3116		3169		3249		3346		3411		3545		3673		3840		4168		4497		4824		5480		142

#### INFORMATION

# C.O.M. Requirements

C.O.M. yardage requirements listed above are based on plain goods 54\* wide. If less than 54\* wide or fabrics requiring matching (stripes, plaids, prints, large patterns), additional yardage will be needed. Consult C.O.M. matrix on the Ordering C.O.M. and C.O.L. page for additional yardage needed. For C.O.M. fabric sent to KI-High Point on multiple rolls, add an additional yard of fabric per roll to the yardage requirements.

#### C.O.L. Requirements

Figure 18 sq. ft. of leather (C.O.L.) for each yard shown (i.e.,  $4.75 \times 18 = 85.5 \text{ sq. ft.}$ ).

#### **Contrasting Upholstery**

When contrasting fabric is chosen, price at highest in-grade.

#### Minimum Fabric/Leather Quantity

Minimum order for fabric is 1 yard. Minimum order for leather is 1 hide (approximately 50 sq. ft).

# California TB133 Fire Safety Code

The above seating products can be manufactured using the appropriate flame-retardant materials and fabric selections for compliance to California Technical Bulletin 133. Add 'FR' to end of model number and add upcharge. Please contact KI customer service for fabric compliance. Not available with moisture barrier. Nano-Tex treatments can be used when TB133 is required. TB133

# Construction

Seat platform constructed of tubular steel and kiln-dried hardwood. Back constructed of kiln-dried hardwood and laminated plywood. Arms constructed of kiln-dried hardwood. Cushioning of multiple densities of polyurethane foam and Dacron fiber.

#### **Options**

Additional options may be ordered. Add / xx to the end of the model number and upcharge.

Trendelenberg: /TM and \$176

Catheter attachment (specified as facing chair)
/LRCA - Left rear - add \$48
/LFCA - Left front - add \$48

/RRCA - Right rear - add \$48 /RFCA - Right front - add \$48 NOTE: If optional I.V. pole is specified, catheter attachment can not be specified in the same location.

Posey restraints may be done as a special.

#### **SPECIAL SERVICES**

# **Special Carton Marking**

With specially marked information

N/C

# Shipping

Ships assembled, FOB High Point, NC 27263, freight prepaid. Freight class 250.



			MODEL NUMBER									
	MODEL	Features	СОМ	Basic Model	Non-Contrast or Fabric Contrast 1	Fabric Contrast 2	Casters	Arm Cap	Wood Finish			
	Wallsaver Recliner	Non-contrast	6.75 yd	PRW/NC								
$\bigcap_{i=1}^{n}$	<ul> <li>1 = Back and arms (Fabric Contrast 1)</li> <li>C.O.M. = 5.5 yd (includes front kick</li> </ul>	Contrast		PRW/FC								
	panel below seat and footrest on ap-											
PRRL	plicable models)											
	• 2 = Seat (Fabric Contrast 2) C.O.M. =											
	1.75 yd											
	Optional uph armcap (Fabric Contrast 1)											
	C.O.M. = 1 yd/pair											
	PDW D			PDIMO	0000							
DDDD	PRW Replacement Cover Set - Wallsaver			PRWC								
PRRP	Replacement Med Caster Kit			RETRO.MEDCASTER								
HRDPT	Includes:			NETRO.INIEDUASTER								
וווערו	(2) Med caster locking casters											
	<ul> <li>(2) Med caster non-locking casters</li> <li>(8) Hex nuts, (4) lock washers</li> </ul>											
	• (1) Small tube of Loc-Tite											
	• •											
				A	$oldsymbol{eta}$	Θ	O	<b>(3</b> )	Ð			

# HOW TO ORDER

Indicate the following information on order form:

- 1. Quantity of each item.
- 2. Model number, including options. See "How To Build a Model Number".
- 3. Any special service required.

Note:  $\bullet$  The  $\square$  indicates that a choice is required.

- $\bullet$  The absence of the  $\square$  indicates that no choice is required.
- Alpha-numeric characters in place of

   □ indicate that no other alternatives
   are available.

# **HOW TO BUILD A MODEL NUMBER**

- A Select basic model.
- ②Select non-contrast or fabric contrast 1.

  Refer to the KI Color Addendum or KI
  Fabrics & Finishes binder.
- Select fabric contrast 2.

  Refer to the KI Color Addendum or KI
  Fabrics & Finishes binder.
- Select casters.

SFR - Casters (swivel front/rear locking) & pushbar; add \$352

NCST - No casters or push bar (standard)

Casters not meant or warranted for patient transport; intended only for moving unoccupied chair for cleaning/housekeeping purposes. Housekeeping-type casters mounted to mechanism not accessible.

Select armcaps.

WAC - Wood armcaps (pair)
PAC - Black poly (pair); add \$98

UAC - Upholstered (pair); add \$142 Upholstered armcap fabric will match arm fabric selection

Select wood finish color.

Refer to the KI Color Addendum or KI Fabrics & Finishes binder.

For Kensington Maple add upcharge.





Approx. Packaged Weight	Deli Pric	vered ing	ade O.M.	Gra C	ade	Gra D	ıde	Gra E & C.C		Gra F	ade	Gra G	ade	Gra H	ade	Gra I	ade	Gra J	ade	Gra K	ade	ade _eather	ade Leather	Moist Barrie add to price	er o list
150.0#		N/A	\$ 2504	\$	2547	\$	2620	\$	2705	\$	2761	\$	2878	\$	2992	\$	3136	\$	3425	\$	3709	\$ 3995	\$ 4575	\$	142
150.0#		N/A	2849		2894		2965		3049		3110		3224		3341		3482		3769		4057	4342	4918		142
5.0#		N/A	\$ 502	\$	530	\$	576	\$	632	\$	673	\$	747	\$	828	\$	922	\$	1112	\$	1304	\$ 1498	\$ 1881	\$	142
7.0#	\$	237	, and the second						, in the second						·	·			, in the second				, in the second		N/A

#### INFORMATION

#### C.O.M. Requirements

C.O.M. yardage requirements listed above are based on plain goods 54" wide. If less than 54" wide or fabrics requiring matching (stripes, plaids, prints, large patterns), additional yardage will be needed. Consult C.O.M. matrix on the Ordering C.O.M. and C.O.L. page for additional yardage needed. For C.O.M. fabric sent to KI-High Point on multiple rolls, add an additional yard of fabric per roll to the yardage requirements.

#### C.O.L. Requirements

Figure 18 sq. ft. of leather (C.O.L.) for each yard shown (i.e.,  $4.75 \times 18 = 85.5 \text{ sq. ft.}$ ).

#### **Contrasting Upholstery**

When contrasting fabric is chosen, price at highest in-grade.

#### Minimum Fabric/Leather Quantity

Minimum order for fabric is 1 yard. Minimum order for leather is 1 hide (approximately 50 sq. ft).

#### California TB133 Fire Safety Code

The above seating products can be manufactured using the appropriate flame-retardant materials and fabric selections for compliance to California Technical Bulletin 133. Add "FR" to end of model number and add upcharge. Please contact KI customer service for fabric compliance. Not available with moisture barrier. Nano-Tex treatments can be used when TB133 is required.

#### Construction

Seat platform constructed of tubular steel and kiln-dried hardwood. Back constructed of kiln-dried hardwood and laminated plywood. Arms constructed of kiln-dried hardwood. Cushioning of multiple densities of polyurethane foam and Dacron fiber.

#### **SPECIAL SERVICES**

#### **Special Carton Marking**

With specially marked information

N/C

#### **Shipping**

Ships assembled, FOB High Point, NC 27263, freight prepaid. Freight class 250.



				MODEL	NUMBER						
	MODEL	Features	COM	Basic Model	Non-Contrast or Fabric Contrast 1	Fabric Contrast 2	Wood Finish	Arm Cap	Fire Code	Moisture Barrier	
	Patient Chair (Open Arm)	Non-contrast	2.25 yd	POP/NC							
	• 1 = Back (Fabric Contrast 1) C.O.M. = 2	Contrast		POP/FC							
	yd • 2 = Seat (Fabric Contrast 2) C.O.M. = 1 yd										
, , , ,											
PRPC											
	Patient Chair (Closed Arm)	Non-contrast	3.75 yd	PPP/NC							
1	• 1 = Back and arms (Fabric Contrast 1) C.O.M. = 3.5 yd	Contrast		PPP/FC							
1 2	• 2 = Seat (Fabric Contrast 2) C.O.M. = 1 yd										
•											
PRPC											
	Ottoman		1 yd	POT							
W . W .											
PRPC											
				A	<b>3</b>	•	O	<b>3</b>	•	0	

#### **HOW TO ORDER**

Indicate the following information on order

- 1. Quantity of each item.
- Model number, including options. See
   "How To Build a Model Number".
- 3. Any special service required.

Note: ullet The  $\square$  indicates that a choice is required.

- $\bullet$  The absence of the  $\square$  indicates that no choice is required.
- · Alpha-numeric characters in place of  $\square$  indicate that no other alternatives are available.

### **HOW TO BUILD A MODEL NUMBER**

- A Select basic model.
- **B**Select non-contrast or fabric contrast 1. Refer to the  $\underline{\text{KI Color Addendum}}$  or  $\underline{\text{KI}}$ Fabrics & Finishes binder.
- Select fabric contrast 2. Refer to the KI Color Addendum or KI Fabrics & Finishes binder.
- Select wood finish color. Refer to the KI Color Addendum or KI Fabrics & Finishes binder.
  For Kensington Maple add upcharge.

Select arm option.

WAC - Wood armcaps (pair)
PAC - Black poly (pair); add \$136

Select fire code.

NFR - Compliance to TB 117-2013
FR - Compliance to TB 133
See pricing column for TB133 upcharge.

GSelect moisture barrier.

NMB - No moisture barrier - Moisture barrier

See pricing column for moisture barrier





Approx. Packaged Weight	Gra C.O		Gra C	ıde	Gra D	ıde	Gra E & C.C	ė	Gra F	ade	Gra G	ıde	Gra H	ıde	Gra I	de	Gra J	ade	Gra K	ade	Gra L L	de eather	ade Leather	TB133 add to price		Moistu Barrier add to price	
65.0#	\$	1265	\$	1283	\$	1313	\$	1352	\$	1420	\$	1472	\$	1525	\$	1589	\$	1774	\$	1910	\$	2047	\$ 2315	\$	176	\$	70
65.0#		1323		1343		1376		1412		1478		1531		1583		1647		1833		1968		2102	2374		176		70
65.0#	\$	1422	\$	1458	\$	1511	\$	1577	\$	1672	\$	1762	\$	1854	\$	1968	\$	2265	\$	2500	\$	2734	\$ 3203	\$	245	\$	106
65.0#		1480		1515		1569		1638		1732		1822		1913		2024		2325		2560		2792	3262		245		106
20.0#	\$	581	\$	591	\$	605	\$	620	\$	633	\$	660	\$	684	\$	733	\$	794	\$	854	\$	917	\$ 1039	\$	70	\$	50

#### **KENSINGTON MAPLE UPCHARGE**

Kensington Maple requires extended leadtimes.

Model POP/NC \$51 POP/FC \$51 PPP/NC \$51 PPP/FC \$51 POX/NC \$51 POX/FC \$51 PPX/NC \$51 PPX/FC \$51

#### INFORMATION

#### C.O.M. Requirements

C.O.M. yardage requirements listed above are based on plain goods 54" wide. If less than 54" wide or fabrics requiring matching (stripes, plaids, prints, large patterns), additional yardage will be needed. Consult C.O.M. matrix on the Ordering C.O.M. and C.O.L. page for additional yardage needed. For C.O.M. fabric sent to KI-High Point on multiple rolls, add an additional yard of fabric per roll to the yardage requirements.

#### C.O.L. Requirements

Figure 18 sq. ft. of leather (C.O.L.) for each yard shown (i.e.,  $4.75 \times 18 = 85.5 \text{ sq. ft.}$ ).

#### **Contrasting Upholstery**

When contrasting fabric is chosen, price at highest in-grade.

#### Minimum Fabric/Leather Quantity

Minimum order for fabric is 1 yard. Minimum order for leather is 1 hide (approximately 50 sq. ft).

#### **Moisture Barrier**

Moisture barrier is applied underneath the fabric cover as a means of protecting the foam. Not available with TB133.

#### California TB133 Fire Safety Code

The above seating products can be manufactured using the appropriate flame-retardant materials and fabric selections for compliance to California Technical Bulletin 133. Please contact KI customer service for fabric compliance. Not available with moisture barrier.

#### Construction

Seat frame constructed of welded structural steel. Back constructed from formed laminated plywood. Arms constructed of kiln-dried hardwood. Cushioning of multiple densities of polyurethane foam and Dacron fiber.

### SPECIAL SERVICES

Special Carton Marking
With specially marked information

N/C

#### Shipping

Ships assembled unless replacement parts which ship knocked down, FOB High Point, NC 27263, freight prepaid. Freight class 250.



				MODEL	NUMBER						
	MODEL	Features	сом	Basic Model	Non-Contrast or Fabric Contrast 1	Fabric Contrast 2	Wood Finish	Arm Cap	Fire Code	Moisture Barrier	
	Motion Patient Chair (Open Arm)	Non-contrast	2.5 yd	POX/NC							
\\\	<ul> <li>1 = Back (Fabric Contrast 1) C.O.M. = 1.75 yd</li> </ul>	Contrast		POX/FC							
	• 2 = Seat (Fabric Contrast 2) C.O.M. = 1										
	yd										
0 " 0											
PMPC											
	Motion Patient Chair (Closed Arm)	Non-contrast	4 yd	PPX/NC							
W_1	<ul> <li>1 = Back and arms (Fabric Contrast 1)</li> <li>C.O.M. = 3.25 yd</li> </ul>	Contrast		PPX/FC							
	• 2 = Seat (Fabric Contrast 2) C.O.M. = 1										
1 2	yd										
PMPC											
				Δ	3	•	0	<b>(3</b>	•	0	

#### **HOW TO ORDER**

Indicate the following information on order

- 1. Quantity of each item.
- Model number, including options. See
   "How To Build a Model Number".
- 3. Any special service required.

Note: ullet The  $\square$  indicates that a choice is required.

- $\bullet$  The absence of the  $\square$  indicates that no choice is required.
- · Alpha-numeric characters in place of  $\square$  indicate that no other alternatives are available.

### **HOW TO BUILD A MODEL NUMBER**

- A Select basic model.
- **B**Select non-contrast or fabric contrast 1. Refer to the  $\underline{\text{KI Color Addendum}}$  or  $\underline{\text{KI}}$ Fabrics & Finishes binder.
- Select fabric contrast 2. Refer to the KI Color Addendum or KI Fabrics & Finishes binder.
- Select wood finish color. Refer to the KI Color Addendum or KI Fabrics & Finishes binder.
  For Kensington Maple add upcharge.

Select arm option.

WAC - Wood armcaps (pair)
PAC - Black poly (pair); add \$136

Select fire code.

NFR - Compliance to TB 117-2013
FR - Compliance to TB 133
See pricing column for TB133 upcharge.

GSelect moisture barrier.

NMB - No moisture barrier - Moisture barrier

See pricing column for moisture barrier





Approx. Packaged Weight	ade O.M.	Gra C	ade	Gra D	ade	Εð	ade & O.L.	Gr F	ade	Gra G	ade	Gr H	ade	Gr I	rade	Gra J	ade	Gr K	ade	ade Leather	ade Leather	TB133 add to price		Moist Barrie add te price	r
65.0#	\$ 1898	\$	1918	\$	1957	\$	1992	\$	2098	\$	2155	\$	2212	\$	2279	\$	2486	\$	2628	\$ 2769	\$ 3052	\$	176	\$	106
65.0#	1959		1976		2014		2052		2158		2216		2270		2340		2545		2687	2830	3113		176		106
65.0#	\$ 2153	\$	2183	\$	2237	\$	2301	\$	2445	\$	2500	\$	2619	\$	2728	\$	3034	\$	3258	\$ 3481	\$ 3931	\$	245	\$	106
65.0#	2213		2242		2298		2357		2503		2560		2677		2786		3092		3315	3540	3990		245		106

#### **KENSINGTON MAPLE UPCHARGE**

Kensington Maple requires extended leadtimes.

Model POP/NC \$51 POP/FC \$51 PPP/NC \$51 PPP/FC \$51 POX/NC \$51 POX/FC \$51 PPX/NC \$51 PPX/FC \$51

#### INFORMATION

#### California TB133 Fire Safety Code

The above seating products can be manufactured using the appropriate flame-retardant materials and fabric selections for compliance to California Technical Bulletin 133. Please contact KI customer service for fabric compliance. Not available with moisture barrier.

#### C.O.M. Requirements

C.O.M. yardage requirements listed above are based on plain goods 54" wide. If less than 54" wide or fabrics requiring matching (stripes, plaids, prints, large patterns), additional yardage will be needed. Consult C.O.M. matrix on the Ordering C.O.M. and C.O.L. page for additional yardage needed. For C.O.M. fabric sent to KI-High Point on multiple rolls, add an additional yard of fabric per roll to the yardage requirements.

#### $\textbf{C.O.L.} \ \textbf{Requirements}$

Figure 18 sq. ft. of leather (C.O.L.) for each yard shown (i.e.,  $4.75 \times 18 = 85.5 \text{ sq. ft.}$ ).

#### **Contrasting Upholstery**

When contrasting fabric is chosen, price at highest in-grade.

### Minimum Fabric/Leather Quantity Minimum order for fabric is 1 yard Mini

Minimum order for fabric is 1 yard. Minimum order for leather is 1 hide (approximately 50 sq. ft).

#### **Moisture Barrier**

Moisture barrier is applied underneath the fabric cover as a means of protecting the foam. Not available with TB133.

#### California TB133 Fire Safety Code

The above seating products can be manufactured using the appropriate flame-retardant materials and fabric selections for compliance to California Technical Bulletin 133. Please contact KI customer service for fabric compliance. Not available with moisture barrier.

#### Construction

Models POP & PPP fixed backs are formed of cross-laminated wood veneer. The motion of models POX & PPX is achieved with a spring steel system cantilevered off a steel understructure. All models use arms constructed from kiln-dried hardwood. Arms are field replaceable, but closed arm models require normal upholstery skills to recover. Cushioning of multiple densities of polyurethane foam and Dacron fiber.

#### **SPECIAL SERVICES**

#### **Special Carton Marking**

With specially marked information

N/C

#### Shipping

Ships assembled unless replacement parts which ship knocked down, FOB High Point, NC 27263, freight prepaid. Freight class 250.

Perth®

Patient Chair Replacement Parts

				MODEL N	UMBER				
	MODEL	Features	СОМ	Basic Model	Non-Contrast or Fabric Contrast 1	Fabric Contrast 2	Fire Code	Moisture Barrier	Approx. Packaged Weight
	Patient Chair Replacement Back and Seat		2.25 yd	POPC/NC					10.0#
PRPC	Cover Set (Open Arm)  • 1 = Back (Fabric Contrast 1) C.O.M. =	Contrast		POPC/FC					10.0#
	1.25 yd								
	• 2 = Seat (Fabric Contrast 2) C.O.M. = 1								
	yd								
	Patient Chair Replacement Back and Seat	Non-contrast	2.25 yd	PPPC/NC					15.0#
PRPC	Cover Set (Closed Arm)	Contrast		PPPC/FC					15.0#
	<ul> <li>1 = Back (Fabric Contrast 1) C.O.M. = 1.75 vd</li> </ul>								
	<ul> <li>2 = Seat (Fabric Contrast 2) C.O.M. = 1</li> </ul>								
	yd								
	Motion Patient Chair Replacement Back	Non-contrast	2.25 yd	POXC/NC					10.0#
PMPC	and Seat Cover Set (Open Arm)	Contrast		POXC/FC					10.0#
	• 1 = Back (Fabric Contrast 1) C.O.M. = 1.75 vd								
	<ul> <li>2 = Seat (Fabric Contrast 2) C.O.M. = 1</li> </ul>								
	yd								
	Motion Patient Chair Replacement Back	Non-contrast	2 25 vd	PPXC/NC					15.0#
PMPC	and Seat Cover Set (Closed Arm)	Contrast	L.LO yu	PPXC/FC					15.0#
	• 1 = Back (Fabric Contrast 1) C.O.M. =								
	1.75 yd • 2 = Seat (Fabric Contrast 2) C.O.M. = 1								
	yd								
				A	3	Θ	0	<b>3</b>	

### HOW TO ORDER

Indicate the following information on order form:

- 1. Quantity of each item.
- Model number, including options. See
   "How To Build a Model Number".
- 3. Any special service required.

Note:  $\bullet$  The  $\square$  indicates that a choice is required.

- $\bullet$  The absence of the  $\square$  indicates that no choice is required.
- Alpha-numeric characters in place of

   indicate that no other alternatives are available.

### **HOW TO BUILD A MODEL NUMBER**

- A Select basic model.
- ③ Select non-contrast or fabric contrast 1. Refer to the <u>KI Color Addendum</u> or <u>KI</u> <u>Fabrics & Finishes binder</u>.
- Select fabric contrast 2.

  Refer to the KI Color Addendum or KI
  Fabrics & Finishes binder.
- OSelect fire code.

NFR - Compliance to TB 117-2013
FR - Compliance to TB 133
See pricing column for TB133 upcharge.

**3** Select moisture barrier.

NMB - No moisture barrier

MB - Moisture barrier

See pricing column for moisture barrier upcharge.



Perth®

Patient Chair Replacement Parts

Gra C.O		Gra C	de	Gra D	de	Grade E & C.O		Gra F	de	Gra G	de	Gra H	de	Gra I	ade	Gra J	ade	Gra K	ade		ade .eather	Gra M I	de .eather	TB133 add to price	list	Moistu Barrier add to price	
\$	673	\$	717	\$	745	\$	783	\$	818	\$	863	\$	910	\$	953	\$	997	\$	1037	\$	1101	\$	1159	\$	176	\$	70
	731		775		804		842		878		922		967		1014		1056		1097		1159		1218		176		70
																				_							
\$	673	\$	717	\$	745	\$	783	\$	818	\$	863	\$	910	\$	953	\$	997	\$	1037	\$	1101	\$	1159	\$	176	\$	70
	731		775		804		842		878		922		967		1014		1056		1097		1159		1218		176		70
\$	673	\$	717	\$	745	\$	783	\$	818	\$	863	\$	910	\$	953	\$	997	\$	1037	\$	1101	\$	1159	\$	176	\$	70
	731		775		804		842		878		922		967		1014		1056		1097		1159		1218		176		70
 \$	673	\$	717	\$	745	\$	783	\$	818	\$	863	\$	910	\$	953	\$	997	\$	1037	\$	1101	\$	1159	\$	176	\$	70
	731		775		804		842		878		922		967		1014		1056		1097		1159		1218		176		70

#### INFORMATION

#### C.O.M. Requirements

C.O.M. yardage requirements listed above are based on plain goods 54" wide. If less than 54" wide or fabrics requiring matching (stripes, plaids, prints, large patterns), additional yardage will be needed. Consult C.O.M. matrix on the Ordering C.O.M. and C.O.L. page for additional yardage needed. For C.O.M. fabric sent to KI-High Point on multiple rolls, add an additional yard of fabric per roll to the yardage requirements.

#### C.O.L. Requirements

Figure 18 sq. ft. of leather (C.O.L.) for each yard shown (i.e.,  $4.75 \times 18 = 85.5 \text{ sq. ft.}$ ).

#### **Contrasting Upholstery**

When contrasting fabric is chosen, price at highest in-grade.

#### Moisture Barrier

Moisture barrier is applied underneath the fabric cover as a means of protecting the foam. Not available with TB133.

#### California TB133 Fire Safety Code

The above seating products can be manufactured using the appropriate flame-retardant materials and fabric selections for compliance to California Technical Bulletin 133. Please contact KI customer service for fabric compliance. Not available with moisture barrier.

#### **Moisture Barrier**

Moisture barrier is applied underneath the fabric cover as a means of protecting the foam. Not available with TB133.

#### SPECIAL SERVICES

#### **Special Carton Marking**

With specially marked information

N/C

#### Shipping

Ships assembled unless replacement parts which ship knocked down, FOB High Point, NC 27263, freight prepaid. Freight class 250.



**MODEL NUMBER** Non-Contrast Fabric Basic Fabric Contrast Wood Arm Fire Moisture MODEL **Features** COM Model Contrast 1 Code Barrier Cap Bariatric Chair (Open Arm) 3.25 yd POCL/NC Non-contrast • 1 = Back (Fabric Contrast 1) C.O.M. = Contrast POCL/FC • 2 = Seat (Fabric Contrast 2) C.O.M. = 1 **PRBS (** 0 Θ 0 ⅎ • Θ

#### **HOW TO ORDER**

Indicate the following information on order form:

- 1. Quantity of each item.
- 2. Model number, including options. See "How To Build a Model Number".
- 3. Any special service required.

Note:  $\bullet$  The  $\square$  indicates that a choice is required.

- $\bullet$  The absence of the  $\square$  indicates that no choice is required.
- Alpha-numeric characters in place of

   indicate that no other alternatives are available.

#### **HOW TO BUILD A MODEL NUMBER**

- A Select basic model.
- ③Select non-contrast or fabric contrast 1.
  Refer to the <u>KI Color Addendum</u> or <u>KI Fabrics & Finishes binder</u>.
- Select fabric contrast 2.
  Refer to the KI Color Addendum or KI
  Fabrics & Finishes binder.
- Select wood finish color. Refer to the <u>KI Color Addendum</u> or <u>KI Fabrics & Finishes binder</u>. For Kensington Maple add upcharge.
- Select arm option.

WAC - Wood armcaps (pair)
PAC - Black poly; add \$136

Select fire code.

NFR - Compliance to TB 117-2013
FR - Compliance to TB 133
See pricing column for TB133 upcharge.

**G**Select moisture barrier.

NMB - No moisture barrier
MB - Moisture barrier

See pricing column for moisture barrier upcharge.





Approx. Packaged Weight	Grade C.O.M.	Grade C	Grade D	Grade E & C.O.L.	Grade F	Grade G	Grade H	Grade I	Grade J	Grade K	Grade L Leather	Grade M Leather	TB133 add to list price	Moisture Barrier add to list price
65.0#	\$ 1763	\$ 1791	\$ 1840	\$ 1883	\$ 1918	\$ 1980	\$ 2053	\$ 2145	\$ 2306	\$ 2483	\$ 2643	\$ 2982	\$ 228	\$ 180
65.0#	1823	1850	1899	1942	1976	2040	2111	2201	2364	2539	2703	3041	228	180

#### **KENSINGTON MAPLE UPCHARGE**

Kensington Maple requires extended leadtimes.

Model POCL/NC \$51 POCL/FC \$51

#### INFORMATION

#### C.O.M. Requirements

C.O.M. yardage requirements listed above are based on plain goods 54" wide. If less than 54" wide or fabrics requiring matching (stripes, plaids, prints, large patterns), additional yardage will be needed. Consult C.O.M. matrix on the Ordering C.O.M. and C.O.L. page for additional yardage needed. For C.O.M. fabric sent to KI-High Point on multiple rolls, add an additional yard of fabric per roll to the yardage requirements.

#### C.O.L. Requirements

Figure 18 sq. ft. of leather (C.O.L.) for each yard shown (i.e.,  $4.75 \times 18 = 85.5$  sq. ft.).

#### **Contrasting Upholstery**

When contrasting fabric is chosen, price at highest in-grade.

#### Minimum Fabric/Leather Quantity

Minimum order for fabric is 1 yard. Minimum order for leather is 1 hide (approximately 50 sq. ft).

#### **Moisture Barrier**

Moisture barrier is applied underneath the fabric cover as a means of protecting the foam. Not available with TB133.

#### California TB133 Fire Safety Code

The above seating products can be manufactured using the appropriate flame-retardant materials and fabric selections for compliance to California Technical Bulletin 133. Please contact KI customer service for fabric compliance. Not available with moisture barrier.

#### Construction

BARIATRIC UNITS ARE CYCLE TESTED TO EXCEED ANSI/BIFMA STANDARDS TO SAFELY ACCOMMODATE A PERSON WEIGHING UP TO 750 POUNDS.

Seat frame constructed of welded structural steel. Back constructed from formed laminated plywood. Cushioning for seats and backs are multiple densities of polyure-thane foam wrapped with 1" high resilient polyurethane foam. Exposed wood for Perth® is hardwood. Field recoverable seats and backs.

#### **SPECIAL SERVICES**

#### **Special Carton Marking**

With specially marked information

N/C

#### Shipping

Ships assembled unless replacement parts which ship knocked down, FOB High Point, NC 27263, freight prepaid. Freight class 250.



					MODEL	NUMBER					
		MODEL	Features	СОМ	Basic Model	Non-Contrast or Fabric Contrast 1	Fabric Contrast 2	Arm Cap	Wood Finish	Fire Code	Moisture Barrier
		Glider (Closed Arm)	Non-contrast	4 yd	PG/NC						
	1	• 1 = Back and arms (Fabric Contrast 1) C.O.M. = 3.25 yd	Contrast		PG/FC						
	1 1 2	• 2 = Seat (Fabric Contrast 2) C.O.M. = 1.75 yd									
PRGL											
		Replacement Cover Set	Non-contrast	2.75 yd	PGC/NC						
PRRP		<ul> <li>1 = Back &amp; arms (Fabric Contrast 1)</li> <li>C.O.M. = 2.5 yd</li> </ul>	Contrast		PGC/FC						
		• 2 = Seat (Fabric Contrast 2) C.O.M. = 1									
		yd									
					Δ	ß	Θ	O	<b>(3</b>	()	Θ

#### **HOW TO ORDER**

Indicate the following information on order

- 1. Quantity of each item.
- 2. Model number, including options. See "How To Build a Model Number".
- 3. Any special service required.

Note:  $\bullet$  The  $\square$  indicates that a choice is required.

- $\bullet$  The absence of the  $\square$  indicates that no choice is required.
- Alpha-numeric characters in place of
   indicate that no other alternatives are available.

### **HOW TO BUILD A MODEL NUMBER**

- A Select basic model.
- Select non-contrast or fabric contrast 1.

  Refer to the KI Color Addendum or KI
  Fabrics & Finishes binder.
- Select fabric contrast 2.
  Refer to the KI Color Addendum or KI
  Fabrics & Finishes binder.
- OSelect arm option.

WAC - Wood (standard)

PAC - Black poly (pair); add \$67

Select wood finish color.
Refer to the <u>KI Color Addendum</u> or <u>KI Fabrics & Finishes binder</u>.
For Kensington Maple add upcharge.

Select fire code.

NFR - Compliance to TB 117-2013
FR - Compliance to TB 133
See pricing column for TB133 upcharge.

**G**Select moisture barrier.

NMB - No moisture barrier
MB - Moisture barrier
See pricing column for moisture b

See pricing column for moisture barrier upcharge.

### KENSINGTON MAPLE UPCHARGE

Kensington Maple requires extended leadtimes.

Model

PG/NC \$50 PG/FC \$50





Approx. Packaged Weight	Gra C.C	ade ).M.	Gra C	ade	Gra D	ade	Ε 8	ade & D.L.	Gr F	ade	Gra G	ade	Gr H	ade	Gr I	ade	Gra J	ade	Gr K	ade	ade _eather	ade Leather	TB133 add to price		Moist Barrie add to price	r
90.0#	\$	1757	\$	1935	\$	1993	\$	2053	\$	2091	\$	2169	\$	2420	\$	2524	\$	2736	\$	2943	\$ 3305	\$ 3743	\$	245	\$	106
90.0#		1845		2022		2081		2141		2179		2257		2509		2613		2818		3032	3396	3832		245		106
5.0#	\$	673	\$	717	\$	745	\$	783	\$	818	\$	863	\$	910	\$	953	\$	997	\$	1037	\$ 1101	\$ 1159	\$	245	\$	106
5.0#		763		804		836		873		907		952		997		1041		1086		1124	1191	1246		245		106

#### INFORMATION

#### C.O.M. Requirements

C.O.M. yardage requirements listed above are based on plain goods 54" wide. If less than 54" wide or fabrics requiring matching (stripes, plaids, prints, large patterns), additional yardage will be needed. Consult C.O.M. matrix on the Ordering C.O.M. and C.O.L. page for additional yardage needed. For C.O.M. fabric sent to KI-High Point on multiple rolls, add an additional yard of fabric per roll to the yardage requirements.

#### C.O.L. Requirements

Figure 18 sq. ft. of leather (C.O.L.) for each yard shown (i.e.,  $4.75 \times 18 = 85.5 \text{ sq. ft.}$ ).

#### **Contrasting Upholstery**

When contrasting fabric is chosen, price at highest in-grade.

#### Minimum Fabric/Leather Quantity

Minimum order for fabric is 1 yard. Minimum order for leather is 1 hide (approximately 50 sq. ft).

#### **Moisture Barrier**

Moisture barrier is applied underneath the fabric cover as a means of protecting the foam.

#### California TB133 Fire Safety Code

The above seating products can be manufactured using the appropriate flame-retardant materials and fabric selections for compliance to California Technical Bulletin 133. Please contact KI customer service for fabric compliance. Not available with moisture barrier.

#### Construction

Seat frame constructed of welded structural steel. Back kiln-dried hardwood. Exposed wood of kiln-dried hardwood. The glide motion is suspended on 8 ball bearings. Cushioning of multiple densities of polyure-thane foam and Dacron fiber.

#### **SPECIAL SERVICES**

#### **Special Carton Marking**

With specially marked information

N/C

#### Shipping

Ships assembled unless replacement parts which ship knocked down, FOB High Point, NC 27263, freight prepaid. Freight class 250.

# Perth® II General Information



Perth® II Recliner

Dimensions	
Overall width	30"
Overall depth	34"
Overall height	48"
Seat width	24"
Seat depth	20"
Seat height from floor	21-1/2"
Seat height from footrest	18"
Arm height at front of arm (highest point)	28-1/2"

#### **Tablet Arm Option**



Side-Mounted Articulating Tablet

#### **SPECIFICATIONS**

#### **Complimentary Furniture**

The following lounge collections offer complimentary furniture that creates continuity and a cohesive look throughout a facility. These complimentary pieces can be found in other sections of the price list.

PERTH HEALTHCARE SEATING - Perth Multiple Seating, Guest Seating, LaResta Day Bed (FDS/PE)

#### UPHOLSTERY INFORMATION

#### C.O.M. Fabric

For C.O.M. fabric sent to KI-High Point on multiple rolls, add an additional yard of fabric per roll to the yardage requirement. Multiple rolls have shorter pieces of fabric on them and do not allow nesting and stacking of the fabric to achieve the best yield as is done with one large roll. This results in yardage shortages and requests for additional fabric from the client, which can hold up the order. For each roll that is sent, one yard needs to be added and needs to be added to one of the rolls, not separately.

#### **Fabric Disclaimer**

Fabric will be applied as swatched by the fabric manufacturer. Fabric that is required to be applied differently than is swatched will need a Special Cost Request written specifying the direction the fabric is to be applied. The posted standard lead time will apply to the Special Cost Request.

#### FINISH INFORMATION

#### SPECIAL FINISH MATCHES

KI can match special finish requests at an upcharge of \$70 List per item, up to 12 or a maximum charge of \$847 List per order per color. Special finish requests must be sent to your KI customer service representative.

Upon receipt from KI, the finishing department will prepare a "strike-off" which will be sent to the customer for approval.

The approval form accompanying the strikeoff should be faxed to your KI customer service representative. Upon receipt of the signed approval form, KI will proceed with the order. Disapproved samples may be sent back to KI directly with an explanation of disapproval. A Special Finish Number (SFN) will be assigned to this finish sample for future reference or reorders



#### INFORMATION

**Warranty** Refer to KI Terms & Conditions document or visit ki.com

## Perth® II

#### Recline

			MODEL	NUMBER							
	Features	сом	Basic Model	Non-Contrast or Fabric Contrast 1	Fabric Contrast 2	I.V. Pole	Catheter Attach- ment	Magazine Pouch	Arm Cap	Wood Finish	Approx. Packaged Weight
	Non-Contrast	5.5 yd	PRII/NC								155.0#
	Contrast		PRII/FC								155.0#
1											
2											
0											
PRRL2											
Recliner (Closed Arm)											
• 1 = Back and arms (Fabric Contrast											
1) C.O.M. = 4.5 yd											
• 2 = Seat (Fabric Contrast 2) C.O.M. =											
1.5 yd											
Optional magazine pouch (Fabric											
Contrast 1) C.O.M. = .5 yd											
			<b>A</b>	3	Θ	0	<b>(3</b>	<b>3</b>	Ф	0	

#### **HOW TO ORDER**

Indicate the following information on order form:

- 1. Quantity of each item.
- 2. Model number, including options. See "How To Build a Model Number".
- 3. Any special service required.

Note:  $\bullet$  The  $\square$  indicates that a choice is required.

- $\bullet$  The absence of the  $\square$  indicates that no choice is required.
- Alpha-numeric characters in place of

   □ indicate that no other alternatives
   are available.

### **HOW TO BUILD A MODEL NUMBER**

- A Select basic model.
- ③Select non-contrast or fabric contrast 1. Refer to the <u>KI Color Addendum</u> or <u>KI Fabrics & Finishes binder</u>.
- Select fabric contrast 2.

  Refer to the KI Color Addendum or KI
  Fabrics & Finishes binder.

OSelect I.V. pole (facing).

NS - No pole

LRFIV - Left facing rear; add \$332
RFFIV - Right facing front; add \$332
RRFIV - Right facing rear; add \$332
If optional magazine pouch is specified,
only Left-facing-rear (LRFIV) or No pole
(NS) can be specified.

Select catheter bag attachment hook (facing).

NCA - No catheter attachment

NCA - No catheter attachment
LRCA - Left facing rear; add \$56

RFCA - Right facing front; add \$56 RRCA - Right facing rear; add \$56

If optional I.V. pole is specified, catheter attachment can not be specified in the same location.

Select magazine pouch.

NMR - No magazine pouch RFP - Right side pouch (requires add'l fabric; matches arm); add \$212 Magazine pouch fabric will match arm fabric selection

GSelect armcaps.

WAC - Wood armcaps (pair)

- Black poly (pair); add \$188

Select wood finish color.
Refer to the KI Color Addendum or KI
Fabrics & Finishes binder.





C.O.M. C D C.O.L. F G H I J K L Leather M Leather	r
\$ 4883  \$ 5133  \$ 5196  \$ 5275  \$ 5326  \$ 5431  \$ 5535  \$ 5666  \$ 5927  \$ 6188  \$ 6446  \$ 6968	
4975 5223 5286 5366 5416 5522 5623 5756 6015 6276 6537 7059	

#### **KENSINGTON MAPLE UPCHARGE**

Kensington Maple requires extended leadtimes.
Model

Perth II Recliner; add \$25

#### INFORMATION

Moisture Barrier \$148

#### C.O.M. Requirements

C.O.M. yardage requirements listed above are based on plain goods 54' wide. If less than 54" wide or fabrics requiring matching (stripes, plaids, prints, large patterns), additional yardage will be needed. Consult C.O.M. matrix on the Ordering C.O.M. and C.O.L. page for additional yardage needed. For C.O.M. fabric sent to KI-High Point on multiple rolls, add an additional yard of fabric per roll to the yardage requirements.

#### C.O.L. Requirements

Figure 18 sq. ft. of leather (C.O.L.) for each yard shown (i.e.,  $4.75 \times 18 = 85.5 \text{ sq. ft.}$ ).

#### **Contrasting Upholstery**

When contrasting fabric is chosen, price at highest in-grade.

#### Minimum Fabric/Leather Quantity

Minimum order for fabric is 1 yard. Minimum order for leather is 1 hide (approximately 50 sq. ft).

#### Construction

Wood armcaps constructed of kiln-dried hardwood. Recliner mechanism constructed of flat and tubular steel botted to wood arms at 16 locations. Ottoman mechanism constructed of 14-gauge steel mounted to chair frame. Back shell is 1" hardwood plywood (7 ply), glued and stapled. Seat shell is 1" hardwood plywood (7 ply). Cushioning of multiple densities of polyurethane foam. Seat and back are field replaceable. Ottoman is field replaceable. Soft touch ottoman release and push/pull handles. 5" sealed casters engaged with a foot-actuated central locking/braking caster system.

#### **SPECIAL SERVICES**

#### **Special Carton Marking**

With specially marked information

N/C

#### Shipping

Ships assembled, FOB High Point, NC 27263, freight prepaid. Freight class 250.

## Perth® II

			MODEL NUMBI	R							
	Features	СОМ	Basic Model	Non-Contrast or Fabric Contrast 1	Fabric Contrast 2	I.V. Pole	Catheter Attach- ment	Magazine Pouch	Arm Cap	Wood Finish	Laminate Color
	Right facing	5.5 yd	PRII/NC/RFT/LT	0000							
PRRL2											
Recliner (w/ Laminate Side Articulat- ing Tablet) - Non-contrast											
	Right facing		PRII/FC/RFT/LT								
PRRL2											
Recliner (w/ Laminate Side Articulat- ing Tablet) - Contrast											
<ul> <li>1 = Back, arms and footrest (Fabric Contrast 1) C.O.M. = 4.5 yd</li> <li>2 = Seat (Fabric Contrast 2) C.O.M. = 1.75 yd</li> </ul>											
Optional magazine pouch (Fabric Contrast 1) C.O.M. = .5 yd											
2225. 1, 0.0 10 , 4			•	•	•	O	•	•	Ф	0	0

#### **HOW TO ORDER**

Indicate the following information on order form:

- 1. Quantity of each item.
- 2. Model number, including options. See "How To Build a Model Number".
- 3. Any special service required.

Note: • The  $\square$  indicates that a choice is required.

- $\bullet$  The absence of the  $\square$  indicates that no choice is required.
- · Alpha-numeric characters in place of  $\square$  indicate that no other alternatives are available.

#### **HOW TO BUILD A MODEL NUMBER**

- A Select basic model.
- BSelect non-contrast or fabric contrast 1. Refer to the KI Color Addendum or KI Fabrics & Finishes binder.
- Select fabric contrast 2. Refer to the KI Color Addendum or KI Fabrics & Finishes binder.

DSelect I.V. pole (facing).

- No pole

- Left facing rear; add \$332 RFFIV - Right facing front; add \$332 RRFIV - Right facing rear; add \$332

Left front facing not available with side

If optional magazine pouch is specified, only Left-facing-rear (LRFIV) or No pole (NS) can be specified.

Left facing = right-handed when seated Right facing = left-handed when seated

Select catheter bag attachment hook (facing).

- No catheter attachment LRCA - Left facing rear; add \$56

- Right facing front; add \$56 - Right facing rear; add \$56

Left front facing not available with side tablet. If optional I.V. pole is specified, catheter attachment can not be specified in the same location.

Select magazine pouch.

- No magazine pouch - Right side pouch (requires add'l fabric; matches arm); add \$212 Magazine pouch fabric will match arm fabric selection

GSelect armcaps.

WAC - Wood armcaps (pair)
PAC - Black poly (pair); add \$188

Select wood finish color. Refer to the KI Color Addendum or KI Fabrics & Finishes binder.

Select laminate color.

Refer to the **KI Color Addendum** or **KI Fabrics & Finishes binder**.





Approx. Packaged Weight	Grad C.O.		Grade C	е	Gra D	ıde	Gra E 8 C.0	ė.	Gra F	ade	Gra G	nde	Gra H	ıde	Gra		Gra J	de	Gra K	de	Gra L Le		Gra M L	de .eather
155.0#	\$ 5	5330	\$ 5	578	\$	5643	\$	5721	\$	5772	\$	5878	\$	5979	\$	6111	\$	6371	\$	6631	\$	6892	\$	7414
455.0%	Φ	- 400	Φ -	007	Φ.	F704	_	5040	Φ.	5004	Φ.	5007	Φ.	0000	Φ.	0000	Φ	0.400	Φ.	0704	Φ.	0000	Φ.	7500
155.0#	\$ 5	5420	\$ 5	667	\$	5731	\$	5812	\$	5861	\$	5967	\$	6069	Ъ	6200	Ъ	6462	\$	6721	\$	6983	\$	7502

#### **KENSINGTON MAPLE UPCHARGE**

Kensington Maple requires extended leadtimes. Model

Perth II Recliner; add \$25

#### INFORMATION

Moisture Barrier \$148

#### C.O.M. Requirements

C.O.M. yardage requirements listed above are based on plain goods 54" wide. If less than 54" wide or fabrics requiring matching (stripes, plaids, prints, large patterns), additional yardage will be needed. Consult C.O.M. matrix on the Ordering C.O.M. and C.O.L. page for additional yardage needed. For C.O.M. fabric sent to KI-High Point on multiple rolls, add an additional yard of fabric per roll to the yardage requirements.

#### C.O.L. Requirements

Figure 18 sq. ft. of leather (C.O.L.) for each yard shown (i.e.,  $4.75 \times 18 = 85.5 \text{ sq. ft.}$ ).

#### **Contrasting Upholstery**

When contrasting fabric is chosen, price at highest in-grade.

#### Minimum Fabric/Leather Quantity

Minimum order for fabric is 1 yard. Minimum order for leather is 1 hide (approximately 50 sq. ft).

#### Construction

Wood armcaps constructed of kiln-dried hardwood. Recliner mechanism constructed of flat and tubular steel botted to wood arms at 16 locations. Ottoman mechanism constructed of 14-gauge steel mounted to chair frame. Back shell is 1" hardwood plywood (7 ply), glued and stapled. Seat shell is 1" hardwood plywood (7 ply). Cushioning of multiple densities of polyurethane foam. Seat and back are field replaceable. Ottoman is field replaceable. Soft touch ottoman release and push/pull handles. 5" sealed casters engaged with a foot-actuated central locking/braking caster system.

#### **SPECIAL SERVICES**

#### **Special Carton Marking**

With specially marked information

N/C

#### Shipping

Ships assembled, FOB High Point, NC 27263, freight prepaid. Freight class 250.

			MODEL NUMBE	R							
	Features	СОМ	Basic Model	Non-Contrast or Fabric Contrast 1	Fabric Contrast 2	I.V. Pole	Catheter Attach- ment	Magazine Pouch	Arm Cap	Wood Finish	Veneer Color
	Right facing	5.5 yd	PRII/NC/RFT/VT								
PRRL2											
Recliner (w/ Veneer Side Articulating Tablet) - Non-contrast											
	Right facing		PRII/FC/RFT/VT								
PRRL2											
Recliner (w/ Veneer Side Articulating Tablet) - Contrast											
<ul> <li>1 = Back, arms and footrest (Fabric Contrast 1) C.O.M. = 4.5 yd</li> <li>2 = Seat (Fabric Contrast 2) C.O.M. = 1.75 yd</li> </ul>											
1.70 yu											
Optional magazine pouch (Fabric Contrast 1) C.O.M. = .5 yd											
			•	3	Θ	O	<b>(3</b>	•	Θ	0	0

#### **HOW TO ORDER**

Indicate the following information on order form:

- 1. Quantity of each item.
- 2. Model number, including options. See "How To Build a Model Number".
- 3. Any special service required.

Note: • The  $\square$  indicates that a choice is required.

- $\bullet$  The absence of the  $\square$  indicates that no choice is required.
- · Alpha-numeric characters in place of  $\square$  indicate that no other alternatives are available.

#### **HOW TO BUILD A MODEL NUMBER**

- A Select basic model.
- BSelect non-contrast or fabric contrast 1. Refer to the KI Color Addendum or KI Fabrics & Finishes binder.
- Select fabric contrast 2. Refer to the KI Color Addendum or KI Fabrics & Finishes binder.

DSelect I.V. pole (facing).

- No pole

- Left facing rear; add \$332 RFFIV - Right facing front; add \$332

RRFIV - Right facing rear; add \$332 Left front facing not available with side

If optional magazine pouch is specified, only Left-facing-rear (LRFIV) or No pole (NS) can be specified.

Left facing = right-handed when seated Right facing = left-handed when seated Select catheter bag attachment hook

(facing). - No catheter attachment LRCA - Left facing rear; add \$56 - Right facing front; add \$56

- Right facing rear; add \$56 Left front facing not available with side tablet. If optional I.V. pole is specified,

catheter attachment can not be specified in the same location.

Select magazine pouch.

- No magazine pouch - Right side pouch (requires add'l fabric; matches arm); add \$212 Magazine pouch fabric will match arm fabric selection

GSelect armcaps.

WAC - Wood armcaps (pair)
PAC - Black poly (pair); add \$188

Select wood finish color. Refer to the KI Color Addendum or KI Fabrics & Finishes binder.

Select veneer color.

Refer to the **KI Color Addendum** or **KI Fabrics & Finishes binder**.





Approx. Packaged Weight	Grade C.O.M.	Grade C	Grade D	Grade E & C.O.L.	Grade F	Grade G	Grade H	Grade I	Grade J	Grade K	Grade L Leather	Grade M Leather
155.0#	\$ 5330	\$ 5578	\$ 5643	\$ 5721	\$ 5772	\$ 5878	\$ 5979	\$ 6111	\$ 6371	\$ 6631	\$ 6892	\$ 7414
155.0#	\$ 5420	\$ 5667	\$ 5731	\$ 5812	\$ 5861	\$ 5967	\$ 6069	\$ 6200	\$ 6462	\$ 6721	\$ 6983	\$ 7502

#### **KENSINGTON MAPLE UPCHARGE**

Kensington Maple requires extended leadtimes. Model

Perth II Recliner; add \$25

#### INFORMATION

Moisture Barrier \$148

#### C.O.M. Requirements

C.O.M. yardage requirements listed above are based on plain goods 54' wide. If less than 54" wide or fabrics requiring matching (stripes, plaids, prints, large patterns), additional yardage will be needed. Consult C.O.M. matrix on the Ordering C.O.M. and C.O.L. page for additional yardage needed. For C.O.M. fabric sent to KI-High Point on multiple rolls, add an additional yard of fabric per roll to the yardage requirements.

#### C.O.L. Requirements

Figure 18 sq. ft. of leather (C.O.L.) for each yard shown (i.e.,  $4.75 \times 18 = 85.5 \text{ sq. ft.}$ ).

#### **Contrasting Upholstery**

When contrasting fabric is chosen, price at highest in-grade.

#### Minimum Fabric/Leather Quantity

Minimum order for fabric is 1 yard. Minimum order for leather is 1 hide (approximately 50 sq. ft).

#### Construction

Wood armcaps constructed of kiln-dried hardwood. Recliner mechanism constructed of flat and tubular steel botted to wood arms at 16 locations. Ottoman mechanism constructed of 14-gauge steel mounted to chair frame. Back shell is 1" hardwood plywood (7 ply), glued and stapled. Seat shell is 1" hardwood plywood (7 ply). Cushioning of multiple densities of polyurethane foam. Seat and back are field replaceable. Ottoman is field replaceable. Soft touch ottoman release and push/pull handles. 5" sealed casters engaged with a foot-actuated central locking/braking caster system.

#### **SPECIAL SERVICES**

#### **Special Carton Marking**

With specially marked information

N/C

#### Shipping

Ships assembled, FOB High Point, NC 27263, freight prepaid. Freight class 250.

## Perth® II

Recliner Replacement Parts

			MODEL N	UMBER				
	MODEL	СОМ	Basic Model	Non-Contrast or Fabric Contrast 1	Moisture Barrier	Approx. Packaged Weight	Grade C.O.M.	Grade C
	Replacement Back	2 yd	PRR2BK			40.0#	\$ 1024	\$ 1113
PRRP2								
	Replacement Seat	1 yd	PRR2ST			5.0#	\$ 393	\$ 439
PRRP2								
	Replacement Ottoman	.5 yd	PRR2FT			5.0#	\$ 398	\$ 420
PRRP2								

#### **(** 0

Θ

#### **HOW TO ORDER**

Indicate the following information on order

- 1. Quantity of each item.
- Model number, including options. See
   "How To Build a Model Number".
- 3. Any special service required.

Note:  $\bullet$  The  $\square$  indicates that a choice is required.

- $\bullet$  The absence of the  $\square$  indicates that no choice is required.
- · Alpha-numeric characters in place of  $\hfill\Box$  indicate that no other alternatives are available.

### **HOW TO BUILD A MODEL NUMBER**

- A Select basic model.
- **B**Select non-contrast or fabric contrast 1. Refer to the <u>KI Color Addendum</u> or <u>KI</u> <u>Fabrics & Finishes binder</u>.
- Select moisture barrier.

NMB - No moisture barrier
MB - Moisture barrier - Moisture barrier

See pricing column for moisture barrier upcharge.





Grade D	Grade E & C.O.L.	Grade F	Grade G	Grade H	Grade I	Grade J	Grade K	Grade L Leather	Grade M Leather	Moisture Barrier add to list price
\$ 1139	\$ 1166	\$ 1184	\$ 1223	\$ 1260	\$ 1307	\$ 1402	\$ 1499	\$ 1591	\$ 1783	\$ 102
\$ 450	\$ 466	\$ 474	\$ 495	\$ 511	\$ 537	\$ 584	\$ 630	\$ 679	\$ 773	\$ 39
\$ 426	\$ 434	\$ 438	\$ 448	\$ 456	\$ 469	\$ 492	\$ 514	\$ 540	\$ 589	\$ 39

#### INFORMATION

#### C.O.M. Requirements

C.O.M. yardage requirements listed above are based on plain goods 54\* wide. If less than 54\* wide or fabrics requiring matching (stripes, plaids, prints, large patterns), additional yardage will be needed. Consult C.O.M. matrix on the Ordering C.O.M. and C.O.L. page for additional yardage needed. For C.O.M. fabric sent to KI-High Point on multiple rolls, add an additional yard of fabric per roll to the yardage requirements.

#### $\hbox{C.O.L. Requirements}$

Figure 18 sq. ft. of leather (C.O.L.) for each yard shown (i.e., 4.75 x 18 = 85.5 sq. ft.).

#### **Contrasting Upholstery**

When contrasting fabric is chosen, price at highest in-grade.

#### **SPECIAL SERVICES**

#### **Special Carton Marking**

With specially marked information

N/C

#### Shipping

Ships assembled, FOB High Point, NC 27263, freight prepaid. Freight class 250.

## Rose<sup>™</sup> Seating

General Information





	Sled Base Low	Sled Base Mid	Sled Base High	4-Leg Low	4-Leg Mid
Features	•	•	•	•	•
Flex Motion	•	•	•	•	•
Moisture barrier option	•	•	•	•	•
Ottoman	•	•	•	•	•
Rear tilt wheels	•	•	•	•	•
Removable upholstery	•	•	•	•	•
Ventilated mesh	•	•	•	•	•
Headrest	•	•	•	•	•
General Dimensions					
Width	24-1/2"	24-1/2"	24-1/2"	24-1/2"	24-1/2"
Depth	26"	26"	26"	26"	26"
Height	33"	43-1/2"	49"	33"	43-1/2"
Arm height	26"	26"	26"	26"	26"
Seat width	21"	21"	21"	21"	21"
Seat depth	18"	18"	18"	18"	18"
Seat height	18"	18"	18"	18"	18"
Height-seat to top of back	18"	27"	31"	18"	27"







00-Style

04-Style

05-Style

#### **SPECIFICATIONS**

#### Seat/Back Structural Frame

Constructed of a 1-1/2"W x 1/4" thick hot-formed truck-grade, alloy-spring steel. Front cantilevered from base mounting for rearward deflection. Frame allows the user to lean into well-developed lumbar support without lifting feet off the floor, thereby eliminating under-thigh pressure and compromised circulation. Frame allows for a unified wave-like resilient rocking motion with a flat-bottomed chair base and no moving parts.

#### Coatings/Wood Finishes

Metal finishes are electrostatically-applied epoxy powder coating. Wood finishes are catalyzed lacquer over natural wood.

#### Base

Metal base is 14-gauge 1-1/4" diameter round, electric-welded steel tubing.

### Glides

Glides are nylon and non-marring. Front anti-tip glides, on sled base version only, are injection molded clear surlyn.

#### Wheels

Non-marring nylon rear tilt wheels mounted off the floor to engage only when chair is tilted backwards for relocation.

#### Arms

1-1/4" diameter, 14-gauge steel tubing covered with a mechanically-fastened polyurethane armcap.

#### **Upholstery Style Description**

Available in three different upholstery styles. Mesh slings are available in a coordinated series of mesh colors, KI and Pallas fabrics.

#### 00-Style - Open Mesh with Fabric or Vinyl Side Trim

The perfect solution where hygiene and cleanability are paramount. The mesh sling specified with vinyl side trim allows for the

use of all types of healthcare cleaning agents including bleach and steam. Mesh slings are also CAL 133 compliant.

#### 04-Style - Velcro-Removable Padded Upholstery on Back Only with Mesh Seat

A removable padded upholstery cover for the back of the chair offers the flexibility of having a full upholstered back while retaining the hygienic and cleaning benefits of the mesh seat. The back can be removed for easy cleaning and replacement or to reveal the all-mesh sling underneath.

#### 05-Style - Velcro-Removable Padded Upholstery on Seat and Back

Provides the flexibility of having either fully upholstered seat and back covers or, by removing one or both, exposing the fully functional "00" style mesh sling chair underneath. The "05" velcro-affixed covers also allow for easy cleaning and replacement of upholstery



#### 4-Leg High

Facilities	
Features	•
Flex Motion	•
Moisture barrier option	•
Ottoman	•
Rear tilt wheels	•
Removable upholstery	•
Ventilated mesh	•
Headrest	•
General Dimensions	
Width	24-1/2"
Depth	26"
Height	49"
Arm height	26"
Seat width	21"
Seat depth	18"
Seat height	18"
Height-seat to top of back	31"

#### INFORMATION

**Warranty**Refer to KI Terms & Conditions document or visit ki.com

## Rose<sup>™</sup> Seating

Sled Base Chair

			MODEL	MUNADE	·n					
			Basic	Frame	Seat/Back	Upholstery Side Trim	Removable Cover Uph	Headrest	Fire	Moisture
	MODEL	Features	Model	Color	Mesh Color	Color	Color	Color	Code	Barrier
	Mesh Seat and Back with Trim	Low back	RSL00							
		Mid back	RSM00							
		High back	RSH00							
RSM2			5010:							
	Removable Padded Upholstery Back with Mesh Seat and Trim	Low back	RSL04							
	Mesh Seat and Trim	Mid back	RSM04							
		High back	RSH04							
RSM2										
TIONIZ	Removable Padded Seat and Back Uphol-	Low back	RSL05							
$\overline{\Box}$	stery with Trim	Mid back	RSM05							
(( )(	•	High back	RSH05							
		gii buok	7101100							
<b>&gt;</b>										
RSM2										
			A	<b>3</b>	Θ	• •	•	<b>3</b>	О	•
			•	•	•	•	•	•		•

#### HOW TO ORDER

Indicate the following information on order form:

- 1. Quantity of each item.
- Model number, including options. See
   "How To Build a Model Number".
- 3. Any special service required.

Note:  $\bullet$  The  $\square$  indicates that a choice is required.

- $\bullet$  The absence of the  $\square$  indicates that no choice is required.
- Alpha-numeric characters in place of

   indicate that no other alternatives are available.

### **HOW TO BUILD A MODEL NUMBER**

- A Select basic model.
- ③Select metal frame color.

  Refer to the KI Color Addendum or KI
  Fabrics & Finishes binder.
- Select seat/back mesh color.
  Refer to the KI Color Addendum or KI
  Fabrics & Finishes binder.
- ② Select side trim upholstery color.
  Refer to the KI Color Addendum or KI Fabrics & Finishes binder.
  If mesh or removable upholstery was specified, vinyl or fabric trim must be selected.
- Select removable cover upholstery color. Refer to the <u>KI Color Addendum</u> or <u>KI Fabrics & Finishes binder</u>.
- Select headrest upholstery color.

GSelect fire code.

NFR - Compliance to TB 117-2013
FR - Compliance to TB 133

See pricing column for TB133 upcharge.

Select moisture barrier.

NOM - No moisture barrier

WMB - Yes moisture barrier; add \$77 Upcharge applies to Model 05 style only.



# Rose<sup>™</sup> Seating Sled Base Chair

	Approx. Packaged Weight	Delivered Pricing Fabric Grade 1 & C.O.M.	2	Delivered Pricing Fabric Grade 3	Delivered Pricing C.O.V.	Delivered Pricing Vinyl Group 2	Delivered Pricing Pallas Fabric Group P0	Delivered Pricing Pallas Fabric Group P1	Delivered Pricing Pallas Fabric Group P2	Delivered Pricing Pallas Fabric Group P3	Delivered Pricing Pallas Fabric Group P4	TB133 add to list price
	30.0#	\$ 1398	\$ 1411	\$ 1427	\$ 1398	\$ 1427	\$ 1420	\$ 1458	\$ 1489	\$ 1519	\$ 1548	\$ 39
	31.0#	1416	1432	1447	1416	1447	1442	1481	1511	1539	1570	39
	32.0#	1418	1433	1449	1418	1449	1443	1482	1512	1540	1571	39
	31.0#	\$ 1612	\$ 1628	\$ 1642	\$ 1612	\$ 1642	\$ 1635	\$ 1674	\$ 1705	\$ 1735	\$ 1763	\$ 184
	32.0#	1635	1649	1665	1635	1665	1659	1698	1728	1758	1786	212
	33.0#	1645	1661	1677	1645	1677	1670	1708	1739	1768	1798	223
-	32.0#	\$ 1896	\$ 1910	\$ 1926	\$ 1896	\$ 1926	\$ 1919	\$ 1958	\$ 1990	\$ 2018	\$ 2048	\$ 285
	33.0#	1917	1932	1947	1917	1947	1941	1980	2010	2040	2067	312
	34.0#	1920	1936	1951	1920	1951	1946	1985	2014	2043	2071	323

#### **UPHOLSTERY INFORMATION**

#### C.O.M. Trim Calculation

C.O.M. requirement for 00, 04 & 05 styles is 2 yards per 2 chairs. For complete information on ordering C.O.M., see "Ordering C.O.M., C.O.V. and C.O.L." section.

#### C.O.M. Cover Upholstery

C.O.M. requirement for 04 style is 1 yard and for 05 style 2 yards. For complete information on ordering C.O.M., see "Ordering C.O.M., C.O.V. and C.O.L." section.

#### Note:

Combine C.O.M. Trim and C.O.M. Covers columns when calculating overall C.O.M. requirements.

#### California TB133 Fire Safety Code

The above seating products can be manufactured using the appropriate flame-retardant materials and fabric selections for compliance to California Technical Bulletin 133. Please contact KI customer service for fabric compliance. Not available with moisture barrier.

#### **SPECIAL SERVICES**

#### **Special Carton Marking**

With specially marked information

N/C

#### Shipping

Ships **assembled, FOB Bonduel, WI 54107, freight prepaid.** Freight class 250.

## Rose<sup>™</sup> Seating

4-Leg Metal Chair

			MODEL	NUMBE	R						
	MODEL	Features	Basic Model	Frame Color	Seat/Back Mesh Color	Upholstery Side Trim Color	Removable Cover Uph Color	Headrest Color	Fire Code	Moisture Barrier	
	Mesh Seat and Back with Trim	Low back	RVL00								
		Mid back	RVM00								
		High back	RVH00								
RSM2											
	Removable Padded Upholstery Back with	Low back	RVL04								
	Mesh Seat and Trim	Mid back	RVM04								
		High back	RVH04								
RSM2											
	Removable Padded Seat and Back Uphol-	Low back	RVL05								
	stery with Trim	Mid back	RVM05								
		High back	RVH05								
RSM2											
			<b>A</b>	3	Θ	O	•	•	Ф	0	

#### HOW TO ORDER

Indicate the following information on order form:

- 1. Quantity of each item.
- 2. Model number, including options. See "How To Build a Model Number".
- 3. Any special service required.

Note:  $\bullet$  The  $\square$  indicates that a choice is required.

- $\bullet$  The absence of the  $\square$  indicates that no choice is required.
- Alpha-numeric characters in place of

   □ indicate that no other alternatives
   are available.

### **HOW TO BUILD A MODEL NUMBER**

- A Select basic model.
- ③Select metal frame color.

  Refer to the KI Color Addendum or KI
  Fabrics & Finishes binder.
- Select seat/back mesh color.
  Refer to the KI Color Addendum or KI
  Fabrics & Finishes binder.
- ② Select side trim upholstery color.
  Refer to the KI Color Addendum or KI Fabrics & Finishes binder.
  If mesh or removable upholstery was specified, vinyl or fabric trim must be selected.
- Select removable cover upholstery color. Refer to the <u>KI Color Addendum</u> or <u>KI Fabrics & Finishes binder</u>.
- Select headrest upholstery color.

GSelect fire code.

NFR - Compliance to TB 117-2013
FR - Compliance to TB 133

See pricing column for TB133 upcharge.

Select moisture barrier.

NOM - No moisture barrier

WMB - Yes moisture barrier; add \$77
Upcharge applies to Model 05 style only.



# Rose<sup>™</sup> Seating 4-Leg Metal Chair

Approx. Packaged Weight	Delivered Pricing Fabric Grade 1 & C.O.M.	Delivered Pricing Fabric Grade 2	Delivered Pricing Fabric Grade 3	Delivered Pricing C.O.V.	Delivered Pricing Vinyl Group 2	Delivered Pricing Pallas Fabric Group P0	Delivered Pricing Pallas Fabric Group P1	Delivered Pricing Pallas Fabric Group P2	Delivered Pricing Pallas Fabric Group P3	Delivered Pricing Pallas Fabric Group P4	TB133 add to list price
31.0#	\$ 1385	\$ 1401	\$ 1415	\$ 1385	\$ 1415	\$ 1410	\$ 1449	\$ 1479	\$ 1509	\$ 1537	\$ 39
32.0#	1405	1419	1435	1405	1435	1429	1469	1497	1527	1555	39
33.0#	1407	1422	1437	1407	1437	1433	1472	1500	1530	1557	39
00.0π	1407	1722	1401	1407	1407	1400	1412	1300	1000	1557	00
22.0#	\$ 1589	\$ 1602	\$ 1620	\$ 1589	\$ 1620	\$ 1613	\$ 1652	\$ 1683	\$ 1712	\$ 1740	\$ 184
32.0#		•		•		•	•		•		
33.0#	1624	1637	1655	1624	1655	1647	1686	1717	1745	1775	212
34.0#	1626	1639	1657	1626	1657	1650	1688	1719	1749	1777	223
33.0#	\$ 1896	\$ 1910	\$ 1926	\$ 1896	\$ 1926	\$ 1919	\$ 1958	\$ 1990	\$ 2018	\$ 2048	\$ 285
34.0#	1917	1932	1947	1917	1947	1941	1980	2010	2040	2067	312
35.0#	1919	1935	1950	1919	1950	1944	1982	2012	2042	2070	323

#### **UPHOLSTERY INFORMATION**

#### C.O.M. Trim Calculation

C.O.M. requirement for 00, 04 & 05 styles is 2 yards per 2 chairs. For complete information on ordering C.O.M., see "Ordering C.O.M., C.O.V. and C.O.L." section.

#### C.O.M. Cover Upholstery

C.O.M. requirement for 04 style is 1 yard and for 05 style 2 yards. For complete information on ordering C.O.M., see "Ordering C.O.M., C.O.V. and C.O.L." section.

#### Note:

Combine C.O.M. Trim and C.O.M. Covers columns when calculating overall C.O.M. requirements.

#### California TB133 Fire Safety Code

The above seating products can be manufactured using the appropriate flame-retardant materials and fabric selections for compliance to California Technical Bulletin 133. Please contact KI customer service for fabric compliance. Not available with moisture barrier.

#### **SPECIAL SERVICES**

#### **Special Carton Marking**

With specially marked information

N/C

#### Shipping

Ships assembled, FOB Bonduel, WI 54107, freight prepaid. Freight class 250.

## Rose<sup>™</sup> Seating

Accessories/Options

			MODEL NUMBER						
	MODEL	Features	Basic Model	Upholstery Color	Fire Code	Moisture Barrier	Approx. Packaged Weight	Delivered Pricing Fabric Grade 1 & C.O.M.	
	Removable Back Cover	Low back	RB2L				1.0#	\$ 389	
RRBS		Mid back	RB2M				1.0#	393	
		High back	RB2H				1.0#	394	
	Removable Seat Cover		RSC2				1.0#	\$ 407	
RRBS									
			A	<b>3</b>	Θ	<b>O</b>			

#### **HOW TO ORDER**

Indicate the following information on order form:

- 1. Quantity of each item.
- Model number, including options. See
   "How To Build a Model Number".
- 3. Any special service required.

Note:  $\bullet$  The  $\square$  indicates that a choice is required.

- $\bullet$  The absence of the  $\square$  indicates that no choice is required.
- Alpha-numeric characters in place of

   indicate that no other alternatives are available.

### **HOW TO BUILD A MODEL NUMBER**

- A Select basic model.
- Select upholstery grade/color.
  Refer to the <u>KI Color Addendum</u> or <u>KI Fabrics & Finishes binder</u>.
- Select fire code.

NFR - Compliance to TB 117-2013
FR - Compliance to TB 133
See pricing column for TB133 upcharge.

• Select moisture barrier.

NOM - No moisture barrier

WMB - Yes moisture barrier; add \$38

Moisture barrier available on seat cover only.



# Rose<sup>™</sup> Seating Accessories/Options

	Delivered Pricing Fabric Grade 2	Delivered Pricing Fabric Grade 3	Delivered Pricing C.O.V.	Delivered Pricing Vinyl Group 2	Delivered Pricing Pallas Fabric Group P0	Delivered Pricing Pallas Fabric Group P1	Delivered Pricing Pallas Fabric Group P2	Delivered Pricing Pallas Fabric Group P3	Delivered Pricing Pallas Fabric Group P4	TB133 add to list price
	\$ 403	\$ 419	\$ 389	\$ 419	\$ 413	\$ 453	\$ 481	\$ 511	\$ 542	\$ 110
	406	422	393	422	417	456	485	515	545	110
	407	423	394	423	418	457	487	516	546	110
•	\$ 422	\$ 438	\$ 407	\$ 438	\$ 433	\$ 471	\$ 503	\$ 530	\$ 560	\$ 110

#### **UPHOLSTERY INFORMATION**

#### **COM Upholstery**

C.O.M. requirement for removable back and seat cover is 1 yard each. For complete information on ordering C.O.M., see "Ordering C.O.M., C.O.V. and C.O.L." section.

#### California TB133 Fire Safety Code

The above seating products can be manufactured using the appropriate flame-retardant materials and fabric selections for compliance to California Technical Bulletin 133. Please contact KI customer service for fabric compliance. Not available with moisture barrier.

#### **SPECIAL SERVICES**

#### **Special Carton Marking**

With specially marked information

N/C

#### Shipping

Ships assembled, FOB Bonduel, WI 54107, freight prepaid. Freight class 92.5.

## Soltice® General Information



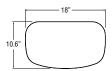




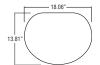


	Lounge Sleeper (Armless)	Lounge Sleeper (Closed Arm)	Loveseat Sleeper (Armless)	Loveseat Sleeper (Closed Arm)	Recliner	Patient Chair (Open Arm)
General Dimensions						
Seat width	27-1/4"	27-1/4"	54-1/2"	54-1/2"	23-3/4"	22"
Seat depth	19-3/4"	19-3/4"	19-3/4"	19-3/4"	21"	19"
Seat height	17"	17"	17"	17"	18-3/4"	19"
Arm width	4-1/4"	2"	4-1/4"	2"		2"
Arm height		25-1/4"		25-1/4"	25-1/2"	27"
Back height from seat	17"	17"	17"	17"		
Sleep surface width	27-1/4"	27-1/4"	54-1/2"	54-1/2"		
Sleep surface depth	77"	77"	77"	77"		
Overall Dimensions						
Width	35-3/4"	32-1/4"	63"	60-1/2"	29"	26"
Depth	37-1/2"	37-1/2"	37-1/2"	37-1/2"	37-3/4"	29-1/4"
Height	34"	34"	34"	34"	45-3/4"	47-3/4"
Depth in sleep position	82-1/2"	82-1/2"	82-1/2"	82-1/2"		

#### **Tablet Arm Options**



Top-Mounted Articulating Revolving Tablet



Side-Mounted Articulating Fold-Down Tablet

#### **SPECIFICATIONS**

#### **Complimentary Furniture**

The following lounge collections offer complimentary furniture that creates continuity and a cohesive look throughout a facility. These complimentary pieces can be found in other sections of the KI price list.

SOLTICE HEALTHCARE SEATING - Soltice® Multiple Seating, Soltice® Guest Seating, Soltice® Lounge Seating, LaResta® Day Bed (FSD/SL)

#### **UPHOLSTERY INFORMATION**

#### C.O.M. Fabric

For C.O.M. fabric sent to KI-High Point on multiple rolls, add an additional yard of fabric per roll to the yardage requirements. Multiple rolls have shorter pieces of fabric on them and do not allow nesting and stacking of the fabric to achieve the best yield as is done with one large roll. This results in yardage shortages and requests for additional fabric from the client, which can hold up the order. For each roll that is sent, one yard needs to be added and needs to be added to one of the rolls, not separately.

#### **Fabric Disclaimer**

Fabric will be applied as swatched by the fabric manufacturer. Fabric that is required to be applied differently than is swatched will need a Special Cost Request written specifying the direction the fabric is to be applied. The posted standard lead time will apply to the Special Cost Request.

#### FINISH INFORMATION

#### **SPECIAL FINISH MATCHES**

KI can match special finish requests at an upcharge of \$70 List per item, up to 12 or a maximum charge of \$847 List per order per color. Special finish requests must be sent to your KI customer service representative.

Upon receipt from KI, the finishing department will prepare a "strike-off" which will be sent to the customer for approval.

The approval form accompanying the strikeoff should be faxed to your KI customer service representative. Upon receipt of the signed approval form, KI will proceed with the order. Disapproved samples may be sent back to KI directly with an explanation of disapproval. A Special Finish Number (SFN) will be assigned to this finish sample for future reference or reorders

















	Patient Chair (Closed Arm)	Motion Patient Chair (Closed Arm)	Bariatric Chair (Closed Arm)	Bariatric Chair (Open Arm)	Glider (Open Arm)	Glider (Closed Arm)
General Dimensions						
Seat width	21-1/2"	23"	30"	29-1/2"	22"	21-1/2"
Seat depth	19"	19-1/2"	18-3/4"	18-3/4"	19"	19"
Seat height	19"	19-1/2"	19"	19"	19"	19"
Arm width	2"	2"	2"	2"		
Arm height	27"	27"	27"	27"	27"	27"
Maximum glide range					16"	16"
Maximum distance from wall					9"	9"
Overall Dimensions						
Width	26"	28"	34-1/2"	34-1/2"	26"	26"
Depth	29-1/4"	29-1/2"	28"	28"	35"	35"
Height	47-3/4"	43-1/2"	32"	32"	47-3/4"	47-3/4"

#### INFORMATION

**Warranty** Refer to KI Terms & Conditions document or visit ki.com

			MODEL	NUMBER							
	Features	СОМ	Basic Model	Non-Contrast or Fabric Contrast 1	Fabric Contrast 2	Pull Color	Arm Cap	Wood Finish	Fire Code	Moisture Barrier	Approx. Packaged Weight
	Non-contrast	6.75 yd	SLS/NC								195.0#
1 1 2 1 2	Contrast		SLS/FC								195.0#
SOLLS  Lounge Sleeper - No Arm											
•											
1 = Seat and back/sleep surface (Fabric Contrast 1) C.O.M. = 3.75 yd     2 = Arms and frame (Fabric Contrast 2) C.O.M. = 3.25 yd											
	Non-contrast	8.75 yd	SLSP/NC								220.0#
	Contrast		SLSP/FC								220.0#
SOLLS Lounge Sleeper - Closed Arm											
• 1 = Seat and back/sleep surface (Fabric Contrast 1) C.O.M. = 3.75 yd											
• 2 = Arms and frame (Fabric Contrast 2) C.O.M. = 5 yd											
	No arm	3.75 yd	SLSC								25.0#
SORP	Closed arm	3.75 yd	SLSPC								25.0#
Lounge Sleeper Replacement Seat & Back Cushions											
			A	ß	•	0	<b>3</b>	•	0	0	

#### **HOW TO ORDER**

Indicate the following information on order

- 1. Quantity of each item.
- 2. Model number, including options. See "How To Build a Model Number".
- 3. Any special service required.

Note: • The  $\square$  indicates that a choice is required.

- $\bullet$  The absence of the  $\square$  indicates that no choice is required.
- · Alpha-numeric characters in place of  $\square$  indicate that no other alternatives are available.

#### **HOW TO BUILD A MODEL NUMBER**

- A Select basic model.
- BSelect non-contrast or fabric contrast 1. Refer to the KI Color Addendum or KI Fabrics & Finishes binder.
- Select fabric contrast 2. Refer to the KI Color Addendum or KI Fabrics & Finishes binder.
- Select pull handle color. Refer to the KI Color Addendum or KI Fabrics & Finishes binder.
- Select arm option.

- Wood armcaps (pair) - Black poly (pair); add \$179

Select wood finish color. Refer to the  $\underline{\text{KI Color Addendum}}$  or  $\underline{\text{KI}}$ Fabrics & Finishes binder. For Kensington Maple add upcharge.

GSelect fire code.

- Compliance to TB 117-2013 - Compliance to TB 133 See pricing column for TB133 upcharge.

Select moisture barrier.

NMB - No moisture barrier - Moisture barrier See pricing column for moisture barrier

#### **KENSINGTON MAPLE UPCHARGE**

Kensington Maple requires extended leadtimes. Model SLS/NC \$45 SLS/FC \$45 SLSS/LFS/NC \$45 SLSS/RGS/NC \$45 SLSS/DS/NC \$45 SLSS/LFS/FC \$45 SLSS/RFS/FC \$45 SLSS/DS/FC \$45 SLSP/NC \$37 SLSP/FC \$37 SLSSP/LFS/NC \$37 SLSSP/RFS/NC \$37 SLSSP/DS/NC \$37 SLSSP/LFS/FC \$37 SLSSP/RFS/FC

\$37

\$37

SLSSP/DS/FC





Gra C.O		Gra C		Gra D	ade	Gra E & C.0		F	ade	Gra G	nde	Gr: H	ade	Gra I		Gra J	ade	Gra K	ade	ade Leather	ade Leather	TB133 add to price		Moist Barrie add to price	r
	3235		3495	\$	3565	\$	3650	\$	3704	\$	3817	\$	3925	\$	4064	\$	4342	\$	4619	\$ 4899	\$ 5452	\$	378	\$	138
	3293		3553		3623		3706		3763		3874		3986		4122		4400		4678	4956	5511		378		138
	4056		4377	\$	4462	\$	4564	\$	4633	\$	4769	\$	4905	\$	5073	\$	5412	\$	5751	\$ 6091	\$ 6772	\$	432	\$	138
	4116		4435		4518		4621		4690		4826		4962		5129		5471		5807	6149	6829		432		138
\$	733	\$	833	\$	912	\$	1000	\$	1071		1193	\$	1312	\$	1562	\$	1864	\$	2177	\$ 2483	\$ 3471	\$	151	\$	182
	733		833		912		1000		1071		1193		1312		1562		1864		2177	2483	3471		151		182

#### INFORMATION

#### C.O.M. Requirements

C.O.M. yardage requirements listed above are based on plain goods 54" wide. If less than 54" wide or fabrics requiring matching (stripes, plaids, prints, large patterns), additional yardage will be needed. Consult C.O.M. matrix on the Ordering C.O.M. and C.O.L. page for additional yardage needed. For C.O.M. fabric sent to KI-High Point on multiple rolls, add an additional yard of fabric per roll to the yardage requirements.

#### C.O.L. Requirements

Figure 18 sq. ft. of leather (C.O.L.) for each yard shown (i.e.,  $4.75 \times 18 = 85.5 \text{ sq. ft.}$ ).

#### **Contrasting Upholstery**

When contrasting fabric is chosen, price at highest in-grade.

#### Minimum Fabric/Leather Quantity

Minimum order for fabric is 1 yard. Minimum order for leather is 1 hide (approximately 50 sq. ft).

#### **Moisture Barrier**

Moisture barrier is applied underneath the fabric cover as a means of protecting the foam. Not available with TB133.

#### California TB133 Fire Safety Code

The above seating products can be manufactured using the appropriate flame-retardant materials and fabric selections for compliance to California Technical Bulletin 133. Please contact KI customer service for fabric compliance. Not available with moisture barrier.

#### Construction

Seat and back frame constructed of welded structural steel. Arms constructed from kiln-dried hardwood. Arms are not field replaceable. Cushions constructed of multiple densities of polyurethane foam. Storage box constructed of laminated plywood, black paint standard.

#### **Options**

SLS - comes standard with casters. Casters, front (locking/swivel) and rear (swivel).

#### **SPECIAL SERVICES**

#### **Special Carton Marking**

With specially marked information

N/C

#### Shipping

Ships assembled, FOB High Point, NC 27263, freight prepaid. Freight class 125.



			MODEL NUM	IBER						
	Features	СОМ	Basic Model	Non-Contrast or Fabric Contrast 1	Fabric Contrast 2	Pull Color	Wood Finish	Fire Code	Moisture Barrier	Approx. Packaged Weight
_	Non-contrast	11.75 yd	SLSS/LFS/NC							250.0#
	Contrast		SLSS/LFS/FC							250.0#
2 2										
SOLLS										
Loveseat Sleeper (Armless) - LFS (Open, Left Side Facing)										
• 1 = Seat and back (Fabric Contrast 1)										
C.O.M. = 7.5 yd										
<ul> <li>2 = Arms and frame (Fabric Contrast</li> </ul>										
2) C.O.M. = 4.25 yd	Non-contrast	11.75 yd	SLSS/RFS/NC							250.0#
	Contrast	11.73 yu	SLSS/RFS/FC							250.0#
	Contrast		3233/11/3/10							230.0#
1 1										
2 2 2										
SOLLS										
Loveseat Sleeper (Armless) - RFS										
(Open, Right Side Facing)										
<ul> <li>1 = Seat and back (Fabric Contrast 1)</li> <li>C.O.M. = 7.5 vd</li> </ul>										
<ul> <li>2 = Arms and frame (Fabric Contrast</li> </ul>										
2) C.O.M. = 4.25 yd										
			A	•	Θ	0	•	•	0	

#### **HOW TO ORDER**

Indicate the following information on order form:

- 1. Quantity of each item.
- 2. Model number, including options. See "How To Build a Model Number".
- 3. Any special service required.

Note:  $\bullet$  The  $\square$  indicates that a choice is required.

- $\bullet$  The absence of the  $\square$  indicates that no choice is required.
- Alpha-numeric characters in place of

   □ indicate that no other alternatives
   are available.

#### HOW TO BUILD A MODEL NUMBER

- A Select basic model.
- Select non-contrast or fabric contrast 1.

  Refer to the KI Color Addendum or KI
  Fabrics & Finishes binder.
- Select fabric contrast 2.
  Refer to the KI Color Addendum or KI
  Fabrics & Finishes binder.
- OSelect pull handle color.

  Refer to the KI Color Addendum or KI
  Fabrics & Finishes binder.
- Select wood finish color.
  Refer to the <u>KI Color Addendum</u> or <u>KI Fabrics & Finishes binder</u>.
  For Kensington Maple add upcharge.
- Select fire code.

NFR - Compliance to TB 117-2013
FR - Compliance to TB 133
See pricing column for TB133 upcharge.

GSelect moisture barrier.

NMB - No moisture barrier
MB - Moisture barrier
See pricing column for moisture barrier
upcharge.

#### **KENSINGTON MAPLE UPCHARGE**

Kensington Maple requires extended leadtimes. Model SLS/NC \$45 SLS/FC \$45 SLSS/LFS/NC \$45 SLSS/RGS/NC \$45 SLSS/DS/NC \$45 SLSS/LFS/FC \$45 SLSS/RFS/FC \$45 SLSS/DS/FC \$45 SLSP/NC \$37 SLSP/FC \$37 SLSSP/LFS/NC \$37 SLSSP/RFS/NC \$37 SLSSP/DS/NC \$37 SLSSP/LFS/FC \$37 SLSSP/RFS/FC \$37 SLSSP/DS/FC \$37





Grade C.O.M.	Grade C	Grade D	Grade E & C.O.L.	Grade F	Grade G	Grade H	Grade I	Grade J	Grade K	Grade L Leather	Grade M Leather	TB133 add to list price	Moisture Barrier add to list price
\$ 4515	\$ 4972	\$ 5091	\$ 5238	\$ 5335	\$ 5531	\$ 5720	\$ 5964	\$ 6446	\$ 6928	\$ 7413	\$ 8381	\$ 549	\$ 308
4603	5060	5180	5324	5423	5616	5807	6050	6533	7016	7500	8467	549	308

\$ 4515	\$ 4972	\$ 5091	\$ 5238	\$ 5335	\$ 5531	\$ 5720	\$ 5964	\$ 6446	\$ 6928	\$ 7413	\$ 8381	\$ 549	\$ 308
4603	5060	5180	5324	5423	5616	5807	6050	6533	7016	7500	8467	549	308

#### INFORMATION

#### C.O.M. Requirements

C.O.M. yardage requirements listed above are based on plain goods 54" wide. If less than 54" wide or fabrics requiring matching (stripes, plaids, prints, large patterns), additional yardage will be needed. Consult C.O.M. matrix on the Ordering C.O.M. and C.O.L. page for additional yardage needed. For C.O.M. fabric sent to KI-High Point on multiple rolls, add an additional yard of fabric per roll to the yardage requirements.

#### C.O.L. Requirements

Figure 18 sq. ft. of leather (C.O.L.) for each yard shown (i.e.,  $4.75 \times 18 = 85.5 \text{ sq. ft.}$ ).

#### **Contrasting Upholstery**

When contrasting fabric is chosen, price at highest in-grade.

#### Minimum Fabric/Leather Quantity

Minimum order for fabric is 1 yard. Minimum order for leather is 1 hide (approximately 50 sq. ft).

#### **Moisture Barrier**

Moisture barrier is applied underneath the fabric cover as a means of protecting the foam. Not available with TB133.

#### California TB133 Fire Safety Code

The above seating products can be manufactured using the appropriate flame-retardant materials and fabric selections for compliance to California Technical Bulletin 133. Please contact KI customer service for fabric compliance. Not available with moisture barrier.

#### Construction

Seat and back frame constructed of welded structural steel. Arms constructed from kiln-dried hardwood. Arms are not field replaceable. Cushions constructed of multiple densities of polyurethane foam. Storage box constructed of laminated plywood, black paint standard.

#### Option

Casters Are NOT available on SLSS loveseat sleeper. Wood legs are standard.

#### **SPECIAL SERVICES**

#### **Special Carton Marking**

With specially marked information

N/C

#### Shipping

Ships assembled, FOB High Point, NC 27263, freight prepaid. Freight class 125.

Soltice®

			MODEL NUI	MBER						
	Features	СОМ	Basic Model	Non-Contrast or Fabric Contrast 1	Fabric Contrast 2	Pull Color	Wood Finish	Fire Code	Moisture Barrier	Approx. Packaged Weight
	Non-contrast	11.75 yd	SLSS/DS/NC							295.0#
	Contrast		SLSS/DS/FC							295.0#
1 1 1 2 2 2 2										
SOLLS										
Loveseat Sleeper (Armless) - DS (Open, Both Sides Facing)										
1 = Seat and back (Fabric Contrast 1)     C.O.M. = 7.5 yd     2 = Arms and frame (Fabric Contrast 2) C.O.M. = 4.25 yd										
2) 0.0.ivi. = 4.23 yu			A	3	•	0	•	•	Ф	

#### **HOW TO ORDER**

Indicate the following information on order form:

- 1. Quantity of each item.
- 2. Model number, including options. See "How To Build a Model Number".
- 3. Any special service required.

Note:  $\bullet$  The  $\square$  indicates that a choice is required.

- $\bullet$  The absence of the  $\square$  indicates that no choice is required.
- Alpha-numeric characters in place of

   □ indicate that no other alternatives
   are available.

#### HOW TO BUILD A MODEL NUMBER

- A Select basic model.
- Select non-contrast or fabric contrast 1.

  Refer to the KI Color Addendum or KI
  Fabrics & Finishes binder.
- Select fabric contrast 2.

  Refer to the KI Color Addendum or KI
  Fabrics & Finishes binder.
- Oselect pull handle color.

  Refer to the KI Color Addendum or KI
  Fabrics & Finishes binder.
- Select wood finish color.
  Refer to the <u>KI Color Addendum</u> or <u>KI Fabrics & Finishes binder</u>.
  For Kensington Maple add upcharge.
- Select fire code.

NFR - Compliance to TB 117-2013
FR - Compliance to TB 133
See pricing column for TB133 upcharge.

**G**Select moisture barrier.

NMB - No moisture barrier
MB - Moisture barrier
See pricing column for moieture

See pricing column for moisture barrier

#### KENSINGTON MAPLE UPCHARGE

Kensington Maple requires extended leadtimes. Model

\$37

\$37

\$37

SLS/NC \$45 SLS/FC \$45 SLSS/LFS/NC \$45 SLSS/RGS/NC \$45 SLSS/DS/NC \$45 SLSS/LFS/FC \$45 SLSS/RFS/FC \$45 SLSS/DS/FC \$45 SLSP/NC \$37 SLSP/FC SLSSP/LFS/NC \$37 \$37 SLSSP/RFS/NC \$37 SLSSP/DS/NC \$37

SLSSP/LFS/FC

SLSSP/RFS/FC

SLSSP/DS/FC





Grade C.O.M.	Grade C	Grade D	Grade E & C.O.L.	Grade F	Grade G	Grade H	Grade I	Grade J	Grade K	Grade L Leather	Grade M Leather	TB133 add to list price	Moisture Barrier add to list price
\$ 5933	\$ 6391	\$ 6510	\$ 6656	\$ 6752	\$ 6949	\$ 7142	\$ 7382	\$ 7864	\$ 8347	\$ 8830	\$ 9799	\$ 549	\$ 308
6020	6478	6598	6744	6842	7034	7227	7468	7951	8434	8918	9885	549	308

## INFORMATION

## C.O.M. Requirements

C.O.M. yardage requirements listed above are based on plain goods 54" wide. If less than 54" wide or fabrics requiring matching (stripes, plaids, prints, large patterns), additional yardage will be needed. Consult C.O.M. matrix on the Ordering C.O.M. and C.O.L. page for additional yardage needed. For C.O.M. fabric sent to KI-High Point on multiple rolls, add an additional yard of fabric per roll to the yardage requirements.

## C.O.L. Requirements

Figure 18 sq. ft. of leather (C.O.L.) for each yard shown (i.e.,  $4.75 \times 18 = 85.5 \text{ sq. ft.}$ ).

## **Contrasting Upholstery**

When contrasting fabric is chosen, price at highest in-grade.

## Minimum Fabric/Leather Quantity

Minimum order for fabric is 1 yard. Minimum order for leather is 1 hide (approximately 50 sq. ft).

#### **Moisture Barrier**

Moisture barrier is applied underneath the fabric cover as a means of protecting the foam. Not available with TB133.

## California TB133 Fire Safety Code

The above seating products can be manufactured using the appropriate flame-retardant materials and fabric selections for compliance to California Technical Bulletin 133. Please contact KI customer service for fabric compliance. Not available with moisture barrier.

#### Construction

Seat and back frame constructed of welded structural steel. Arms constructed from kiln-dried hardwood. Arms are not field replaceable. Cushions constructed of multiple densities of polyurethane foam. Storage box constructed of laminated plywood, black paint standard.

## Option

Casters Are NOT available on SLSS loveseat sleeper. Wood legs are standard.

#### **SPECIAL SERVICES**

## Special Carton Marking

With specially marked information

N/C

## Shipping

Ships assembled, FOB High Point, NC 27263, freight prepaid. Freight class 125.

			MODEL NUME	ER							
	Features	СОМ	Basic Model	Non-Contrast or Fabric Contrast 1	Fabric Contrast 2	Pull Color	Arm Cap	Wood Finish	Fire Code	Moisture Barrier	Approx. Packaged Weight
	Non-contrast	11.75 yd	SLSSP/LFS/NC								270.0#
	Contrast		SLSSP/LFS/FC								270.0#
SOLLS											
Loveseat Sleeper (Closed Arm) - LFS											
(Open, Left Side Facing)											
• 1 = Seat and back (Fabric Contrast 1)											
C.O.M. = 7.5 yd • 2 = Arms and frame (Fabric Contrast											
2) C.O.M. = 5.5 yd											
	Non-contrast	11.75 yd	SLSSP/RFS/NC								270.0#
1 1 1 2 2	Contrast		SLSSP/RFS/FC								270.0#
B // N											
SOLLS											
Loveseat Sleeper (Closed Arm) - RFS (Open, Right Side Facing)											
• 1 = Seat and back (Fabric Contrast 1)											
C.O.M. = 7.5 yd • 2 = Arms and frame (Fabric Contrast											
2) C.O.M. = 5.5 yd											
			Ø	•	•	0	<b>(3</b>	•	Θ	0	

## HOW TO ORDER

Indicate the following information on order form:

- 1. Quantity of each item.
- 2. Model number, including options. See "How To Build a Model Number".
- 3. Any special service required.

Note:  $\bullet$  The  $\square$  indicates that a choice is required.

- $\bullet$  The absence of the  $\square$  indicates that no choice is required.
- Alpha-numeric characters in place of

   □ indicate that no other alternatives
   are available.

## HOW TO BUILD A MODEL NUMBER

- A Select basic model.
- Select non-contrast or fabric contrast 1.

  Refer to the <u>KI Color Addendum</u> or <u>KI Fabrics & Finishes binder</u>.
- Select fabric contrast 2.

  Refer to the KI Color Addendum or KI
  Fabrics & Finishes binder.
- Oselect pull handle color.

  Refer to the <u>KI Color Addendum</u> or <u>KI Fabrics & Finishes binder</u>.
- Select arm option.

WAC - Wood armcaps (pair)
PAC - Black poly (pair); add \$179

Select wood finish color.
Refer to the <u>KI Color Addendum</u> or <u>KI Fabrics & Finishes binder</u>.
For Kensington Maple add upcharge.

GSelect fire code.

NFR - Compliance to TB 117-2013
FR - Compliance to TB 133
See pricing column for TB133 upcharge.

Select moisture barrier.

NMB - No moisture barrier
MB - Moisture barrier
See pricing column for moisture barrier upcharge.

## **KENSINGTON MAPLE UPCHARGE**

Kensington Maple requires extended leadtimes.

\$37

\$37

\$37

\$37

\$37

Model SLS/NC \$45 SLS/FC \$45 SLSS/LFS/NC \$45 SLSS/RGS/NC \$45 SLSS/DS/NC \$45 SLSS/LFS/FC \$45 SLSS/RFS/FC \$45 SLSS/DS/FC \$45 SLSP/NC \$37 SLSP/FC \$37 SLSSP/LFS/NC \$37

SLSSP/RFS/NC

SLSSP/DS/NC

SLSSP/LFS/FC

SLSSP/RFS/FC

SLSSP/DS/FC





Grade C.O.M.	Grade C	Grade D	Grade E & C.O.L.	Grade F	Grade G	Grade H	Grade I	Grade J	Grade K	Grade L Leather	Grade M Leather	TB133 add to list price	Moisture Barrier add to list price
\$ 4998	\$ 5453	\$ 5576	\$ 5719	\$ 5820	\$ 6012	\$ 6206	\$ 6446	\$ 6928	\$ 7413	\$ 7895	\$ 8864	\$ 549	\$ 308
5085	5541	5661	5806	5908	6099	6292	6533	7016	7500	7983	8952	549	308

\$ 49	98 \$	5453	\$ 5576	\$ 5719	\$ 5820	\$ 6012	\$ 6206	\$ 6446	\$ 6928	\$ 7413	\$ 7895	\$ 8864	\$ 549	\$ 308
50	85	5541	5661	5806	5908	6099	6292	6533	7016	7500	7983	8952	549	308

#### INFORMATION

#### C.O.M. Requirements

C.O.M. yardage requirements listed above are based on plain goods 54" wide. If less than 54" wide or fabrics requiring matching (stripes, plaids, prints, large patterns), additional yardage will be needed. Consult C.O.M. matrix on the Ordering C.O.M. and C.O.L. page for additional yardage needed. For C.O.M. fabric sent to KI-High Point on multiple rolls, add an additional yard of fabric per roll to the yardage requirements.

## C.O.L. Requirements

Figure 18 sq. ft. of leather (C.O.L.) for each yard shown (i.e.,  $4.75 \times 18 = 85.5 \text{ sq. ft.}$ ).

## **Contrasting Upholstery**

When contrasting fabric is chosen, price at highest in-grade.

#### Minimum Fabric/Leather Quantity

Minimum order for fabric is 1 yard. Minimum order for leather is 1 hide (approximately 50 sq. ft).

#### **Moisture Barrier**

Moisture barrier is applied underneath the fabric cover as a means of protecting the foam. Not available with TB133.

## California TB133 Fire Safety Code

The above seating products can be manufactured using the appropriate flame-retardant materials and fabric selections for compliance to California Technical Bulletin 133. Please contact KI customer service for fabric compliance. Not available with moisture barrier.

#### Construction

Seat and back frame constructed of welded structural steel. Arms constructed from kiln-dried hardwood. Arms are not field replaceable. Cushions constructed of multiple densities of polyurethane foam. Storage box constructed of laminated plywood, black paint standard.

#### Option

Casters Are NOT available on SLSS loveseat sleeper. Wood legs are standard.

#### **SPECIAL SERVICES**

## **Special Carton Marking**

With specially marked information

N/C

## Shipping

Ships assembled, FOB High Point, NC 27263, freight prepaid. Freight class 125.



			1								
			MODEL NUM	BER							
	Features	СОМ	Basic Model	Non-Contrast or Fabric Contrast 1	Fabric Contrast 2	Pull Color	Arm Cap	Wood Finish	Fire Code	Moisture Barrier	Approx. Packaged Weight
	Non-contrast	11.75 yd	SLSSP/DS/NC								310.0#
1 1	Contrast		SLSSP/DS/FC								310.0#
1 2 2 2											
SOLLS											
Loveseat Sleeper (Closed Arm) - DS											
(Open, Both Sides Facing)											
• 1 = Seat and back (Fabric Contrast 1)											
<ul><li>C.O.M. = 7.5 yd</li><li>2 = Arms and frame (Fabric Contrast</li></ul>											
2) C.O.M. = 5.5 yd											
			Ø	•	•	0	•	•	Θ	0	

## HOW TO ORDER

Indicate the following information on order form:

- 1. Quantity of each item.
- 2. Model number, including options. See "How To Build a Model Number".
- 3. Any special service required.

Note:  $\bullet$  The  $\square$  indicates that a choice is required.

- $\bullet$  The absence of the  $\square$  indicates that no choice is required.
- Alpha-numeric characters in place of

   □ indicate that no other alternatives
   are available.

## HOW TO BUILD A MODEL NUMBER

- A Select basic model.
- ③ Select non-contrast or fabric contrast 1.

  Refer to the <u>KI Color Addendum</u> or <u>KI Fabrics & Finishes binder</u>.
- Select fabric contrast 2.
  Refer to the KI Color Addendum or KI
  Fabrics & Finishes binder.
- ②Select pull handle color.
  Refer to the KI Color Addendum or KI
  Fabrics & Finishes binder.
- Select arm option.

WAC - Wood armcaps (pair)
PAC - Black poly (pair); add \$179

Select wood finish color.
Refer to the <u>KI Color Addendum</u> or <u>KI Fabrics & Finishes binder</u>.
For Kensington Maple add upcharge.

GSelect fire code.

NFR - Compliance to TB 117-2013
FR - Compliance to TB 133
See pricing column for TB133 upcharge.

Select moisture barrier.

NMB - No moisture barrier
MB - Moisture barrier
See pricing column for moisture barrier

## **KENSINGTON MAPLE UPCHARGE**

Kensington Maple requires extended leadtimes.

\$37

\$37

\$37

\$37

\$37

Model SLS/NC \$45 SLS/FC \$45 SLSS/LFS/NC \$45 SLSS/RGS/NC \$45 SLSS/DS/NC \$45 SLSS/LFS/FC \$45 SLSS/RFS/FC \$45 SLSS/DS/FC \$45 SLSP/NC \$37 SLSP/FC \$37 SLSSP/LFS/NC \$37

SLSSP/RFS/NC

SLSSP/DS/NC

SLSSP/LFS/FC

SLSSP/RFS/FC

SLSSP/DS/FC





Grade C.O.M.	Grade C	Grade D	Grade E & C.O.L.	Grade F	Grade G	Grade H	Grade I	Grade J	Grade K	Grade L Leather	Grade M Leather	TB133 add to list price	Moisture Barrier add to list price
\$ 6401	\$ 6858	\$ 6978	\$ 7124	\$ 7220	\$ 7415	\$ 7609	\$ 7848	\$ 8332	\$ 8815	\$ 9299	\$ 10267	\$ 549	\$ 308
6488	6945	7067	7211	7307	7502	7697	7935	8420	8904	9386	10352	549	308

## INFORMATION

## C.O.M. Requirements

C.O.M. yardage requirements listed above are based on plain goods 54" wide. If less than 54" wide or fabrics requiring matching (stripes, plaids, prints, large patterns), additional yardage will be needed. Consult C.O.M. matrix on the Ordering C.O.M. and C.O.L. page for additional yardage needed. For C.O.M. fabric sent to KI-High Point on multiple rolls, add an additional yard of fabric per roll to the yardage requirements.

## C.O.L. Requirements

Figure 18 sq. ft. of leather (C.O.L.) for each yard shown (i.e.,  $4.75 \times 18 = 85.5 \text{ sq. ft.}$ ).

## **Contrasting Upholstery**

When contrasting fabric is chosen, price at highest in-grade.

#### Minimum Fabric/Leather Quantity

Minimum order for fabric is 1 yard. Minimum order for leather is 1 hide (approximately 50 sq. ft).

#### **Moisture Barrier**

Moisture barrier is applied underneath the fabric cover as a means of protecting the foam. Not available with TB133.

## California TB133 Fire Safety Code

The above seating products can be manufactured using the appropriate flame-retardant materials and fabric selections for compliance to California Technical Bulletin 133. Please contact KI customer service for fabric compliance. Not available with moisture barrier.

#### Construction

Seat and back frame constructed of welded structural steel. Arms constructed from kiln-dried hardwood. Arms are not field replaceable. Cushions constructed of multiple densities of polyurethane foam. Storage box constructed of laminated plywood, black paint standard.

#### Option

Casters Are NOT available on SLSS loveseat sleeper. Wood legs are standard.

#### **SPECIAL SERVICES**

## **Special Carton Marking**

With specially marked information

N/C

## Shipping

Ships assembled, FOB High Point, NC 27263, freight prepaid. Freight class 125.

Sleeper Replacement Parts

				MODEL NUMBER				
	MODEL	Features	СОМ	Basic Model	Non-Contrast or Fabric Contrast 1	Fire Code	Moisture Barrier	Approx. Packaged Weight
	Loveseat Sleeper Replacement Seat &	No arm	3.75 yd	SLSSC/LFS				25.0#
SORP	Back Cushions - LFS	Closed arm	3.75 yd	SLSSPC/LFS				25.0#
	<ul> <li>Open, left side facing</li> </ul>							
	Loveseat Sleeper Replacement Seat &	No arm	3.75 yd	SLSSC/RFS				25.0#
SORP	Back Cushions - RFS	Closed arm	3.75 yd	SLSSPC/RFS				25.0#
	<ul> <li>Open, right side facing</li> </ul>							
	Loveseat Sleeper Replacement Seat &	No arm	7.5 yd	SLSSC/DS				50.0#
SORP	Back Cushions - DS	Closed arm	7.5 yd	SLSSPC/DS				50.0#
	<ul> <li>Open, both sides facing</li> </ul>							
	Replacement Med Caster Kit			RETRO.MEDCASTER				7.0#
HRDPT	Includes:							
	<ul><li>(2) Med caster locking casters</li><li>(2) Med caster non-locking casters</li></ul>							
	(8) Hex nuts, (4) lock washers							
	<ul> <li>(1) Small tube of Loc-Tite</li> </ul>							
				Ø	3	Θ	O	

## **HOW TO ORDER**

Indicate the following information on order form:

- 1. Quantity of each item.
- Model number, including options. See
   "How To Build a Model Number".
- 3. Any special service required.

Note:  $\bullet$  The  $\square$  indicates that a choice is required.

- $\bullet$  The absence of the  $\square$  indicates that no choice is required.
- Alpha-numeric characters in place of

   indicate that no other alternatives are available.

## **HOW TO BUILD A MODEL NUMBER**

- A Select basic model.
- ③ Select non-contrast or fabric contrast 1. Refer to the <u>KI Color Addendum</u> or <u>KI</u> <u>Fabrics & Finishes binder</u>.
- Select fire code.

NFR - Compliance to TB 117-2013
FR - Compliance to TB 133
See pricing column for TB133 upcharge.

• Select moisture barrier.

NMB - No moisture barrier
MB - Moisture barrier
See pricing column for moisture barrier
upcharge.



# Soltice® Sleeper Replacement Parts

	Delivered Pricing	ade D.M.	Gra C	ade	Gra D	ade	Ε 8	ade & D.L.	Gr F	ade	Gr G	ade	Gr H	ade	Gra I	ade	Gr. J	ade	Gr K	ade	ade Leather	ade Leather	TB133 add to price		Moistu Barrier add to price	r
·	N/A	\$ 882	\$	904	\$	950	\$	1011	\$	1040	\$	1111	\$	1183	\$	1272	\$	1450	\$	1624	\$ 1804	\$ 2163	\$	134	\$	86
	N/A	882		904		950		1011		1040		1111		1183		1272		1450		1624	1804	2163		134		86
	N/A	\$ 882	\$	904	\$	950	\$	1011	\$	1040	\$	1111	\$	1183	\$	1272	\$	1450	\$	1624	\$ 1804	\$ 2163	\$	134	\$	86
	N/A	882		904		950		1011		1040		1111		1183		1272		1450		1624	1804	2163		134		86
-	N/A	\$ 1763	\$	1809	\$	1903	\$	2009	\$	2082	\$	2224	\$	2364	\$	2543	\$	2898	\$	3250	\$ 3609	\$ 4321	\$	242	\$	157
	N/A	1763		1809		1903		2009		2082		2224		2364		2543		2898		3250	3609	4321		242		157
	\$ 237																							N/A		N/A

## INFORMATION

#### C.O.M. Requirements

C.O.M. yardage requirements listed above are based on plain goods 54" wide. If less than 54" wide or fabrics requiring matching (stripes, plaids, prints, large patterns), additional yardage will be needed. Consult C.O.M. matrix on the Ordering C.O.M. and C.O.L. page for additional yardage needed. For C.O.M. fabric sent to KI-High Point on multiple rolls, add an additional yard of fabric per roll to the yardage requirements.

## $\hbox{C.O.L. Requirements}$

Figure 18 sq. ft. of leather (C.O.L.) for each yard shown (i.e.,  $4.75 \times 18 = 85.5 \text{ sq. ft.}$ ).

## **Moisture Barrier**

Moisture barrier is applied underneath the fabric cover as a means of protecting the foam. Not available with TB133.

#### California TB133 Fire Safety Code

The above seating products can be manufactured using the appropriate flame-retardant materials and fabric selections for compliance to California Technical Bulletin 133. Please contact KI customer service for fabric compliance. Not available with moisture barrier.

## **SPECIAL SERVICES**

## **Special Carton Marking**

With specially marked information

N/C

## Shipping

Ships **knocked down, FOB High Point, NC 27263, freight prepaid.** Freight class 125.

			MODE	_ NUMBER							
	Features	СОМ	Basic Model	Non-Contrast or Fabric Contrast 1	Fabric Contrast 2	I.V. Pole	Catheter Attach- ment	Magazine Rack	Arm Cap	Wood Finish	Approx. Packaged Weight
	Non-contrast	5.5 yd	SR/NC								113.0#
	Contrast		SR/FC								113.0#
1											
1											
SORL											
Recliner (Closed Arm)											
1 = Back and arms (Fabric Contrast											
1) C.O.M. = 4.5 yd											
2 = Seat (Fabric Contrast 2) C.O.M. =											
1.5 yd											
Optional magazine rack (Fabric											
Contrast 1) C.O.M. = .5 yd											
				•	Э	0	<b>3</b>	<b>3</b>	О	0	

## HOW TO ORDER

Indicate the following information on order form:

- 1. Quantity of each item.
- 2. Model number, including options. See "How To Build a Model Number".
- 3. Any special service required.

Note:  $\bullet$  The  $\square$  indicates that a choice is required.

- $\bullet$  The absence of the  $\square$  indicates that no choice is required.
- Alpha-numeric characters in place of

   □ indicate that no other alternatives
   are available.

## **HOW TO BUILD A MODEL NUMBER**

- A Select basic model.
- ③ Select non-contrast or fabric contrast 1. Refer to the <u>KI Color Addendum</u> or <u>KI Fabrics & Finishes binder</u>.
- Select fabric contrast 2.

  Refer to the KI Color Addendum or KI
  Fabrics & Finishes binder.

OSelect I.V. pole (facing).

NS - No pole
LFFIV - Left facing front; add \$308
LRFIV - Left facing rear; add \$308
RFFIV - Right facing front; add \$308
RFFIV - Right facing rear; add \$308

Select catheter bag attachment. (specified facing chair)

NCA	<ul> <li>No catheter attachment</li> </ul>
LFCA	- Left facing front; add \$49
LRCA	- Left facing rear; add \$49
RFCA	- Right facing front; add \$49

RRCA - Right facing rear; add \$49 If optional I.V. pole is specified, catheter attachment can not be specified in the same location.

Select magazine rack.

NMR - No rack
LFM - Left side rack; add \$206
RFM - Right side rack; add \$206

**RFM** - Right side rack; add \$206 Magazine rack fabric will match arm fabric selection

**G**Select arm option.

WAC - Wood armcaps (pair)
PAC - Black poly (pair); add \$179

Select wood finish color.
Refer to the <u>KI Color Addendum</u> or <u>KI Fabrics & Finishes binder</u>.
For Kensington Maple add upcharge.

#### Kensington Maple Upcharge

Kensington Maple requires extended leadtimes.

Soltice® Recliners \$10





Grade C.O.M.	Grade C	Grade D	Grade E & C.O.L.	Grade F	Grade G	Grade H	Grade I	Grade J	Grade K	Grade L Leather	Grade M Leather	TB133 add to list price	Moisture Barrier add to list price
\$ 3033	\$ 3075	\$ 3140	\$ 3222	\$ 3274	\$ 3381	\$ 3488	\$ 3624	\$ 3893	\$ 4161	\$ 4428	\$ 4964	\$ 315	\$ 149
3121	3160	3227	3308	3362	3470	3575	3709	3978	4248	4515	5052	315	149

## INFORMATION

## C.O.M. Requirements

C.O.M. yardage requirements listed above are based on plain goods 54" wide. If less than 54" wide or fabrics requiring matching (stripes, plaids, prints, large patterns), additional yardage will be needed. Consult C.O.M. matrix on the Ordering C.O.M. and C.O.L. page for additional yardage needed. For C.O.M. fabric sent to KI-High Point on multiple rolls, add an additional yard of fabric per roll to the yardage requirements.

## C.O.L. Requirements

Figure 18 sq. ft. of leather (C.O.L.) for each yard shown (i.e.,  $4.75 \times 18 = 85.5 \text{ sq. ft.}$ ).

## **Contrasting Upholstery**

When contrasting fabric is chosen, price at highest in-grade.

#### Minimum Fabric/Leather Quantity

Minimum order for fabric is 1 yard. Minimum order for leather is 1 hide (approximately 50 sq. ft).

## California TB133 Fire Safety Code

The above seating products can be manufactured using the appropriate flame-retardant materials and fabric selections for compliance to California Technical Bulletin 133. Add "FR" to end of model number and add upcharge. Please contact KI customer service for fabric compliance. Not available with moisture barrier. Nano-Tex treatments can be used when TB133 is required.

#### **Options**

SR cannot be manufactured without casters and pushbar. Pushbar standard.

Additional options may be ordered. Add /xx to the end of the model number and upcharge.

## Trendelenberg

/TM and \$171

## SPECIAL SERVICES

## **Special Carton Marking**

With specially marked information

tion

N/C

## Shipping

Ships assembled, FOB High Point, NC 27263, freight prepaid. Freight class 250.

			MODEL NUMBI	ER								
	Features	СОМ	Basic Model	Non-Contrast or Fabric Contrast 1	Fabric Contrast 2	I.V. Pole	Catheter Attach- ment	Magazine Rack	Arm Cap	Wood Finish	Laminate Color	
	Left facing	5.5 yd	SR/NC/LFT/LT									
SORL	Right facing	5.5 yd	SR/NC/RFT/LT									
Recliner (w/Laminate Top, Side-												
Mounted Articulating Fold-Down												
Tablet) - Non-contrast	1.6.6.		00/50// 57// 7									
	Left facing Right facing		SR/FC/LFT/LT SR/FC/RFT/LT									
SORL												
Recliner (w/Laminate Top, Side- Mounted Articulating Fold-Down Tablet) - Contrast												
• 1 = Back and arms (Fabric Contrast												
1) C.O.M. = 4.5 yd												
<ul> <li>2 = Seat (Fabric Contrast 2) C.O.M. =</li> <li>1.5 yd</li> </ul>												
<ul> <li>Optional magazine rack (Fabric</li> </ul>												
Contrast 1) C.O.M. = .5 yd	l oft fooing	F Fd	SR/NC/LFRT/LT									
SORL	Left facing Right facing	5.5 yd 5.5 yd	SR/NC/RFRT/LT									
	Rigili lacilig	5.5 yu	Sh/NU/hrh1/L1									
Recliner (w/Laminate Top, Top- Mounted Articulating Revolving												
Tablet) - Non-contrast												
	Left facing		SR/FC/LFRT/LT									
$\mathcal{M}$	Right facing		SR/FC/RFRT/LT									
1												
<b>1</b> 2												
SORL												
Recliner (w/Laminate Top, Top-												
Mounted Articulating Revolving Tablet) - Contrast												
• 1 = Back and arms (Fabric Contrast												
1) C.O.M. = 4.5 vd												
• 2 = Seat (Fabric Contrast 2) C.O.M. =												
1.5 yd												
Optional magazine rack (Fabric												
Contrast 1) C.O.M. = .5 yd												
301111101 1) 0.0.W 10 yu			<b>A</b>	B	•	•	•	<b>3</b>	Ю	•	0	
			w	U	<u> </u>	ש	<u> </u>	U	U	Ψ	U	

#### **HOW TO ORDER**

Indicate the following information on order

- 1. Quantity of each item.
- 2. Model number, including options. See "How To Build a Model Number".
- 3. Any special service required.

Note: • The  $\square$  indicates that a choice is required.

- $\bullet$  The absence of the  $\square$  indicates that no choice is required.
- · Alpha-numeric characters in place of  $\square$  indicate that no other alternatives are available.

## **HOW TO BUILD A MODEL NUMBER**

- A Select basic model.
- BSelect non-contrast or fabric contrast 1. Refer to the KI Color Addendum or KI Fabrics & Finishes binder.
- Select fabric contrast 2. Refer to the KI Color Addendum or KI Fabrics & Finishes binder.

DSelect I.V. pole (facing).

- No pole - Left facing front; add \$308 LRFIV - Left facing rear; add \$308 RFFIV - Right facing front; add \$308 - Right facing rear; add \$308 If top articulating table is specified, table, I.V. pole and/or catheter bag attachment

must all be specified in unique locations.

Select catheter bag attachment.

(specified facing chair)

NCA - No catheter attachment - Left facing front; add \$49 **LFCA** - Left facing rear; add \$49 - Right facing front; add \$49

RRCA - Right facing rear; add \$49
If top articulating table is specified, table, I.V. pole and/or catheter bag attachment must all be specified in unique locations.

Select magazine rack

NMR - No rack - Left side rack; add \$206 - Right side rack; add \$206 Magazine rack fabric will match arm fabric selection

GSelect arm option.

WAC - Wood armcaps (pair)
PAC - Black poly (pair); add \$179

Select wood finish color. Refer to the KI Color Addendum or KI Fabrics & Finishes binder. For Kensington Maple add upcharge.

Select laminate color. Refer to the  $\underline{\text{KI Color Addendum}}$  or  $\underline{\text{KI}}$ Fabrics & Finishes binder.





Approx. Packaged Weight	Grad C.O.N	M.	Gra C		Gra D		E 8	D.L.	F	ade	G	ade	Н	ade	Ĩ	rade	J	ade	K	ade	LI	ade _eather	M	ade Leather	TB133 add to price	list	price	er o list
113.0#	\$ 3			3329	\$	3393	\$	3477	\$		\$	3636	\$	3743	\$		\$	4145	\$	4414	\$	4683	\$	5218	\$	315	\$	
113.0#	3	3286		3329		3393		3477		3528		3636		3743		3877		4145		4414		4683		5218		315		149
113.0#	\$ 3	3374	\$	3417	\$	3481	\$	3564	\$	3616	\$	3723	\$	3830	\$	3965	\$	4232	\$	4501	\$	4770	\$	5307	\$	315	\$	149
113.0#	3	3374		3417	·	3481		3564	·	3616	·	3723	·	3830		3965	·	4232		4501		4770		5307		315		149
113.0#	\$ 3	3286	\$	3329	\$	3393	\$	3477	\$	3528	\$	3636	\$	3743	\$	3877	\$	4145	\$	4414	\$	4683	\$	5218	\$	315	\$	149
113.0#	3	3286		3329		3393		3477		3528		3636		3743		3877		4145		4414		4683		5218		315		149
113.0#	\$ 3	374	\$	3417	\$	3481	\$	3564	\$	3616	\$	3723	\$	3830	\$	3965	\$	4232	\$	4501	\$	4770	\$	5307	\$	315	\$	149
113.0#		374		3417	Ψ	3481	Ψ	3564	Ψ	3616	Ψ	3723	Ψ	3830	Ψ	3965	Ψ	4232	Ψ	4501	Ψ	4770	Ψ	5307	Ψ	315	φ	149
						,		,		,		,,																

#### **Kensington Maple Upcharge**

Kensington Maple requires extended leadtimes.

Model: Soltice® Recliners\$10

## INFORMATION

## C.O.M. Requirements

C.O.M. yardage requirements listed above are based on plain goods 54\* wide. If less than 54\* wide or fabrics requiring matching (stripes, plaids, prints, large patterns), additional yardage will be needed. Consult C.O.M. matrix on the Ordering C.O.M. and C.O.L. page for additional yardage needed. For C.O.M. fabric sent to KI-High Point on multiple rolls, add an additional yard of fabric per roll to the yardage requirements.

#### C.O.L. Requirements

Figure 18 sq. ft. of leather (C.O.L.) for each yard shown (i.e.,  $4.75 \times 18 = 85.5$  sq. ft.).

#### Contrasting Upholstery

When contrasting fabric is chosen, price at highest in-grade.

## Minimum Fabric/Leather Quantity

Minimum order for fabric is 1 yard. Minimum order for leather is 1 hide (approximately 50 sq. ft).

## California TB133 Fire Safety Code

The above seating products can be manufactured using the appropriate flame-retardant materials and fabric selections for compliance to California Technical Bulletin 133. Add "FR" to end of model number and add upcharge. Please contact KI customer service for fabric compliance. Not available with moisture barrier. Nano-Tex treatments can be used when TB133 is required.

#### Construction

Frame constructed of kiln-dried lumber and laminated hardwood plywood. Exposed wood components finished with catalyzed varnish (specify finish when ordering). Tight

seat constructed with universal 7.5-gauge sinuous wire springs. Tight back sprung with stretch strap webbing stapled into position. Multiple densities of polyurethane foam covered with a layer of .75 super soft foam. Seats, backs and arms are field replaceable. Mechanism chassis is of 2" x 1" 14-gauge rectangular steel tube frame welded at all member connection and powder coated to seal frame.

#### Options

SR cannot be manufactured without casters and pushbar. Pushbar standard.

Additional options may be ordered. Add /xx to the end of the model number and upcharge.

#### Trendelenberg

/TM and \$165

## SPECIAL SERVICES

## **Special Carton Marking**

With specially marked information

N/C

### Shipping

Ships assembled, FOB High Point, NC 27263, freight prepaid. Freight class 250.

Soltice<sup>®</sup>

			MODEL NUMBI	ER								
	Features	СОМ	Basic Model	Non-Contrast or Fabric Contrast 1	Fabric Contrast 2	I.V. Pole	Catheter Attach- ment	Magazine Rack	Arm Cap	Wood Finish	Veneer Color	
	Left facing	5.5 yd	SR/NC/LFT/VT									
SORL	Right facing	5.5 yd	SR/NC/RFT/VT									
Recliner (w/Veneer Top, Side-Mounted												
Articulating Fold-Down Tablet) - Non- contrast												
	Left facing		SR/FC/LFT/VT									
	Right facing		SR/FC/RFT/VT									
1												
2												
CODI												
SORL												
Recliner (w/Veneer Top, Side-Mounted Articulating Fold-Down Tablet) - Contrast												
• 1 = Back and arms (Fabric Contrast												
1) C.O.M. = 4.5 yd												
• 2 = Seat (Fabric Contrast 2) C.O.M. =												
1.5 yd												
Optional magazine rack (Fabric												
Contrast 1) C.O.M. = .5 vd			-									
0001	Left facing	5.5 yd	SR/NC/LFRT/VT									
SORL	Right facing	5.5 yd	SR/NC/RFRT/VT									
Recliner (w/Veneer Top, Top-Mounted Articulating Revolving Tablet) - Non- contrast												
	Left facing		SR/FC/LFRT/VT									
1	Right facing		SR/FC/RFRT/VT									
1												
1 2												
SORL												
Recliner (w/Veneer Top, Top-Mounted												
Articulating Revolving Tablet) -												
Contrast												
1 = Back and arms (Fabric Contrast												
1) C.O.M. = 4.5 yd												
<ul><li>2 = Seat (Fabric Contrast 2) C.O.M. =</li><li>1.5 yd</li></ul>												
1.5 yu												
Optional magazine rack (Fabric												
Contrast 1) C.O.M. = .5 yd												
			A	<b>B</b>	Θ	0	<b>9</b>	Ð	Θ	0	0	

## **HOW TO ORDER**

Indicate the following information on order

- 1. Quantity of each item.
- 2. Model number, including options. See "How To Build a Model Number".
- 3. Any special service required.

Note: • The  $\square$  indicates that a choice is required.

- $\bullet$  The absence of the  $\square$  indicates that no choice is required.
- · Alpha-numeric characters in place of  $\square$  indicate that no other alternatives are available.

#### **HOW TO BUILD A MODEL NUMBER**

- A Select basic model.
- BSelect non-contrast or fabric contrast 1. Refer to the KI Color Addendum or KI Fabrics & Finishes binder.
- Select fabric contrast 2. Refer to the KI Color Addendum or KI Fabrics & Finishes binder.

DSelect I.V. pole (facing).

- No pole - Left facing front; add \$308 LRFIV - Left facing rear; add \$308 RFFIV - Right facing front; add \$308 - Right facing rear; add \$308 If top articulating table is specified, table, I.V. pole and/or catheter bag attachment

must all be specified in unique locations.

Select catheter bag attachment.

(specified facing chair)

NCA - No catheter attachment - Left facing front; add \$49 **LFCA** - Left facing rear; add \$49 - Right facing front; add \$49

RRCA - Right facing rear; add \$49
If top articulating table is specified, table, I.V. pole and/or catheter bag attachment must all be specified in unique locations.

Select magazine rack

NMR - No rack - Left side rack; add \$206 - Right side rack; add \$206 Magazine rack fabric will match arm fabric selection

GSelect arm option.

WAC - Wood armcaps (pair)
PAC - Black poly (pair); add \$179

Select wood finish color. Refer to the KI Color Addendum or KI Fabrics & Finishes binder. For Kensington Maple add upcharge.

Select veneer color.
Refer to the <u>KI Color Addendum</u> or <u>KI</u> Fabrics & Finishes binder.





																											Mois	ture
Approx. Packaged Weight		ade O.M.	Gr C	ade	Gr D	ade	Ε 8	ade & O.L.	Gr F	ade	Gra G	ade	Gra H	ade	Gı	rade	Gr J	ade	Gr K	ade		rade Leather		ade Leather	TB133 add to		Barri add t price	o list
113.0#		3286		3329		3393		3477		3528		3636		3743	\$	3877		4145		4414	\$			5218	\$	315	\$	149
113.0#	Ψ	3286	Ψ	3329	Ψ	3393	Ψ	3477	Ψ	3528	Ψ	3636	Ψ	3743	Ψ	3877	Ψ	4145	Ψ	4414	Ψ	4683	Ψ	5218	Ψ	315	Ψ	149
113.0#	\$	3374	\$	3417	\$	3481	\$	3564	\$	3616	\$	3723	\$	3830	\$	3965	\$	4232	\$	4501	\$	4770	\$	5307	\$	315	\$	149
113.0#		3374		3417		3481		3564		3616		3723		3830		3965		4232		4501		4770		5307		315		149
113.0#	\$	3286	\$	3329	\$	3393	\$	3477	\$	3528	\$	3636	\$	3743	\$	3877	\$	4145	\$	4414	\$	4683	\$	5218	\$	315	\$	
113.0#		3286		3329		3393		3477		3528		3636		3743		3877		4145		4414		4683		5218		315		149
113.0#	\$	3374	\$	3417	\$	3481	\$	3564	\$	3616	\$	3723	\$	3830	\$		\$		\$	4501	\$		\$	5307	\$	315	\$	149
113.0#		3374		3417		3481		3564		3616		3723		3830		3965		4232		4501		4770		5307		315		149

#### **Kensington Maple Upcharge**

Kensington Maple requires extended leadtimes. Model Soltice® Recliners \$10

#### INFORMATION

## C.O.M. Requirements

C.O.M. yardage requirements listed above are based on plain goods 54" wide. If less than 54" wide or fabrics requiring matching (stripes, plaids, prints, large patterns), additional yardage will be needed. Consult C.O.M. matrix on the Ordering C.O.M. and C.O.L. page for additional yardage needed. For C.O.M. fabric sent to KI-High Point on multiple rolls, add an additional yard of fabric per roll to the yardage requirements.

## C.O.L. Requirements

Figure 18 sq. ft. of leather (C.O.L.) for each yard shown (i.e., 4.75 x 18 = 85.5 sq. ft.).

#### **Contrasting Upholstery**

When contrasting fabric is chosen, price at highest in-grade.

## Minimum Fabric/Leather Quantity

Minimum order for fabric is 1 yard. Mini-

mum order for leather is 1 hide (approximately 50 sq. ft).

## California TB133 Fire Safety Code

The above seating products can be manufactured using the appropriate flameretardant materials and fabric selections for compliance to California Technical Bulletin 133. Add "FR" to end of model number and add upcharge. Please contact KI customer service for fabric compliance. Not available with moisture barrier. Nano-Tex treatments can be used when TB133 is required.

#### Options

SR cannot be manufactured without casters and pushbar. Pushbar standard.

Additional options may be ordered. Add /xx to the end of the model number and upcharge.

### Trendelenberg

/TM and \$171

#### **SPECIAL SERVICES**

## **Special Carton Marking**

With specially marked information

N/C

## Shipping

Ships assembled, FOB High Point, NC 27263, freight prepaid. Freight class 250.

Recliner Replacement Parts

		MODEL NUMBER						
MODEL	COM	Basic Model	Non-Contrast or Fabric Contrast 1	Arm Cap	Wood Finish	Approx. Packaged Weight	Deliv Pricii	
Replacement Back	2 yd	SRRBK				8.0#		N/A
Replacement Seat Cover Only	1.5 yd	SRRSC				2.0#		N/A
Uph. cover								
Replacement Arm	2.5 yd	SRRCA/LF				12.0#		N/A
<ul> <li>Includes armcap</li> </ul>	2.5 yd	SRRCA/RF				12.0#		N/A
Replacement Arm Caps		SRRAC				3.0#	\$	300
• Set of 2								
Replacement Footrest	.5 yd	SRRFT				3.0#		N/A
Includes hardware								
Replacement Med Caster Kit		RETRO.MEDCASTER				7.0#	\$	237
• (8) Hex nuts, (4) lock washers								
<ul> <li>(1) Small tube of Loc-Tite</li> </ul>								
		A	(3)	Θ	0			
	Replacement Back  Replacement Seat Cover Only  • Uph. cover  Replacement Arm  • Includes armcap  Replacement Arm Caps  • Set of 2  Replacement Footrest  • Includes hardware  Replacement Med Caster Kit Includes:  • (2) Med caster locking casters  • (2) Med caster non-locking casters  • (8) Hex nuts, (4) lock washers	Replacement Back  Replacement Seat Cover Only Uph. cover  Replacement Arm Includes armcap Set of 2  Replacement Footrest Includes hardware  Replacement Med Caster Kit Includes: (2) Med caster locking casters (2) Med caster non-locking casters (8) Hex nuts, (4) lock washers	MODEL Replacement Back 2 yd SRRBK  Replacement Seat Cover Only • Uph. cover  Replacement Arm • Includes armcap • Set of 2  Replacement Footrest • Includes hardware  Replacement Med Caster Kit Includes: • (2) Med caster locking casters • (2) Med caster non-locking casters • (8) Hex nuts, (4) lock washers	MODEL  COM  Basic Model Contrast 1  Replacement Back  2 yd SRRBK  Replacement Seat Cover Only Uph. cover  Replacement Arm Includes armcap Set of 2  Replacement Footrest Includes hardware  Replacement Med Caster Kit Includes: (2) Med caster locking casters (2) Med caster non-locking casters (3) Hex nuts, (4) lock washers (1) Small tube of Loc-Tite	Replacement Seat Cover Only   1.5 yd   SRRSC   SRRCA/LF   SRRCA/LF   SRRAC   SRRAC	MODEL COM Model Contrast or Fabric Contrast 1 Replacement Back 2 yd SRRBK  Replacement Seat Cover Only Uph. cover  Replacement Arm Includes armcap Set of 2  Replacement Footrest Includes hardware  Replacement Med Caster Kit Includes: (2) Med caster locking casters (2) Med caster non-locking casters (3) Hex nuts, (4) lock washers (1) Small tube of Loc-Tite	MODEL COM Model Contrast 1 Cap Finish Replacement Back 2 yd SRRBK Contrast 1 Cap Finish Replacement Seat Cover Only Uph. cover  Replacement Arm Includes armcap Set of 2  Replacement Footrest Includes hardware  Replacement Med Caster Kit Includes: (2) Med caster locking casters (2) Med caster non-locking casters (3) Hex nuts, (4) lock washers (1) Small tube of Loc-Tite  Non-Contrast or Fabric Arm Wood Finish Packaged Packag	MODEL COM Model Contrast or Fabric Cap Finish Model Replacement Back 2 yd SRRBK  SRRSC Uph. cover  Replacement Arm Includes armcap Set of 2  Replacement Footrest Includes hardware  Replacement Med Caster Kit Includes: (2) Med caster locking casters (2) Med caster non-locking casters (3) Hex nuts, (4) lock washers (1) Small tube of Loc-Tite

## **HOW TO ORDER**

Indicate the following information on order form:

- 1. Quantity of each item.
- Model number, including options. See
   "How To Build a Model Number".
- 3. Any special service required.

Note:  $\bullet$  The  $\square$  indicates that a choice is required.

- $\bullet$  The absence of the  $\square$  indicates that no choice is required.
- Alpha-numeric characters in place of

   indicate that no other alternatives are available.

## **HOW TO BUILD A MODEL NUMBER**

- A Select basic model.
- Select non-contrast or fabric contrast 1.
  Refer to the <u>KI Color Addendum</u> or <u>KI</u>
  <u>Fabrics & Finishes binder</u>.
- Select arm option.

WAC - Wood (standard)

C - Black poly (pair); add \$179

Select wood finish color. Refer to the <u>KI Color Addendum</u> or <u>KI Fabrics & Finishes binder</u>. For Kensington Maple add upcharge.

## **KENSINGTON MAPLE UPCHARGE**

Kensington Maple requires extended leadtimes.

Model

SRRCA \$25 (per arm)

SRRAC \$25



# Soltice® Recliner Replacement Parts

Grad		Gra C	de	Gra D	ıde	Gra E & C.O		Gra F	de	Gra G	ıde	Gra H	ade	Gra I	ade	Gr J	ade	Gr K	ade	ade Leather	ade Leather	TB133 add to price		Moisti Barrie add to price	r
\$	911	\$	926	\$	950	\$	980	\$	998	\$	1038	\$	1076	\$	1126	\$	1223	\$	1321	\$ 1418	\$ 1614	\$	137	\$	112
\$	412	\$	422	\$	439	\$	464	\$	476	\$	505	\$	535	\$	572	\$	645	\$	717	\$ 792	\$ 937	\$	112	\$	93
\$	637	\$	654	\$	686	\$	720	\$	746	\$	794	\$	844	\$	904	\$	1025	\$	1148	\$ 1269	\$ 1516	\$	162	\$	137
	637		654		686		720		746		794		844		904		1025		1148	1269	1516		162		137
																							N/A		N/A
\$	256	\$	259	\$	264	\$	272	\$	278	\$	288	\$	296	\$	309	\$	334	\$	357	\$ 382	\$ 431	\$	75	\$	62
																							N/A		N/A

## INFORMATION

#### C.O.M. Requirements

C.O.M. yardage requirements listed above are based on plain goods 54" wide. If less than 54" wide or fabrics requiring matching (stripes, plaids, prints, large patterns), additional yardage will be needed. Consult C.O.M. matrix on the Ordering C.O.M. and C.O.L. page for additional yardage needed. For C.O.M. fabric sent to KI-High Point on multiple rolls, add an additional yard of fabric per roll to the yardage requirements.

## $\hbox{C.O.L. Requirements}$

Figure 18 sq. ft. of leather (C.O.L.) for each yard shown (i.e.,  $4.75 \times 18 = 85.5 \text{ sq. ft.}$ ).

## **Contrasting Upholstery**

When contrasting fabric is chosen, price at highest in-grade.

#### California TB133 Fire Safety Code

The above seating products can be manufactured using the appropriate flame-retardant materials and fabric selections for compliance to California Technical Bulletin 133. Add "FR" to end of model number and add upcharge. Please contact KI customer service for fabric compliance. Not available with moisture barrier. Nano-Tex treatments can be used when TB133 is required.

## **SPECIAL SERVICES**

## **Special Carton Marking**

With specially marked information

N/C

## Shipping

Ships knocked down, FOB High Point, NC 27263. freight prepaid. Freight class 70.



				MODEL	NUMBER					
	MODEL	Features	СОМ	Basic Model	Non-Contrast or Fabric Contrast 1	Fabric Contrast 2	Wood Finish	Arm Cap	Fire Code	Moisture Barrier
	Patient Chair (Open Arm)	Non-contrast	3.5 yd	SOP/NC						
M	• 1 = Back (Fabric Contrast 1) C.O.M = 2.25 yd	Contrast		SOP/FC						
1	<ul> <li>2 = Seat (Fabric Contrast 2) C.O.M. = 1.5</li> </ul>									
	yd									
2										
- W										
SOPC										
	• 1 = Back and arms (Fabric Contrast 1)	Non-contrast	5 yd	SPP/NC						
M	C.O.M. = 4 yd	Contrast		SPP/FC						
	• 2 = Seat (Fabric Contrast 2) C.O.M. = 1.5									
1 2	yd									
SOPC										
	Motion Patient Chair (Closed Arm)	Non-contrast	3.75 yd	SPX/NC						
	• 1 = Back and arms (Fabric Contrast 1)	Contrast		SPX/FC						
1	C.O.M. = 3.5 yd • 2 = Seat (Fabric Contrast 2) C.O.M. = 1.5									
	yd									
SMPC										
				A	<b>B</b>	Θ	0	<b>3</b>	<b>3</b>	О

## **HOW TO ORDER**

Indicate the following information on order

- 1. Quantity of each item.
- Model number, including options. See
   "How To Build a Model Number".
- 3. Any special service required.

Note: • The  $\square$  indicates that a choice is required.

- $\bullet$  The absence of the  $\square$  indicates that no choice is required.
- · Alpha-numeric characters in place of  $\square$  indicate that no other alternatives are available.

## **HOW TO BUILD A MODEL NUMBER**

- A Select basic model.
- **B**Select non-contrast or fabric contrast 1. Refer to the **KI Color Addendum** or **KI** Fabrics & Finishes binder.
- Select fabric contrast 2. Refer to the KI Color Addendum or KI Fabrics & Finishes binder.
- Select wood finish color. Refer to the KI Color Addendum or KI Fabrics & Finishes binder.
  For Kensington Maple add upcharge.
- Select arm option.

WAC - Wood armcaps (pair)
PAC - Black poly (pair); add \$161

Select fire code.

NFR - Compliance to TB 117-2013
FR - Compliance to TB 133 See pricing column for TB133 upcharge.

GSelect moisture barrier.

NMB - No moisture barrier - Moisture barrier

See pricing column for moisture barrier

## **KENSINGTON MAPLE UPCHARGE**

Kensington Maple requires extended leadtimes.

Model SOP/NC \$88

SOP/FC \$88 SPP/NC \$82 SPP/FC \$82 SPX/NC \$38 SPX/FC \$38





Approx. Packaged Weight	ade D.M.	Gra C	ade	Gra D	ade	Ε 8	ade & D.L.	Gra F	ade	Gra G	ade	Gra H	ade	Gr I	ade	Gra J	ade	Gr K	ade	ade .eather	ade Leather	TB10 add	to lis	:t	Moist Barrie add to price	r
80.0#	\$ 1852	\$	1879	\$	1918	\$	1968	\$	2001	\$	2065	\$	2130	\$	2212	\$	2376	\$	2538	\$ 2703	\$ 3028	\$	1	83	\$	73
80.0#	1913		1939		1977		2025		2061		2124		2191		2272		2435		2599	2761	3087		1	83		73
84.0#	\$ 2077	\$	2113	\$	2169	\$	2237	\$	2280	\$	2372	\$	2460	\$	2575	\$	2803	\$	3027	\$ 3254	\$ 3705	\$	2	95	\$	127
84.0#	2138		2171		2230		2298		2341		2430		2521		2634		2860		3086	3313	3765		2	95		127
89.0#	\$ 2652	\$	2679	\$	2726	\$	2783	\$	2817	\$	2897	\$	2973	\$	3067	\$	3253	\$	3441	\$ 3631	\$ 4009	\$	2	95	\$	127
89.0#	2711		2740		2786		2843		2881		2956		3032		3125		3311		3502	3691	4068		2	95		127

## INFORMATION

#### C.O.M. Requirements

C.O.M. yardage requirements listed above are based on plain goods 54" wide. If less than 54" wide or fabrics requiring matching (stripes, plaids, prints, large patterns), additional yardage will be needed. Consult C.O.M. matrix on the Ordering C.O.M. and C.O.L. page for additional yardage needed. For C.O.M. fabric sent to KI-High Point on multiple rolls, add an additional yard of fabric per roll to the yardage requirements.

## C.O.L. Requirements

Figure 18 sq. ft. of leather (C.O.L.) for each yard shown (i.e.,  $4.75 \times 18 = 85.5 \text{ sq. ft.}$ ).

## **Contrasting Upholstery**

When contrasting fabric is chosen, price at highest in-grade.

#### Minimum Fabric/Leather Quantity

Minimum order for fabric is 1 yard. Minimum order for leather is 1 hide (approximately 50 sq. ft).

#### **Moisture Barrier**

Moisture barrier is applied underneath the fabric cover as a means of protecting the foam. Not available with TB133

## California TB133 Fire Safety Code

The above seating products can be manufactured using the appropriate flame-retardant materials and fabric selections for compliance to California Technical Bulletin 133. Please contact KI customer service for fabric compliance. Not available with moisture barrier.

#### **SPECIAL SERVICES**

## **Special Carton Marking**

With specially marked information

N/C

## Shipping

Ships assembled unless replacement parts which ship knocked down, FOB High Point, NC 27263, freight prepaid. Freight class 250.

Patient Chair Replacement Parts

			MODEL NU	JMBER					
	MODEL	СОМ	Basic Model	Non-Contrast or Fabric Contrast 1	Wood Finish	Arm Cap	Fire Code	Moisture Barrier	Approx. Packaged Weight
	Patient Chair Replacement Back	2.25 yd	SRPBK						8.0#
SORP									
	Patient Chair Replacement Seat	1.5 yd	SRPST						15.0#
SORP									
	Patient Chair Replacement Open Arm		SRP0A/LF						10.0#
SORP	<ul> <li>Includes armcap</li> </ul>		SRP0A/RF						10.0#
	Patient Chair Replacement Closed Arm	2 yd per arm	SRPCA/LF						12.0#
SORP	<ul> <li>Includes armcap</li> </ul>	2 yd per arm	SRPCA/RF						12.0#
	Patient Chair Replacement Armcaps		SRPAC						3.0#
SORP	Set of 2								
	Motion Patient Chair Replacement Back	2 yd	SRMBC						8.0#
SORP									
	Motion Patient Chair Replacement Seat	1.5 yd	SRMSC						3.0#
SORP	Uph. cover only								
	Motion Patient Chair Replacement Arm	2.5 yd	SRMCA/LF						12.0#
SORP	<ul> <li>Includes armcap</li> </ul>	2.5 yd	SRMCA/RF						12.0#
			A	•	Θ	0	<b>(3</b>	<b>(3</b>	

## **HOW TO ORDER**

Indicate the following information on order form:

- 1. Quantity of each item.
- Model number, including options. See
   "How To Build a Model Number".
- 3. Any special service required.

Note:  $\bullet$  The  $\square$  indicates that a choice is required.

- $\bullet$  The absence of the  $\square$  indicates that no choice is required.
- Alpha-numeric characters in place of

   □ indicate that no other alternatives
   are available.

## **HOW TO BUILD A MODEL NUMBER**

- A Select basic model.
- ③Select non-contrast or fabric contrast 1.

  Refer to the KI Color Addendum or KI
  Fabrics & Finishes binder.
- Select wood finish color.
  Refer to the KI Color Addendum or KI
  Fabrics & Finishes binder.
  For Kensington Maple add upcharge.
- OSelect arm option.

WAC - Wood armcaps (pair)
PAC - Black poly (pair); add \$161

Select fire code.

NFR - Compliance to TB 117-2013
FR - Compliance to TB 133
See pricing column for TB133 upcharge.

Select moisture barrier.

NMB - No moisture barrier
MB - Moisture barrier
See pricing column for moisture barrier
upcharge.

- Moisture barrier
- Moisture barrier
icing column for moisture barrier
leadtimes.

Kensington Maple requires extended leadtimes.

Model

 SRPOA/(FR/LF)
 \$46

 SRPCA/(RF/LF)
 \$10

 SRPAC
 \$10 (each)

 SRMCA/(RF/LF)
 \$10 (each)

## KENSINGTON MAPLE UPCHARGE



# Soltice® Patient Chair Replacement Parts

Deli Pric	-	Gra C.O	.M.	Gra C		Gra D		Gra E & C.O	.L.	Gra F		Gra G		Gra H		Gra I		J	ade	K	ade	LL	ide eather	M		TB133 add to price	list	Moisto Barrie add to price	list
	N/A	\$	829	\$	844	\$	869	\$	899	\$	919	\$	959	\$	999	\$	1051	\$	1150	\$	1251	\$	1351	\$	1551	\$	98	\$	42
				_										_						_				_					
	N/A	\$	814	\$	825	\$	842	\$	865	\$	879	\$	912	\$	939	\$	978	\$	1054	\$	1130	\$	1205	\$	1355	\$	73	\$	33
	500																										81/8		21/2
\$	508																										N/A		N/A
	508																									_	N/A		N/A
	N/A	\$	802	\$	818	\$	844	\$	874	\$	893	\$	934	\$	974	\$	1024	\$	1126	\$	1224	\$	1325	\$	1527	\$	62	\$	27
	N/A		802		818		844		874		893		934		974		1024		1126		1224		1325		1527		62		27
\$	325																										N/A		N/A
	N/A	\$	417	\$	434	\$	459	\$	489	\$	508	\$	546	\$	590	\$	639	\$	739	\$	840	\$	939	\$	1141	\$	98	\$	42
	N/A	\$	356	\$	362	\$	377	\$	391	\$	401	\$	420	\$	441	\$	466	\$	514	\$	566	\$	617	\$	718	\$	73	\$	33
	N/A	\$	802	\$	818	\$	844	\$	874	\$	893	\$	934	\$	974	\$	1024	\$	1126	\$	1224	\$	1325	\$	1527	\$	62	\$	27
	N/A		802		818		844		874		893		934		974		1024		1126		1224		1325		1527		62		27

#### INFORMATION

#### C.O.M. Requirements

C.O.M. yardage requirements listed above are based on plain goods 54" wide. If less than 54" wide or fabrics requiring matching (stripes, plaids, prints, large patterns), additional yardage will be needed. Consult C.O.M. matrix on the Ordering C.O.M. and C.O.L. page for additional yardage needed. For C.O.M. fabric sent to KI-High Point on multiple rolls, add an additional yard of fabric per roll to the yardage requirements.

## $\hbox{C.O.L. Requirements}$

Figure 18 sq. ft. of leather (C.O.L.) for each yard shown (i.e., 4.75 x 18 = 85.5 sq. ft.).

## **Moisture Barrier**

Moisture barrier is applied underneath the fabric cover as a means of protecting the foam. Not available with TB133

#### California TB133 Fire Safety Code

The above seating products can be manufactured using the appropriate flame-retardant materials and fabric selections for compliance to California Technical Bulletin 133. Please contact KI customer service for fabric compliance. Not available with moisture barrier.

## **SPECIAL SERVICES**

## **Special Carton Marking**

With specially marked information

N/C

## Shipping

Ships assembled unless replacement parts which ship knocked down, FOB High Point, NC 27263, freight prepaid. Freight class 70.



		IUMBER						
	Basic Model	Non-Contrast or Fabric Contrast 1	Fabric Contrast 2	Wood Finish	Arm Cap	Fire Code	Moisture Barrier	
	SOCL/NC							
• 1 = Back (Fabric Contrast 1) C.O.M. = Contrast	SOCL/FC							
2.25 yd • 2 = Seat (Fabric Contrast 2) C.O.M. = 2.5								
yd yd								
2								
SOBS								
	SPCL/NC							
• 1 = Back and arms (Fabric Contrast 1) C.O.M. = 4.25 yd  Contrast	SPCL/FC							
• 2 = Seat (Fabric Contrast 2) C.O.M. = 2.5								
yd yd								
1 2								
W								
SOBS								
	A	•	Θ	0	<b>(3</b>	G	Ф	

## **HOW TO ORDER**

Indicate the following information on order form:

- 1. Quantity of each item.
- Model number, including options. See
   "How To Build a Model Number".
- 3. Any special service required.

Note: • The  $\square$  indicates that a choice is required.

- $\bullet$  The absence of the  $\square$  indicates that no choice is required.
- Alpha-numeric characters in place of

   □ indicate that no other alternatives
   are available.

## **HOW TO BUILD A MODEL NUMBER**

- A Select basic model.
- Select non-contrast or fabric contrast 1.

  Refer to the KI Color Addendum or KI
  Fabrics & Finishes binder.
- Select fabric contrast 2.
  Refer to the <u>KI Color Addendum</u> or <u>KI Fabrics & Finishes binder</u>.
- Select wood finish color.
  Refer to the KI Color Addendum or KI Fabrics & Finishes binder.
  For Kensington Maple add upcharge.
- Select arm option.

WAC - Wood armcaps (pair)
PAC - Black poly (pair); add \$161

Select fire code.

NFR - Compliance to TB 117-2013
FR - Compliance to TB 133
See pricing column for TB133 upcharge.

**G**Select moisture barrier.

NMB - No moisture barrier
MB - Moisture barrier
See pricing column for moisture barrier

## **KENSINGTON MAPLE UPCHARGE**

Kensington Maple requires extended leadtimes.

Model

 SOCL/NC
 \$168

 SOCL/FC
 \$168

 SPCL/NC
 \$38

 SPCL/FC
 \$38





Approx. Packaged Weight	Gra C.C	ade ).M.	Gr C	ade	Gra D	ade	Εð	ade & O.L.	Gr F	ade	Gra G	ade	Gr H	ade	Gı I	rade	Gr J	ade	Gr K	ade	ade Leather	ade Leather	TB13 add to price		Bai	isture rier I to li ce	
68.0#	\$	2821	\$	2853	\$	2900	\$	2956	\$	2992	\$	3070	\$	3146	\$	3242	\$	3427	\$	3615	\$ 3804	\$ 4180	\$	420		\$	189
68.0#		2886		2912		2959		3017		3054		3128		3204		3300		3485		3674	3863	4241		420			189
68.0#	\$	3041	\$	3084	\$	3157	\$	3245	\$	3302	\$	3418	\$	3530	\$	3675	\$	3965	\$	4255	\$ 4543	\$ 5121	\$	503		\$	236
68.0#		3102		3146		3217		3303		3362		3477		3590		3735		4025		4314	4604	5183		503			236

#### INFORMATION

## C.O.M. Requirements

C.O.M. yardage requirements listed above are based on plain goods 54" wide. If less than 54" wide or fabrics requiring matching (stripes, plaids, prints, large patterns), additional yardage will be needed. Consult C.O.M. matrix on the Ordering C.O.M. and C.O.L. page for additional yardage needed. For C.O.M. fabric sent to KI-High Point on multiple rolls, add an additional yard of fabric per roll to the yardage requirements.

## C.O.L. Requirements

Figure 18 sq. ft. of leather (C.O.L.) for each yard shown (i.e.,  $4.75 \times 18 = 85.5 \text{ sq. ft.}$ ).

## **Contrasting Upholstery**

When contrasting fabric is chosen, price at highest in-grade.

#### Minimum Fabric/Leather Quantity

Minimum order for fabric is 1 yard. Minimum order for leather is 1 hide (approximately 50 sq. ft).

#### **Moisture Barrier**

Moisture barrier is applied underneath the fabric cover as a means of protecting the foam. Not available with TB133

### California TB133 Fire Safety Code

The above seating products can be manufactured using the appropriate flame-retardant materials and fabric selections for compliance to California Technical Bulletin 133. Please contact KI customer service for fabric compliance. Not available with moisture barrier.

#### Construction

CONSTRUCTION - LOUNGE & BARIATRIC

Frame Constructed of kiln-dried lumber and laminated hardwood plywood. Exposed wood components finished with catalyzed varnish (specify finish when ordering). Tight seat constructed with universal 7.5-gauge sinuous wire springs. Tight back sprung with stretch strap webbing stapled into position. Multiple densities of polyurethane foam covered with a layer of .75 super soft foam. Seats, backs and arms are field replaceable.

#### **SPECIAL SERVICES**

## **Special Carton Marking**

With specially marked information

N/C

## Shipping

Ships assembled unless replacement parts which ship knocked down, FOB High Point, NC 27263, freight prepaid. Freight class 250.

Soltice<sup>®</sup>

Bariatric Replacement Parts

			MODEL NU	JMBER							
	MODEL	СОМ	Basic Model	Non-Contrast or Fabric Contrast 1	Wood Finish	Arm Cap	Fire Code	Moisture Barrier	Approx. Packaged Weight	Deliv Prici	
	Replacement Back	2.25 yd	SRBBK						25.0#		N/A
SORP											
	Replacement Seat (Open Arm)	2.5 yd	SRBST						35.0#		N/A
SORP											
	Replacement Seat (Closed Arm)	2 yd	SRBSC						35.0#		N/A
SORP											
	Replacement Arm (Open Arm)		SRB0A/LF						15.0#	\$	476
SORP	<ul> <li>Includes armcap</li> </ul>		SRB0A/RF						15.0#		476
	Replacement Arm (Closed Arm)	2.5 yd	SRBCA/LF						35.0#		N/A
SORP	<ul> <li>Includes armcap</li> </ul>	2.5 yd	SRBCA/RF						35.0#		N/A
	Replacement Armcaps		SRBAC						12.0#	\$	331
SORP	• Set of 2										
			A	<b>B</b>	Θ	O	<b>(3</b>	•			

## **HOW TO ORDER**

Indicate the following information on order form:

- 1. Quantity of each item.
- Model number, including options. See
   "How To Build a Model Number".
- 3. Any special service required.

Note:  $\bullet$  The  $\square$  indicates that a choice is required.

- $\bullet$  The absence of the  $\square$  indicates that no choice is required.
- Alpha-numeric characters in place of

   □ indicate that no other alternatives
   are available.

## **HOW TO BUILD A MODEL NUMBER**

- A Select basic model.
- ③ Select non-contrast or fabric contrast 1.

  Refer to the <u>KI Color Addendum</u> or <u>KI</u>

  <u>Fabrics & Finishes binder</u>.
- © Select wood finish color.
  Refer to the KI Color Addendum or KI Fabrics & Finishes binder.
  For Kensington Maple add upcharge.
- Select arm option.

WAC - Wood armcaps (pair)
PAC - Black poly (pair); add \$161

Select fire code.

NFR - Compliance to TB 117-2013
FR - Compliance to TB 133
See pricing column for TB133 upcharge.

Select moisture barrier.

NMB - No moisture barrier
MB - Moisture barrier
See pricing column for moisture b

See pricing column for moisture barrier upcharge.

## KENSINGTON MAPLE UPCHARGE

Kensington Maple requires extended

leadtimes. Model

\$RBOA/(FR/LF) \$46 \$RBCA/(RF/LF) \$10 \$RBAC \$10 (each)



## Soltice® Bariatric Replacement Parts

Grad C.O.		Gra C	de	Gra D	ade	Gra E & C.0	ė.	Gra F	ade	Gra G	ade	Gr H	ade	Gr I	ade	Gr J	rade	Gr K	ade	rade Leather	ade Leather	TB133 add to price		Moisto Barrie add to price	r
\$	884	\$	895	\$	917	\$	944	\$	960	\$	996	\$	1030	\$	1075	\$	1162	\$	1251	\$ 1340	\$ 1516	\$	197	\$	90
\$ 1	1037	\$	1051	\$	1075	\$	1104	\$	1128	\$	1166	\$	1206	\$	1255	\$	1356	\$	1457	\$ 1558	\$ 1757	\$	197	\$	101
\$ 1	1037	\$	1051	\$	1075	\$	1104	\$	1128	\$	1166	\$	1206	\$	1255	\$	1356	\$	1457	\$ 1558	\$ 1757	\$	197	\$	101
																							N/A		N/A
																							N/A		N/A
\$	725	\$	742	\$	775	\$	814	\$	838	\$	888	\$	937	\$	1001	\$	1128	\$	1252	\$ 1378	\$ 1631	\$	232	\$	104
	725		742		775		814		838		888		937		1001		1128		1252	1378	1631		232		104
																							N/A		N/A

## INFORMATION

#### C.O.M. Requirements

C.O.M. yardage requirements listed above are based on plain goods 54" wide. If less than 54" wide or fabrics requiring matching (stripes, plaids, prints, large patterns), additional yardage will be needed. Consult C.O.M. matrix on the Ordering C.O.M. and C.O.L. page for additional yardage needed. For C.O.M. fabric sent to KI-High Point on multiple rolls, add an additional yard of fabric per roll to the yardage requirements.

## C.O.L. Requirements

Figure 18 sq. ft. of leather (C.O.L.) for each yard shown (i.e.,  $4.75 \times 18 = 85.5 \text{ sq. ft.}$ ).

## **Contrasting Upholstery**

When contrasting fabric is chosen, price at highest in-grade.

#### **Moisture Barrier**

Moisture barrier is applied underneath the fabric cover as a means of protecting the foam. Not available with TB133

## California TB133 Fire Safety Code

The above seating products can be manufactured using the appropriate flame-retardant materials and fabric selections for compliance to California Technical Bulletin 133. Please contact KI customer service for fabric compliance. Not available with moisture barrier.

#### **SPECIAL SERVICES**

## **Special Carton Marking**

With specially marked information

N/C

## Shipping

Ships assembled unless replacement parts which ship knocked down, FOB High Point, NC 27263, freight prepaid. Freight class 70.

				MODEL	MUMDED						
	MODEL	Features	СОМ	Basic Model	Non-Contrast or Fabric Contrast 1	Fabric Contrast 2	Wood Finish	Arm Cap	Fire Code	Moisture Barrier	
	Glider (Open Arm)	Non-contrast	3.5 yd	SOG/NC							1
	• 1 = Back (Fabric Contrast 1) C.O.M. =	Contrast		SOG/FC							
	2.25 yd • 2 = Seat (Fabric Contrast 2) C.O.M. = 1.5										
\ 1 \	yd										
	3										
2											
SOGL											
	Glider (Closed Arm)	Non-contrast	5 yd	SPG/NC							
	• 1 = Back and arms (Fabric Contrast 1)	Contrast		SPG/FC							
	C.O.M. = 4 yd • 2 = Seat (Fabric Contrast 2) C.O.M. = 1.5										
\ 1\	yd										
	•										
1 2											
SOGL											
				· A	<b>B</b>	Θ	0	<b>3</b>	<b>a</b>	О	

## HOW TO ORDER

Indicate the following information on order form:

- 1. Quantity of each item.
- 2. Model number, including options. See "How To Build a Model Number".
- 3. Any special service required.

Note: • The  $\square$  indicates that a choice is required.

- $\bullet$  The absence of the  $\square$  indicates that no choice is required.
- Alpha-numeric characters in place of

   indicate that no other alternatives are available.

## **HOW TO BUILD A MODEL NUMBER**

- A Select basic model.
- Select non-contrast or fabric contrast 1.
  Refer to the <u>KI Color Addendum</u> or <u>KI</u>
  <u>Fabrics & Finishes binder</u>.
- Select fabric contrast 2.
  Refer to the <u>KI Color Addendum</u> or <u>KI Fabrics & Finishes binder</u>.
- Select wood finish color.
  Refer to the KI Color Addendum or KI Fabrics & Finishes binder.
  For Kensington Maple add upcharge.
- Select arm option.

WAC - Wood armcaps (pair)
PAC - Black poly (pair); add \$161

Select fire code.

NFR - Compliance to TB 117-2013
FR - Compliance to TB 133
See pricing column for TB133 upcharge.

**G**Select moisture barrier.

NMB - No moisture barrier
MB - Moisture barrier
See pricing column for moisture

See pricing column for moisture barrier upcharge.

## **KENSINGTON MAPLE UPCHARGE**

Kensington Maple requires extended leadtimes.

Model SOG/NC \$51 SOG/FC \$51

SOG/FC \$51 SPG/NC \$26 SPG/FC \$26





Approx. Packaged Weight	ade D.M.	Gra C	ade	Gra D	de	Ε 8	ade & O.L.	Gra F	ade	Gra G	ade	Gra H	ıde	Gra I	ade	Gra J	ade	Gra K	ade	Gra L Le	de eather	Gra M I		TB133 add to price		Moistu Barrier add to price	
88.0#	\$ 2685	\$	2711	\$	2751	\$	2802	\$	2835	\$	2898	\$	2965	\$	3044	\$	3207	\$	3372	\$	3535	\$	3861	\$	217	\$	146
88.0#	2776		2802		2842		2890		2923		2987		3054		3134		3298		3462		3626		3952		217		146

98.0#	\$ 2780	\$ 2813	\$ 2874	\$ 2946	\$ 2992	\$ 3089	\$ 3186	\$ 3304	\$ 3544	\$ 3782	\$ 4022	\$ 4498	\$ 261	\$ 158
98.0#	2867	2904	2965	3036	3083	3177	3274	3396	3633	3872	4112	4586	261	158

#### INFORMATION

#### C.O.M. Requirements

C.O.M. yardage requirements listed above are based on plain goods 54" wide. If less than 54" wide or fabrics requiring matching (stripes, plaids, prints, large patterns), additional yardage will be needed. Consult C.O.M. matrix on the Ordering C.O.M. and C.O.L. page for additional yardage needed. For C.O.M. fabric sent to KI-High Point on multiple rolls, add an additional yard of fabric per roll to the yardage requirements.

## C.O.L. Requirements

Figure 18 sq. ft. of leather (C.O.L.) for each yard shown (i.e.,  $4.75 \times 18 = 85.5 \text{ sq. ft.}$ ).

## **Contrasting Upholstery**

When contrasting fabric is chosen, price at highest in-grade.

#### Minimum Fabric/Leather Quantity

Minimum order for fabric is 1 yard. Minimum order for leather is 1 hide (approximately 50 sq. ft).

#### **Moisture Barrier**

Moisture barrier is applied underneath the fabric cover as a means of protecting the foam. Not available with TB133

## California TB133 Fire Safety Code

The above seating products can be manufactured using the appropriate flame-retardant materials and fabric selections for compliance to California Technical Bulletin 133. Please contact KI customer service for fabric compliance. Not available with moisture barrier.

#### Construction

Models SOG & SPG Frame constructed of kiln-dried lumber and laminated hardwood plywood. Exposed wood components finished with catalyzed varnish (specify finish when ordering). Tight seats constructed with universal 7.5-gauge sinuous wire springs. Tight back sprung with stretch strap webbing stapled into position. Multiple densities of polyurethane foam covered with a layer of .75 super soft foam. Seats, backs and arms are field replaceable. Metal ring base glider utilizes full 51 ball bearing race at all glide points for smooth operation.

#### **SPECIAL SERVICES**

## **Special Carton Marking**

With specially marked information

N/C

## Shipping

Ships assembled unless replacement parts which ship knocked down, FOB High Point, NC 27263, freight prepaid. Freight class 250.

Glider Replacement Parts

			MODEL NU	JMBER							
	MODEL	COM	Basic Model	Non-Contrast or Fabric Contrast 1	Wood Finish	Arm Cap	Fire Code	Moisture Barrier	Approx. Packaged Weight	Delivere Pricing	d
0000	Replacement Back	2.25 yd	SRGBK						8.0#	N/A	
SORP											
	Replacement Seat	1.5 yd	SRGST						15.0#	N/A	1
SORP											
	Replacement Arm (Open Arm)		SRG0A/LF						10.0#	\$ 802	2
SORP	<ul> <li>Includes armcap</li> </ul>		SRG0A/RF						10.0#	802	2
	Replacement Arm (Closed Arm)	2 yd	SRGCA/LF						12.0#	N/A	
SORP	<ul> <li>Includes armcap</li> </ul>	2 yd	SRGCA/RF						12.0#	N/A	
	Replacement Armcaps		SRGAC						3.0#	\$ 325	5
SORP	• Set of 2										
			A	<b>B</b>	Θ	0	<b>(3</b>	G			

## **HOW TO ORDER**

Indicate the following information on order form:

- 1. Quantity of each item.
- Model number, including options. See
   "How To Build a Model Number".
- 3. Any special service required.

Note:  $\bullet$  The  $\square$  indicates that a choice is required.

- $\bullet$  The absence of the  $\square$  indicates that no choice is required.
- Alpha-numeric characters in place of

   □ indicate that no other alternatives
   are available.

## **HOW TO BUILD A MODEL NUMBER**

- A Select basic model.
- Select non-contrast or fabric contrast 1.

  Refer to the KI Color Addendum or KI
  Fabrics & Finishes binder.
- Select wood finish color.
  Refer to the KI Color Addendum or KI
  Fabrics & Finishes binder.
  For Kensington Maple add upcharge.
- Select arm option.

WAC - Wood armcaps (pair)
PAC - Black poly (pair); add \$161

Select fire code.

NFR - Compliance to TB 117-2013
FR - Compliance to TB 133
See pricing column for TB133 upcharge.

Select moisture barrier.

NMB - No moisture barrier
MB - Moisture barrier
See pricing column for moisture barrier

## **KENSINGTON MAPLE UPCHARGE**

Kensington Maple requires extended leadtimes.

Model

SRGOA/(RF/LF) \$48 SRGCA/(RF/LF) \$10



Soltice®
Glider Replacement Parts

Gra C.O		Grad C	de	Gra	de	Gra E & C.O		Gra F	de	Gra G	de	Gra H	ade	Gr I	ade	Gr J	ade	Gr K	ade	ade .eather	ade Leather	TB133 add to price		Moistu Barrier add to price	•
\$	829	\$	844	\$	869	\$	899	\$	919	\$	959	\$	999	\$	1051	\$	1150	\$	1193	\$ 1351	\$ 1551	\$	59	\$	39
\$	879	\$	891	\$	912	\$	934	\$	950	\$	978	\$	1008	\$	1046	\$	1123	\$	1196	\$ 1274	\$ 1422	\$	43	\$	30
																							N/A		N/A
																							N/A		N/A
\$	802	\$	818	\$	844	\$	874	\$	893	\$	934	\$	974	\$	1024	\$	1126	\$	1224	\$ 1325	\$ 1527	\$	59	\$	39
	802		818		844		874		893		934		974		1024		1126		1224	1325	1527		59		39
													, and the second						•	, and the second	•		N/A	•	N/A

#### INFORMATION

#### C.O.M. Requirements

C.O.M. yardage requirements listed above are based on plain goods 54" wide. If less than 54" wide or fabrics requiring matching (stripes, plaids, prints, large patterns), additional yardage will be needed. Consult C.O.M. matrix on the Ordering C.O.M. and C.O.L. page for additional yardage needed. For C.O.M. fabric sent to KI-High Point on multiple rolls, add an additional yard of fabric per roll to the yardage requirements.

## C.O.L. Requirements

Figure 18 sq. ft. of leather (C.O.L.) for each yard shown (i.e.,  $4.75 \times 18 = 85.5 \text{ sq. ft.}$ ).

## **Contrasting Upholstery**

When contrasting fabric is chosen, price at highest in-grade.

#### **Moisture Barrier**

Moisture barrier is applied underneath the fabric cover as a means of protecting the foam. Not available with TB133

## California TB133 Fire Safety Code

The above seating products can be manufactured using the appropriate flame-retardant materials and fabric selections for compliance to California Technical Bulletin 133. Please contact KI customer service for fabric compliance. Not available with moisture barrier.

#### Construction

Models SOG & SPG Frame constructed of kiln-dried lumber and laminated hardwood plywood. Exposed wood components finished with catalyzed varnish (specify finish when ordering). Tight seats constructed with universal 7.5-gauge sinuous wire springs. Tight back sprung with stretch strap webbing stapled into position. Multiple densities of polyurethane foam covered with a layer of .75 super soft foam. Seats, backs and arms are field replaceable. Metal ring base glider utilizes full 51 ball bearing race at all glide points for smooth operation.

#### **SPECIAL SERVICES**

## **Special Carton Marking**

With specially marked information

N/C

## Shipping

Ships assembled unless replacement parts which ship knocked down, FOB High Point, NC 27263, freight prepaid. Freight class 175

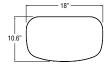
#### General Information



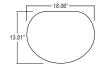
Soltice® 1.5 Recliner

Dimensions		
Overall width	32-1/8"	
Overall depth	35"	
Overall height	45"	
Seat width	24"	
Seat depth	20"	
Seat height from floor	20"	
Arm height at front of arm (highest point)	25-1/2"	

## **Tablet Arm Options**



Top-Mounted Articulating Revolving Tablet



Side-Mounted Articulating Fold-Down Tablet



Caster - Locked Position

## **SPECIFICATIONS**

#### **Complimentary Furniture**

The following lounge collections offer complimentary furniture that creates continuity and a cohesive look throughout a facility. These complimentary pieces can be found in other sections of the KI price list.

SOLTICE HEATLHCARE SEATING - Soltice Multiple Seating, Soltice Guest Seating, Soltice Lounge Seating, LaResta Day Bed (FDS/SL).

#### **UPHOLSTERY INFORMATION**

#### C.O.M. Fabric

For C.O.M. fabric sent to KI-High Point on multiple rolls, add an additional yard of fabric per roll to the yardage requirement. Multiple rolls have shorter pieces of fabric on them and do not allow nesting and stacking of the fabric to achieve the best yield as is done with one large roll. This results in yardage shortages and requests for additional fabric from the client, which can delay an order. For each roll that is sent, one yard needs to be added to one of the rolls, not separately.

#### **Fabric Disclaimer**

Fabric will be applied as swatched by the fabric manufacturer. Fabric that is required to be applied differently than is swatched will need a Special Cost Request written specifying the direction the fabric is to be applied. The posted standard lead time will apply to the Special Cost Request.

#### FINISH INFORMATION

#### **SPECIAL FINISH MATCHES**

KI can match special finish requests at an upcharge of \$70 List per item, up to 12 or a maximum charge of \$847 List per order per color. Special finish requests must be sent to your KI customer service representative.

Upon receipt from KI, the finishing department will prepare a "strike-off" which will be sent to the customer for approval.

The approval form accompanying the strikeoff should be faxed to your KI customer service representative. Upon receipt of the signed approval form, KI will proceed with the order. Disapproved samples may be sent back to KI directly with an explanation of disapproval. A Special Finish Number (SFN) will be assigned to this finish sample for future reference or reorders

Soltice® 1.5
General Information



Recline

			MODEL N	IUMBER							
	Features	СОМ	Basic Model	Non-Contrast or Fabric Contrast 1	Fabric Contrast 2	I.V. Pole	Catheter Attach- ment	Magazine Pouch	Arm Cap	Wood Finish	Approx. Packaged Weight
	Non-Contrast	5.5 yd	SR15/NC								150.0#
	Contrast		SR15/FC								150.0#
2											
8											
SORL2											
Recliner (Closed Arm)											
• 1 = Back and arms (Fabric Contrast											
1) C.O.M. = 4.5 yd											
• 2 = Seat (Fabric Contrast 2) C.O.M. =											
1.5 yd											
Optional magazine rack (Fabric											
Contrast 1) C.O.M. = .5 yd											
										_	
			A	•	Θ	0	④	•	Θ	0	

## HOW TO ORDER

Indicate the following information on order form:

- 1. Quantity of each item.
- 2. Model number, including options. See "How To Build a Model Number".
- 3. Any special service required.

Note:  $\bullet$  The  $\square$  indicates that a choice is required.

- $\bullet$  The absence of the  $\square$  indicates that no choice is required.
- Alpha-numeric characters in place of

   □ indicate that no other alternatives
   are available.

#### **HOW TO BUILD A MODEL NUMBER**

- A Select basic model.
- ③Select non-contrast or fabric contrast 1. Refer to the <u>KI Color Addendum</u> or <u>KI Fabrics & Finishes binder</u>.
- Select fabric contrast 2.

  Refer to the KI Color Addendum or KI
  Fabrics & Finishes binder.

Select I.V. pole (facing).

VS - No pole

LRFIV - Left facing rear; add \$323
RFFIV - Right facing front; add \$323
RRFIV - Right facing rear; add \$323
If optional magazine pouch is specified,
only Left-facing-rear (LRFIV) or No pole
(NS) can be specified.

Select catheter bag attachment hook (facing).

NCA - No catheter attachment

NCA - No catheter attachment
LRCA - Left facing rear; add \$54

RFCA - Right facing front; add \$54 RRCA - Right facing rear; add \$54

If optional I.V. pole is specified, catheter attachment can not be specified in the same location.

Select magazine pouch.

NMR - No magazine pouch
RFP - Right side pouch (requires
add'l fabric; matches arm); add \$206
Magazine pouch fabric will match arm
fabric selection

GSelect arm option.

PAC - Black poly (pair); add \$164

WAC - Wood (standard)

Select wood finish color.
Refer to the <u>KI Color Addendum</u> or <u>KI Fabrics & Finishes binder</u>.





Grade C.O.M.	Grade C	Grade D	Grade E & C.O.L.	Grade F	Grade G	Grade H	Grade I	Grade J	Grade K	Grade L Leather	Grade M Leather
\$ 3762	\$ 3994	\$ 4064	\$ 4142	\$ 4192	\$ 4293	\$ 4395	\$ 4519	\$ 4773	\$ 5025	\$ 5279	\$ 5786
3848	4081	4150	4229	4278	4379	4481	4608	4860	5114	5365	5873

#### **KENSINGTON MAPLE UPCHARGE**

Kensington Maple requires extended leadtimes.

Soltice 1.5 Recliner \$10

## INFORMATION

Moisture Barrier \$149

## C.O.M. Requirements

C.O.M. yardage requirements listed above are based on plain goods 54" wide. If less than 54" wide or fabrics requiring matching (stripes, plaids, prints, large patterns), additional yardage will be needed. Consult C.O.M. matrix on the Ordering C.O.M. and C.O.L. page for addtional yardage needed. For C.O.M. fabric sent to KI-High Point on multiple rolls, add an additional yard of fabric per roll to the yardage requirements.

## C.O.L. Requirements

Figure 18 sq. ft. of leather (C.O.L.) for each yard shown (i.e., 4.75 x 18 = 85.5 sq. ft.).

## **Contrasting Upholstery**

When contrasting fabric is chosen, price at highest in-grade.

#### Minimum Fabric/Leather Quantity

Minimum order for fabric is 1 yard. Minimum order for leather is 1 hide (approximately 50 sq. ft).

#### Construction

Wood arms and armcaps (field replaceable) constructed of kiln-dried hardwood. Recliner mechanism constructed of flat and tubular steel bolted to wood arms at 16 locations. Ottoman mechanism constructed of 14-gauge steel mounted to chair frame. Back shell is 1" hardwood plywood (7 ply), glued and stapled. Seat shell is 1" hardwood plywood (7 ply). Cushioning of multiple densities of polyurethane foam. Seat and back are field replaceable. Ottoman is field replaceable. Soft touch ottoman release and push/pull handles.

## **SPECIAL SERVICES**

## **Special Carton Marking**

With specially marked information

N/C

## Shipping

Ships assembled, FOB High Point, NC 27263, freight prepaid. Freight class 250.

Recline

			MODEL NUMBER								
	Features	СОМ	Basic Model	Non-Contrast or Fabric Contrast 1	Fabric Contrast 2	I.V. Pole	Catheter Attach- ment	Magazine Pouch	Arm Cap	Wood Finish	Laminate Color
SORL2	Right facing	5.5 yd	SR15/NC/RFT/LT								
Recliner (w/Laminate Top, Side- Mounted Articulating Fold-Down Tablet) - Non-contrast											
SORL2	Right facing		SR15/FC/RFT/LT								
Recliner (w/Laminate Top, Side- Mounted Articulating Fold-Down Tablet) - Contrast											
<ul> <li>1 = Back, arms and footrest (Fabric Contrast 1) C.O.M. = 4.5 yd</li> <li>2 = Seat (Fabric Contrast 2) C.O.M. = 1.75 yd</li> </ul>											
Optional magazine rack (Fabric Contrast 1) C.O.M. = .5 yd											
SORL2	Left facing Right facing	5.5 yd 5.5 yd	SR15/NC/LFRT/LT SR15/NC/RFRT/LT								
Recliner (w/Laminate Top, Top- Mounted Articulating Revolving Tablet) - Non-contrast											
SORL2	Left facing Right facing		SR15/FC/LFRT/LT SR15/FC/RFRT/LT								
Recliner (w/Laminate Top, Top- Mounted Articulating Revolving Tablet) - Contrast											
<ul> <li>1 = Back, arms and footrest (Fabric Contrast 1) C.O.M. = 4.5 yd</li> <li>2 = Seat (Fabric Contrast 2) C.O.M. = 1.75 yd</li> </ul>											
Optional magazine rack (Fabric Contrast 1) C.O.M. = .5 yd											
			A	<b>B</b>	Θ	0	<b>(3</b>	•	Θ	0	0

## HOW TO ORDER

Indicate the following information on order form:

- 1. Quantity of each item.
- 2. Model number, including options. See "How To Build a Model Number".
- 3. Any special service required.

Note:  $\bullet$  The  $\square$  indicates that a choice is required.

- $\bullet$  The absence of the  $\square$  indicates that no choice is required.
- Alpha-numeric characters in place of

   indicate that no other alternatives are available.

## **HOW TO BUILD A MODEL NUMBER**

- A Select basic model.
- ③ Select non-contrast or fabric contrast 1. Refer to the <u>KI Color Addendum</u> or <u>KI</u> <u>Fabrics & Finishes binder</u>.
- Select fabric contrast 2.

  Refer to the <u>KI Color Addendum</u> or <u>KI</u>

  <u>Fabrics & Finishes binder</u>.

OSelect I.V. pole (facing).

NS - No pole

LRFIV - Left facing rear; add \$323
RFFIV - Right facing front; add \$323

RRFIV - Right facing rear; add \$323 If top articulating table is specified, table, I.V. pole and/or catheter bag attachment must all be specified in unique locations. If optional magazine pouch is specified, only Left-facing-rear (LRFIV) or No pole (NS) can be specified.

Left facing = right-handed when seated Right facing = left-handed when seated Select catheter bag attachment hook

(facing).

NCA - No catheter attachment
LRCA - Left facing rear; add \$54

RFCA - Right facing front; add \$54
RRCA - Right facing rear; add \$54

If top articulating table is specified, table, I.V. pole and/or catheter bag attachment must all be specified in unique locations.

Select magazine pouch.

NMR - No magazine pouch RFP - Right side pouch (requires add'l fabric; matches arm); add \$206 Magazine pouch fabric will match arm fabric selection

GSelect arm option.

PAC - Black poly (pair); add \$164 WAC - Wood (standard) Select wood finish color.

Refer to the <u>KI Color Addendum</u> or <u>KI Fabrics & Finishes binder</u>.

Select laminate color. Refer to the KI Color Addendum or KI Fabrics & Finishes binder.

Recline

Approx. Packaged Weight		ade D.M.	Gr C	ade	Gra D	ade	Gra E 8 C.0	x	Gı F	rade	Gr G	ade	Gr H	ade	( [	Gra I	ade	Gra J	ade	Gr K	ade		ade _eather		ade Leathe
155.0#	\$	4194	\$	4426	\$	4497	\$	4574	\$	4623	\$	4725	\$	482	6 5	\$	4951	\$	5207	\$	5458	\$	5700	\$	6216
155.0#	\$	4280	\$	4513	\$	4584	\$	4662	\$	4712	\$	4812	\$	491:	2 :	\$	5049	\$	5293	\$	5544	\$	5798	\$	6304
10010#	Ψ	.200	Ψ	10.10	•	.00	Ψ	1002	•	=	•	.0.2	<b>.</b>			*	00.0	Ψ	0200	•		<b>.</b>	0.00	Ψ	
155.0# 155.0#	\$	4194 4194	\$	4426 4426	\$	4497 4497	\$	4574 4574	\$	4623 4623	\$	4725 4725	\$	482			4951 4951	\$	5207 5207	\$	5458 5458	\$	5700 5700	\$	6216 6216
155.0# 155.0#	\$	4280 4280	\$	4513 4513	\$	4584 4584	\$	4662 4662	\$	4712 4712	\$	4812 4812	\$	491: 491:			5049 5049	\$	5293 5293	\$	5544 5544	\$	5798 5798	\$	6304 6304

## KENSINGTON MAPLE UPCHARGE

Kensington Maple requires extended leadtimes. Model

Soltice 1.5 Recliner \$10

## INFORMATION

Moisture Barrier \$149

## C.O.M. Requirements

C.O.M. yardage requirements listed above are based on plain goods 54' wide. If less than 54" wide or fabrics requiring matching (stripes, plaids, prints, large patterns), additional yardage will be needed. Consult C.O.M. matrix on the Ordering C.O.M. and C.O.L. page for additional yardage needed. For C.O.M. fabric sent to KI-High Point on multiple rolls, add an additional yard of fabric per roll to the yardage requirements.

#### C.O.L. Requirements

Figure 18 sq. ft. of leather (C.O.L.) for each yard shown (i.e.,  $4.75 \times 18 = 85.5 \text{ sq. ft.}$ ).

#### **Contrasting Upholstery**

When contrasting fabric is chosen, price at highest in-grade.

#### Minimum Fabric/Leather Quantity

Minimum order for fabric is 1 yard. Minimum order for leather is 1 hide (approximately 50 sq. ft).

#### Construction

Wood arms and armcaps (field replaceable) constructed of kiln-dried hardwood. Recliner mechanism constructed of flat and tubular steel bolted to wood arms at 16 locations. Ottoman mechanism constructed of 14-gauge steel mounted to chair frame. Back shell is 1" hardwood plywood (7 ply), glued and stapled. Seat shell is 1" hardwood plywood (7 ply). Cushioning of multiple densities of polyurethane foam. Seat and back are field replaceable. Ottoman is field replaceable. Soft touch ottoman release and push/pull handles.

## **SPECIAL SERVICES**

## **Special Carton Marking**

With specially marked information

N/C

## Shipping

Ships assembled, FOB High Point, NC 27263, freight prepaid. Freight class 250.

ORL2 cetiner (w/Veneer Top, Side-Mounted riculating Fold-Down Tablet) - Non-notrast  Right facing ORL2 cetiner (w/Veneer Top, Side-Mounted riculating Fold-Down Tablet) - Non-notrast  Right facing ORL2 cetiner (w/Veneer Top, Side-Mounted riculating Fold-Down Tablet) - Non-notrast  1 = Back, arms and footrest (Fabric Contrast 1) c.O.M. = 4.5 yd ORL2 Right facing Side-Mounted riculating Revolving Tablet) - Non-notrast  Left facing Right facing Side-Mounted riculating Revolving Tablet) - Non-notrast  Left facing Right facing SR15/FC/RFT/VT ORL2 SR15/FC/RFT/VT ORL2 Right facing SR15/FC/RFT/VT ORL2 SR15/FC/RFT/VT O												
Right facing S.5 yd SR15/RC/RFT/VT Contrast 1 2 Contrast No. 2 Con				MODEL NUMBER								
ORL2  ecliner (w/Veneer Top, Side-Mounted riculating Fold-Down Tablet) - Non-ntrast  ORL2  ecliner (w/Veneer Top, Side-Mounted riculating Fold-Down Tablet) - ORL2  ecliner (w/Veneer Top, Side-Mounted riculating Fold-Down Tablet) - ORL2  1 = Back, arms and footrest (Fabric Contrast 1) C.O.M. = 4.5 yd  Optional magazine rack (Fabric Contrast 1) C.O.M. = 5.5 yd  RIght facing S.5 yd SR15/NC/LFRT/VT ORLD ORLD ORLD ORLD ORLD ORLD ORLD ORLD				Model	or Fabric Contrast 1	Contrast	Pole	Attach- ment	Pouch		Finish	Color
actiner (w/veneer Top. Side-Mounted ricurating Fold-Down Tablet) - Non- mintaxt  Right facing  Right facing  Right facing  Right facing  SR15/FC/RFT/VT  CORL2  scliner (w/veneer Top. Side-Mounted ricurating Fold-Down Tablet) - ontrast  1 = Back, arms and footrest (Fabric Contrast 1) C.O.M. = 4.5 yd  Optional magazine rack (Fabric Contrast 1) C.O.M. = 5.5 yd  Right facing  SR15/FC/LFRT/VT  CORL2  Right facing  SR15/FC/LFRT/VT  CORL2  Right facing  SR15/FC/LFRT/VT  CORL2  SR15/FC/LFR		Right facing	5.5 yd	SR15/NC/RFT/VT								
Right facing  Right facing  Right facing  Right facing  SR15/FC/RFT/VT  CR12  Right facing  Right facing  SR15/FC/RFT/VT  CR12  Right facing  Right fa	SORL2											
ORL2  cecliner (w/Veneer Top, Side-Mounted riticulating Fold-Down Tablet) - ontrast  1 = Back, arms and footrest (Fabric Contrast 1) C. O.M. = 4.5 yd  2 = Seat (Fabric Contrast 2) C. O.M. = 1.75 yd  ORL2  cecliner (w/Veneer Top, Top-Mounted riticulating Revolving Tablet) - Non-notrast  Left facing S.5 yd SR15/RC/LFRT/VT	Recliner (w/Veneer Top, Side-Mounted Articulating Fold-Down Tablet) - Non- contrast											
ORL2  cecliner (w/Veneer Top, Side-Mounted riticulating Fold-Down Tablet) - ontrast  1 = Back, arms and footrest (Fabric Contrast 2) C.O.M. = 1.75 yd  Optional magazine rack (Fabric Contrast 2) C.O.M. = 1.75 yd  Left facing S.5 yd SR15/NC/LFRT/VT OPEN OPEN OPEN OPEN OPEN OPEN OPEN OPEN		Right facing		SR15/FC/RFT/VT								
ecliner (w/Veneer Top, Side-Mounted riculating Fold-Down Tablet) - ontrast  1 = Back, arms and footrest (Fabric Contrast 1) C.O.M. = 4.5 yd  2 = Seat (Fabric Contrast 2) C.O.M. = 1.75 yd  Optional magazine rack (Fabric Contrast 2) C.O.M. = 1.75 yd  Left facing S.5 yd SR15/NC/LFRT/VT   One one of the contrast 1) C.O.M. = 5.5 yd  Right facing S.5 yd SR15/NC/LFRT/VT   One one of the contrast 1) C.O.M. = 1.75 yd  Left facing S.5 yd SR15/NC/LFRT/VT   One one of the contrast 1) C.O.M. = 1.75 yd  Left facing S.5 yd SR15/NC/LFRT/VT   One one of the contrast 1) C.O.M. = 1.75 yd  Left facing SR15/FC/LFRT/VT   One one of the contrast 1) C.O.M. = 1.75 yd  Left facing SR15/FC/LFRT/VT   One one of the contrast 1) C.O.M. = 4.5 yd   Optional magazine rack (Fabric Contrast 1) C.O.M. = 5 yd	A A. 2 3											
Ticulating Fold-Down Tablet) - ontrast  1 = Back, arms and footrest (Fabric Contrast 1) C.O.M. = 4.5 yd  2 = Seat (Fabric Contrast 2) C.O.M. = 1.75 yd  Optional magazine rack (Fabric Contrast 1) C.O.M. = 5.5 yd  Right facing												
Contrast 1) C.O.M. = 4.5 yd 2 = Seat (Fabric Contrast 2) C.O.M. = 1.75 yd  Optional magazine rack (Fabric Contrast 1) C.O.M. = 5.5 yd  Optional magazine rack (Fabric Contrast 1) C.O.M. = 5.5 yd  Right facing S.5 yd Right facing SR15/NC/RFRT/VT SR15/NC/RFRT/VT SR15/NC/RFRT/VT SR15/RC/LFRT/VT SR15/RC/LF	Recinier (w/veneer 10p, Side-Mounted Articulating Fold-Down Tablet) - Contrast											
Optional magazine rack (Fabric Contrast 1) C.O.M. = .5 yd  Right facing S.5 yd Right facing S.5 yd Right facing S.5 yd Right facing S.5 yd Right facing S.5 yd Right facing S.5 yd Right facing S.5 yd Right facing S.5 yd Right facing S.5 yd Right facing SR15/NC/RFRT/VT SR												
Contrast 1) Č.O.M. = .5 yd    Left facing   S.5 yd   SR15/NC/LFRT/VT	1.75 yd `											
Right facing 5.5 yd SR15/NC/RFRT/VT	<ul> <li>Optional magazine rack (Fabric Contrast 1) C.O.M. = .5 yd</li> </ul>	l eft feeter	5.5l	OD45/NO/LEDTA/T								
ecliner (w/Veneer Top, Top-Mounted ritculating Revolving Tablet) - Non- ontrast  Left facing Right facing SR15/FC/LFRT/VT SR15/FC/RFRT/VT SR15	SORL2	Ū	-									
Right facing  SR15/FC/RFRT/VT  ORL2  ecliner (w/Veneer Top, Top-Mounted rticulating Revolving Tablet) - ontrast  1 = Back, arms and footrest (Fabric Contrast 1) C.O.M. = 4.5 yd  2 = Seat (Fabric Contrast 2) C.O.M. = 1.75 yd  Optional magazine rack (Fabric Contrast 1) C.O.M. = 5 yd	Recliner (w/Veneer Top, Top-Mounted Articulating Revolving Tablet) - Non- Contrast	Thight laoning	0.0 yu									
ORL2  ecliner (w/Veneer Top, Top-Mounted rticulating Revolving Tablet) - ontrast  1 = Back, arms and footrest (Fabric Contrast 1) C.O.M. = 4.5 yd  2 = Seat (Fabric Contrast 2) C.O.M. = 1.75 yd  Optional magazine rack (Fabric Contrast 1) C.O.M. = 5 yd		Left facing		SR15/FC/LFRT/VT								
ecliner (w/Veneer Top, Top-Mounted rticulating Revolving Tablet) - ontrast  1 = Back, arms and footrest (Fabric Contrast 1) C.O.M. = 4.5 yd 2 = Seat (Fabric Contrast 2) C.O.M. = 1.75 yd  Optional magazine rack (Fabric Contrast 1) C.O.M. = .5 yd		Right facing		SR15/FC/RFRT/VT								
ecliner (w/Veneer Top, Top-Mounted rticulating Revolving Tablet) - ontrast  1 = Back, arms and footrest (Fabric Contrast 1) C.O.M. = 4.5 yd 2 = Seat (Fabric Contrast 2) C.O.M. = 1.75 yd  Optional magazine rack (Fabric Contrast 1) C.O.M. = .5 yd	20010											
rticulating Revolving Tablet) - ontrast  1 = Back, arms and footrest (Fabric Contrast 1) C.O.M. = 4.5 yd 2 = Seat (Fabric Contrast 2) C.O.M. = 1.75 yd  Optional magazine rack (Fabric Contrast 1) C.O.M. = .5 yd												
Contrast 1) C.O.M. = 4.5 yd 2 = Seat (Fabric Contrast 2) C.O.M. = 1.75 yd  Optional magazine rack (Fabric Contrast 1) C.O.M. = .5 yd	Recliner (w/Veneer Top, Top-Mounted Articulating Revolving Tablet) - Contrast											
1.75 yd  Optional magazine rack (Fabric Contrast 1) C.O.M. = .5 yd												
Contrast 1) C.O.M. = .5 yd												
	Optional magazine rack (Fabric Contrast 1) C.O.M. = .5 yd											
	•			A	3	Θ	0	<b>3</b>	<b>3</b>	Ө	0	0

## **HOW TO ORDER**

Indicate the following information on order

- 1. Quantity of each item.
- 2. Model number, including options. See "How To Build a Model Number".
- 3. Any special service required.

Note: • The  $\square$  indicates that a choice is required.

- $\bullet$  The absence of the  $\square$  indicates that no choice is required.
- · Alpha-numeric characters in place of  $\square$  indicate that no other alternatives are available.

## **HOW TO BUILD A MODEL NUMBER**

- A Select basic model.
- BSelect non-contrast or fabric contrast 1. Refer to the KI Color Addendum or KI Fabrics & Finishes binder.
- Select fabric contrast 2. Refer to the KI Color Addendum or KI Fabrics & Finishes binder.

DSelect I.V. pole (facing).

- No pole

- Left facing rear; add \$323 - Right facing front; add \$323 RRFIV - Right facing rear; add \$323

If top articulating table is specified, table, I.V. pole and/or catheter bag attachment must all be specified in unique locations. If optional magazine pouch is specified, only Left-facing-rear (LRFIV) or No pole (NS) can be specified.

Left facing = right-handed when seated Right facing = left-handed when seated Select catheter bag attachment hook

(facing).

- No catheter attachment LRCA - Left facing rear; add \$54 - Right facing front; add \$54 - Right facing rear; add \$54

If top articulating table is specified, table, I.V. pole and/or catheter bag attachment must all be specified in unique locations.

Select magazine pouch.

- No magazine pouch - Right side pouch (requires add'l fabric; matches arm); add \$206 Magazine pouch fabric will match arm fabric selection

GSelect arm option.

PAC - Black poly (pair); add \$164 - Wood (standard)

- Select wood finish color. Refer to the  $\underline{\text{KI Color Addendum}}$  or  $\underline{\text{KI}}$ Fabrics & Finishes binder.
- Select veneer color. Refer to the KI Color Addendum or KI Fabrics & Finishes binder.

Recline

Approx. Packaged Weight	Grade C.O.M.	Grade C	Grade D	Grade E & C.O.L.	Grade F	Grade G	Grade H	Grade I	Grade J	Grade K	Grade L Leather	Grade M Leather
155.0#	\$ 4194	\$ 4426	\$ 4497	\$ 4574	\$ 4623	\$ 4725	\$ 4826	\$ 4951	\$ 5207	\$ 5458	\$ 5700	\$ 6216
		A 1=10										
155.0#	\$ 4280	\$ 4513	\$ 4584	\$ 4662	\$ 4712	\$ 4812	\$ 4912	\$ 5049	\$ 5293	\$ 5544	\$ 5798	\$ 6304
155.0#	\$ 4194	\$ 4426	\$ 4497	\$ 4574	\$ 4623	\$ 4725	\$ 4826	\$ 4951	\$ 5207	\$ 5458	\$ 5700	\$ 6216
155.0#	4194	4426	4497	4574	4623	4725	4826	4951	5207	5458	5700	6216
155.0#	\$ 4280	\$ 4513	\$ 4584	\$ 4662	\$ 4712	\$ 4812	\$ 4912	\$ 5049	\$ 5293	\$ 5544	\$ 5798	\$ 6304
155.0#	4280	4513	4584	4662	4712	4812	4912	5049	5293	5544	5798	6304

#### **KENSINGTON MAPLE UPCHARGE**

Kensington Maple requires extended leadtimes. Model

Soltice 1.5 Recliner \$10

## INFORMATION

Moisture Barrier \$149

## C.O.M. Requirements

C.O.M. yardage requirements listed above are based on plain goods 54' wide. If less than 54" wide or fabrics requiring matching (stripes, plaids, prints, large patterns), additional yardage will be needed. Consult C.O.M. matrix on the Ordering C.O.M. and C.O.L. page for additional yardage needed. For C.O.M. fabric sent to KI-High Point on multiple rolls, add an additional yard of fabric per roll to the yardage requirements.

#### C.O.L. Requirements

Figure 18 sq. ft. of leather (C.O.L.) for each yard shown (i.e.,  $4.75 \times 18 = 85.5 \text{ sq. ft.}$ ).

#### **Contrasting Upholstery**

When contrasting fabric is chosen, price at highest in-grade.

#### Minimum Fabric/Leather Quantity

Minimum order for fabric is 1 yard. Minimum order for leather is 1 hide (approximately 50 sq. ft).

#### Construction

Wood arms and armcaps (field replaceable) constructed of kiln-dried hardwood. Recliner mechanism constructed of flat and tubular steel bolted to wood arms at 16 locations. Ottoman mechanism constructed of 14-gauge steel mounted to chair frame. Back shell is 1" hardwood plywood (7 ply), glued and stapled. Seat shell is 1" hardwood plywood (7 ply). Cushioning of multiple densities of polyurethane foam. Seat and back are field replaceable. Ottoman is field replaceable. Soft touch ottoman release and push/pull handles.

## **SPECIAL SERVICES**

## **Special Carton Marking**

With specially marked information

N/C

## Shipping

Ships assembled, FOB High Point, NC 27263, freight prepaid. Freight class 250.

# Soltice® II General Information



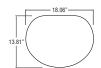
Soltice® II Recliner

Dimensions							
Overall width	32-1/8"						
Overall depth	35"						
Overall height	47"						
Seat width	24"						
Seat depth	20"						
Seat height from floor	22"						
Seat height from footrest	18-1/2"						
Arm height at front of arm (highest point)	27-1/2"						

## **Tablet Arm Options**



Top-Mounted Articulating Revolving Tablet



Side-Mounted Articulating Fold-Down Tablet

#### **SPECIFICATIONS**

## **Complimentary Furniture**

The following lounge collections offer complimentary furniture that creates continuity and a cohesive look throughout a facility. These complimentary pieces can be found in other sections of the price list.

SOLTICE HEALTHCARE SEATING - Soltice Multiple Seating, Soltice Guest Seating, Soltice Lounge Seating, LaResta Day Bed (FDS/SL)

#### **UPHOLSTERY INFORMATION**

## C.O.M. Fabric

For C.O.M. fabric sent to KI-High Point on multiple rolls, add an additional yard of fabric per roll to the yardage requirement. Multiple rolls have shorter pieces of fabric on them and do not allow nesting and stacking of the fabric to achieve the best yield as is done with one large roll. This results in yardage shortages and requests for additional fabric from the client, which can hold up the order. For each roll that is sent, one yard needs to be added and needs to be added to one of the rolls, not separately.

## Fabric Disclaimer

Fabric will be applied as swatched by the fabric manufacturer. Fabric that is required to be applied differently than is swatched will need a Special Cost Request written specifying the direction the fabric is to be applied. The posted standard lead time will apply to the Special Cost Request.

#### FINISH INFORMATION

#### **SPECIAL FINISH MATCHES**

KI can match special finish requests at an upcharge of \$70 List per item, up to 12 or a maximum charge of \$847 List per order per color. Special finish requests must be sent to your KI customer service representative.

Upon receipt from KI, the finishing department will prepare a "strike-off" which will be sent to the customer for approval.

The approval form accompanying the strikeoff should be faxed to your KI customer service representative. Upon receipt of the signed approval form, KI will proceed with the order. Disapproved samples may be sent back to KI directly with an explanation of disapproval. A Special Finish Number (SFN) will be assigned to this finish sample for future reference or reorders



Soltice® II
General Information

#### Recline

			MODEL	NUMBER										
	Features	СОМ	Basic Model	Non-Contrast or Fabric Contrast 1	Fabric Contrast 2	I.V. Pole	Catheter Attach- ment	Magazine Pouch	Arm Cap	Wood Finish	Approx. Packaged Weight			
	Non-Contrast	5.5 yd	SRII/NC								155.0#			
$\mathcal{M}$	Contrast		SRII/FC								155.0#			
1														
1 2														
SORL2														
Recliner (Closed Arm)														
• 1 = Back and arms (Fabric Contrast														
1) C.O.M. = 4.5 yd														
• 2 = Seat (Fabric Contrast 2) C.O.M. =														
1.5 yd														
Optional magazine rack (Fabric														
Contrast 1) C.O.M. = .5 yd														
			0	3	Θ	0	<b>(3</b>	G	Ф	0				

#### **HOW TO ORDER**

Indicate the following information on order form:

- 1. Quantity of each item.
- 2. Model number, including options. See "How To Build a Model Number".
- 3. Any special service required.

Note:  $\bullet$  The  $\square$  indicates that a choice is required.

- $\bullet$  The absence of the  $\square$  indicates that no choice is required.
- Alpha-numeric characters in place of

   □ indicate that no other alternatives
   are available.

# HOW TO BUILD A MODEL NUMBER

- A Select basic model.
- ③Select non-contrast or fabric contrast 1. Refer to the <u>KI Color Addendum</u> or <u>KI Fabrics & Finishes binder</u>.
- Select fabric contrast 2.

  Refer to the KI Color Addendum or KI
  Fabrics & Finishes binder.

Select I.V. pole (facing).

NS - No pole

LRFIV - Left facing rear; add \$323
RFFIV - Right facing front; add \$323
RRFIV - Right facing rear; add \$323
If optional magazine pouch is specified,
only Left-facing-rear (LRFIV) or No pole
(NS) can be specified.

Select catheter bag attachment hook (facing).

NCA - No catheter attachment

NCA - No catheter attachment
LRCA - Left facing rear; add \$54

RFCA - Right facing front; add \$54
RRCA - Right facing rear; add \$54

If optional I.V. pole is specified, catheter attachment can not be specified in the same location.

Select magazine pouch.

NMR - No magazine pouch
RFP - Right side pouch (requires
add'l fabric; matches arm); add \$206
Magazine pouch fabric will match arm
fabric selection

**G**Select arm option.

WAC - Wood armcaps (pair)

C - Black poly (pair); add \$164

Select wood finish color.
Refer to the KI Color Addendum or KI
Fabrics & Finishes binder.





Grade Grade Grade E.& Grade Grade Grade C.O.M. C D C.O.L. F G H I	Grade J	Grade K	Grade L Leather	Grade M Leather
\$ 4713  \$ 4944  \$ 5014  \$ 5091  \$ 5141  \$ 5243  \$ 5342  \$ 5471	1 \$ 5724	\$ 5976	\$ 6229	\$ 6735
4798 5032 5100 5179 5227 5330 5431 5557	7 5808	6064	6316	6821

#### **Kensington Maple Upcharge**

Kensington Maple requires extended leadtimes.
Model
Soltice II Recliner \$10

# INFORMATION

Moisture Barrier \$149

# C.O.M. Requirements

C.O.M. yardage requirements listed above are based on plain goods 54' wide. If less than 54" wide or fabrics requiring matching (stripes, plaids, prints, large patterns), additional yardage will be needed. Consult C.O.M. matrix on the Ordering C.O.M. and C.O.L. page for additional yardage needed. For C.O.M. fabric sent to KI-High Point on multiple rolls, add an additional yard of fabric per roll to the yardage requirements.

### C.O.L. Requirements

Figure 18 sq. ft. of leather (C.O.L.) for each yard shown (i.e.,  $4.75 \times 18 = 85.5 \text{ sq. ft.}$ ).

### **Contrasting Upholstery**

When contrasting fabric is chosen, price at highest in-grade.

#### Minimum Fabric/Leather Quantity

Minimum order for fabric is 1 yard. Minimum order for leather is 1 hide (approximately 50 sq. ft).

#### Construction

Wood arms and armcaps (field replaceable) constructed of kiln-dried hardwood. Recliner mechanism constructed of flat and tubular steel bolted to wood arms at 16 locations. Ottoman mechanism constructed of 14-gauge steel mounted to chair frame. Back shell is 1" hardwood plywood (7 ply), glued and stapled. Seat shell is 1" hardwood plywood (7 ply). Cushioning of multiple densities of polyurethane foam. Seat and back are field replaceable. Ottoman is field replaceable. Soft touch ottoman release and push/pull handles. 5" sealed casters engaged with a foot-actuated central locking/ braking caster system.

#### **SPECIAL SERVICES**

#### **Special Carton Marking**

With specially marked information

N/C

### Shipping

Ships assembled, FOB High Point, NC 27263, freight prepaid. Freight class 250.

Recline

Right facing S.5 yd SRIVNC/RFT/LT COCCURRENT CONTROL TO CONTROL TO COCCURRENT												
Features COM Basic Fabric Contrast I V. Attacher Magazine Arm Wood Laminat Found Color Contrast I V. Attacher Magazine Recliner (wLaminate Top, Side-Mounted Articulating Folf-Down Rablet) - Non-contrast  SORL2 Recliner (wLaminate Top, Side-Mounted Articulating Folf-Down Rablet) - Non-contrast  Right facing SRII/FC/RFT/LT COLOR SIDE Recliner (wLaminate Top, Side-Mounted Articulating Folf-Down Rablet) - Non-contrast I Co. M. = 4.5 yd Contrast I Co. M. = 5.5 yd SRII/WC/RFT/LT COLOR SIDE Recliner (wLaminate Top, Top-Mounted Articulating Revolving Right Acing SS. Syd SRII/WC/RFT/LT COLOR SIDE Recliner (wLaminate Top, Top-Mounted Articulating Revolving Right Acing SRII/FC/RFT/LT COLOR SIDE Recliner (wLaminate Top, Top-Mounted Articulating Revolving Right Acing SS. Syd SRII/WC/RFT/LT COLOR SIDE Recliner (wLaminate Top, Top-Mounted Articulating Revolving Right Acing SS. Syd SRII/WC/RFT/LT COLOR SIDE Recliner (wLaminate Top, Top-Mounted Articulating Revolving Right Acing SS. Syd SRII/WC/RFT/LT COLOR SIDE Revolving Right Acing SS. Syd SRII/WC/RFT/LT COLOR SIDE Revolving Revolving Right Acing SS. Syd SRII/WC/RFT/LT COLOR SIDE Revolving Rev				MODEL NUMBER	R							
Recliner (w/Laminate Top, Side- Mounted Articulating Fold-Down Itablet) - Non-contrast  Right facing  Right facing  Right facing  Right facing  SRII/FC/RFT/LT  SORL2  Right facing  SRII/FC/RFT/LT  Right facing  SRII/FC/RFT/LT  SORL2  Right facing  SRII/FC/RFT/LT  Right facing  SRII/FC/RFT/LT  SRII/RC/RFT/LT  SRII/RC/		Features		Model	or Fabric	Contrast		Attach-				Laminate Color
Recliner (w/Laminate Top, Side- Mounted Articulating Fold-Down Rable) - Non-contrast  Right facing  SRIJFC/RFT/LT  SORL2  Recliner (w/Laminate Top, Side- Mounted Articulating Fold-Down Rablet) - Contrast  1 = Back, arms and footrest (Fabric Contrast 1) C.O.M. = 4.5 yd 2 = Seat (Rabric Contrast 2) C.O.M. = 1.75 yd  SORL2  Recliner (w/Laminate Top, Top- Mounted Articulating Revolving Rablet) - Non-contrast  Left facing Right facing  SRIJVFC/RFT/LT  SRIJVFC/RFT/LT  Right facing  SRIJVFC/RFT/LT  SRIJVFC/RFT/LT  Right facing SSRIJVFC/RFT/LT  Right facing SSRIJVFC/RFT/LT  Right facing SSRIJVFC/RFT/LT  Right facing SRIJVFC/RFT/LT  Right facing SRIJVFC/R		Right facing	5.5 yd	SRII/NC/RFT/LT								
SORL2 Recliner (w/Laminate Top, Side- Mounted Articulating Fold-Down Rablet) - Contrast 1) C.O.M. = 4.5 yd  Optional magazine rack (Fabric Contrast 1) C.O.M. = 5.5 yd  Right facing  SRII/WC/RFRT/LT  Right facing  SRII/FC/RFRT/LT  SRII/FC/RFRT/L	SORL2 Recliner (w/Laminate Top, Side- Mounted Articulating Fold-Down Tablet) - Non-contrast											
Recliner (w/Laminate Top, Side-Mounted Articulating Fold-Down fablet) - Contrast 1) C.O.M. = 4.5 yd 2 = Seat (Fabric Contrast 2) C.O.M. = 1.75 yd 3		Right facing		SRII/FC/RFI/LI								
1 = Back, arms and footrest (Fabric Contrast 1) C. O.M. = 4.5 yd 2 = 2 = Saet (Fabric Contrast 2) C. O.M. = 1.75 yd	Recliner (w/Laminate Top, Side- Mounted Articulating Fold-Down											
Contrast 1) C.O.M. = .5 yd  Left facing S.5 yd SRII/NC/LFRT/LT	<ul> <li>1 = Back, arms and footrest (Fabric Contrast 1) C.O.M. = 4.5 yd</li> <li>2 = Seat (Fabric Contrast 2) C.O.M. =</li> </ul>											
Recliner (w/Laminate Top, Top- Mounted Articulating Revolving Tablet) - Non-contrast  Left facing Right facing SRII/FC/LFRT/LT Right facing SRII/FC/RFRT/LT SRII/FC/RFRT/LT SRII/FC/RFRT/LT SRII/FC/RFRT/LT SRII/FC/RFRT/LT SORL2 Recliner (w/Laminate Top, Top- Mounted Articulating Revolving Tablet) - Contrast 1 = Back, arms and footrest (Fabric Contrast 1) C.O.M. = 4.5 yd Optional magazine rack (Fabric Contrast 1) C.O.M. = .5 yd	Optional magazine rack (Fabric Contrast 1) C.O.M. = .5 yd											
Left facing Right facing SRII/FC/LFRT/LT SRII/FC/RFRT/LT SRII/	Recliner (w/Laminate Top, Top- Mounted Articulating Revolving		-									
Recliner (w/Laminate Top, Top- Mounted Articulating Revolving  Tablet) - Contrast  1 = Back, arms and footrest (Fabric Contrast 1) C.O.M. = 4.5 yd  2 = Seat (Fabric Contrast 2) C.O.M. = 1.75 yd  Optional magazine rack (Fabric Contrast 1) C.O.M. = .5 yd		-										l
1 = Dack, arms and footrest (Fabric Contrast 1) C.O.M. = 4.5 yd 2 = Seat (Fabric Contrast 2) C.O.M. = 1.75 yd  Optional magazine rack (Fabric Contrast 1) C.O.M. = .5 yd	Recliner (w/Laminate Top, Top- Mounted Articulating Revolving											
Contrast 1) C.O.M. = .5 yd	1 = Back, arms and footrest (Fabric Contrast 1) C.O.M. = 4.5 yd 2 = Seat (Fabric Contrast 2) C.O.M. =											
	Optional magazine rack (Fabric Contrast 1) C.O.M. = .5 yd			_			_					
				Φ	<b>3</b>	Θ	O	ⅎ	(j	Θ	0	0

# HOW TO ORDER

Indicate the following information on order form:

- 1. Quantity of each item.
- 2. Model number, including options. See "How To Build a Model Number".
- 3. Any special service required.

Note:  $\bullet$  The  $\square$  indicates that a choice is required.

- $\bullet$  The absence of the  $\square$  indicates that no choice is required.
- Alpha-numeric characters in place of

   indicate that no other alternatives are available.

# **HOW TO BUILD A MODEL NUMBER**

- A Select basic model.
- Select non-contrast or fabric contrast 1.

  Refer to the KI Color Addendum or KI
  Fabrics & Finishes binder.
- Select fabric contrast 2.

  Refer to the KI Color Addendum or KI
  Fabrics & Finishes binder.

Select I.V. pole (facing).

NS - No pole

LRFIV - Left facing rear; add \$323
RFFIV - Right facing front; add \$323

RRFIV - Right facing rear; add \$323 If top articulating table is specified, table, I.V. pole and/or catheter bag attachment must all be specified in unique locations. If optional magazine pouch is specified, only Left-facing-rear (LRFIV) or No pole (NS) can be specified.

Left facing = right-handed when seated Right facing = left-handed when seated

Select catheter bag attachment hook (facing).

NCA - No catheter attachment
LRCA - Left facing rear; add \$54
RFCA - Right facing front; add \$54

RRCA - Right facing rear; add \$54

If top articulating table is specified, table,

I.V. pole and/or catheter bag attachment
must all be specified in unique locations.

Select magazine pouch.

NMR - No magazine pouch
RFP - Right side pouch (requires
add'l fabric; matches arm); add \$206
Magazine pouch fabric will match arm
fabric selection

GSelect arm option.

WAC - Wood armcaps (pair)

PAC - Black poly (pair); add \$164

Select wood finish color.

Refer to the <u>KI Color Addendum</u> or <u>KI Fabrics & Finishes binder</u>.

Select laminate color.
Refer to the <u>KI Color Addendum</u> or <u>KI Fabrics & Finishes binder.</u>





Approx. Packaged Weight	Grade C.O.M.	Grade C	Grade D	Grade E & C.O.L.	Grade F	Grade G	Grade H	Grade I	Grade J	Grade K	Grade L Leather	Grade M Leather
155.0#	\$ 5143	\$ 5377	\$ 5445	\$ 5523	\$ 5571	\$ 5675	\$ 5776	\$ 5903	\$ 6154	\$ 6408	\$ 6660	\$ 7167
155.0#	\$ 5229	\$ 5462	\$ 5534	\$ 5611	\$ 5659	\$ 5761	\$ 5861	\$ 5989	\$ 6242	\$ 6496	\$ 6747	\$ 7253
155.0#	\$ 5143	\$ 5377	\$ 5445	\$ 5523	\$ 5571	\$ 5675	\$ 5776	\$ 5903	\$ 6154	\$ 6408	\$ 6660	\$ 7167
155.0#	5143	5377	5445	5523	5571	5675	5776	5903	6154	6408	6660	7167
155.0%	A =====	A = 105	<b>A 550</b> (	<b>*</b> =2.1	A 5056			A 5005		* 0.105	A 07.17	A =0=-
155.0# 155.0#	\$ 5229 5229	\$ 5462 5462	\$ 5534 5534	\$ 5611 5611	\$ 5659 5659	\$ 5761 5761	\$ 5861 5861	\$ 5989 5989	\$ 6242 6242	\$ 6496 6496	\$ 6747 6747	\$ 7253 7253
100.0#	3223	3402	3334	3011	3009	3701	3001	3303	0242	0430	0/4/	7233

#### Kensington Maple Upcharge

Kensington Maple requires extended leadtimes.
Model
Soltice II Recliner \$10

# INFORMATION

Moisture Barrier \$149

# C.O.M. Requirements

C.O.M. yardage requirements listed above are based on plain goods 54' wide. If less than 54" wide or fabrics requiring matching (stripes, plaids, prints, large patterns), additional yardage will be needed. Consult C.O.M. matrix on the Ordering C.O.M. and C.O.L. page for additional yardage needed. For C.O.M. fabric sent to KI-High Point on multiple rolls, add an additional yard of fabric per roll to the yardage requirements.

### C.O.L. Requirements

Figure 18 sq. ft. of leather (C.O.L.) for each yard shown (i.e.,  $4.75 \times 18 = 85.5 \text{ sq. ft.}$ ).

### **Contrasting Upholstery**

When contrasting fabric is chosen, price at highest in-grade.

#### Minimum Fabric/Leather Quantity

Minimum order for fabric is 1 yard. Minimum order for leather is 1 hide (approximately 50 sq. ft).

#### Construction

Wood arms and armcaps (field replaceable) constructed of kiln-dried hardwood. Recliner mechanism constructed of flat and tubular steel bolted to wood arms at 16 locations. Ottoman mechanism constructed of 14-gauge steel mounted to chair frame. Back shell is 1" hardwood plywood (7 ply), glued and stapled. Seat shell is 1" hardwood plywood (7 ply). Cushioning of multiple densities of polyurethane foam. Seat and back are field replaceable. Ottoman is field replaceable. Soft touch ottoman release and push/pull handles. 5" sealed casters engaged with a foot-actuated central locking/braking caster system.

#### **SPECIAL SERVICES**

# **Special Carton Marking**

With specially marked information

N/C

# Shipping

Ships assembled, FOB High Point, NC 27263, freight prepaid. Freight class 250.

Recline

			MODEL NUMBER	3							
	Features	СОМ	Basic Model	Non-Contrast or Fabric Contrast 1	Fabric Contrast 2	I.V. Pole	Catheter Attach- ment	Magazine Pouch	Arm Cap	Wood Finish	Veneer Color
CODIO	Right facing	5.5 yd	SRII/NC/RFT/VT								
SORL2 Recliner (w/Veneer Top, Side-Mounted Articulating Fold-Down Tablet) - Non-											
contrast											
	Right facing		SRII/FC/RFT/VT								
SORL2											
Recliner (w/Veneer Top, Side-Mounted Articulating Fold-Down Tablet) - Contrast											
<ul> <li>1 = Back, arms and footrest (Fabric Contrast 1) C.O.M. = 4.5 yd</li> <li>2 = Seat (Fabric Contrast 2) C.O.M. =</li> </ul>											
1.75 yd											
<ul> <li>Optional magazine rack (Fabric Contrast 1) C.O.M. = .5 yd</li> </ul>											
SORL2	Left facing Right facing	5.5 yd 5.5 yd	SRII/NC/LFRT/VT SRII/NC/RFRT/VT								
Recliner (w/Veneer Top, Top-Mounted Articulating Revolving Tablet) - Non- contrast	night facility	5.5 yu	ONII/NG/NFNI/VI								
	Left facing		SRII/FC/LFRT/VT								
2 1	Right facing		SRII/FC/RFRT/VT								
U man U U U Too											
SORL2 Recliner (w/Veneer Top, Top-Mounted											
Articulating Revolving Tablet) - Contrast											
• 1 = Back, arms and footrest (Fabric											
Contrast 1) C.O.M. = 4.5 yd • 2 = Seat (Fabric Contrast 2) C.O.M. = 1.75 yd											
Optional magazine rack (Fabric											
Contrast 1) C.O.M. = .5 yd											
			A	3	Θ	0	<b>3</b>	(j	Θ	0	0

# HOW TO ORDER

Indicate the following information on order form:

- 1. Quantity of each item.
- 2. Model number, including options. See "How To Build a Model Number".
- 3. Any special service required.

Note:  $\bullet$  The  $\square$  indicates that a choice is required.

- $\bullet$  The absence of the  $\square$  indicates that no choice is required.
- Alpha-numeric characters in place of

   indicate that no other alternatives are available.

# **HOW TO BUILD A MODEL NUMBER**

- A Select basic model.
- Select non-contrast or fabric contrast 1.

  Refer to the KI Color Addendum or KI
  Fabrics & Finishes binder.
- Select fabric contrast 2.

  Refer to the <u>KI Color Addendum</u> or <u>KI</u>

  <u>Fabrics & Finishes binder</u>.

OSelect I.V. pole (facing).

NS - No pole

LRFIV - Left facing rear; add \$323
RFFIV - Right facing front; add \$323

RRFIV - Right facing rear; add \$323 If top articulating table is specified, table, I.V. pole and/or catheter bag attachment must all be specified in unique locations. If optional magazine pouch is specified, only Left-facing-rear (LRFIV) or No pole (NS) can be specified.

Left facing = right-handed when seated Right facing = left-handed when seated

Select catheter bag attachment hook (facing).

NCA - No catheter attachment
LRCA - Left facing rear; add \$54
RFCA - Right facing front; add \$54

RRCA - Right facing rear; add \$54

If top articulating table is specified, table,

I.V. pole and/or catheter bag attachment
must all be specified in unique locations.

Select magazine pouch.

NMR - No magazine pouch
RFP - Right side pouch (requires
add'l fabric; matches arm); add \$206
Magazine pouch fabric will match arm
fabric selection

GSelect arm option.

WAC - Wood armcaps (pair)

PAC - Black poly (pair); add \$164

Select wood finish color.

Refer to the <u>KI Color Addendum</u> or <u>KI Fabrics & Finishes binder</u>.

Oselect veneer color.
Refer to the <u>KI Color Addendum</u> or <u>KI Fabrics & Finishes binder</u>.





Approx. Packaged Weight	Grade C.O.M.	Grade C	Grade D	Grade E & C.O.L.	Grade F	Grade G	Grade H	Grade I	Grade J	Grade K	Grade L Leather	Grade M Leather
155.0#	\$ 5143	\$ 5377	\$ 5445	\$ 5523	\$ 5571	\$ 5675	\$ 5776	\$ 5903	\$ 6154	\$ 6408	\$ 6660	\$ 7167
155.0#	\$ 5229	\$ 5462	\$ 5534	\$ 5611	\$ 5659	\$ 5761	\$ 5861	\$ 5989	\$ 6242	\$ 6496	\$ 6747	\$ 7253
155.0# 155.0#	\$ 5143 5143	\$ 5377 5377	\$ 5445 5445	\$ 5523 5523	\$ 5571 5571	\$ 5675 5675	\$ 5776 5776	\$ 5903 5903	\$ 6154 6154	\$ 6408 6408	\$ 6660 6660	\$ 7167 7167
155.0# 155.0#	\$ 5229 5229	\$ 5462 5462	\$ 5534 5534	\$ 5611 5611	\$ 5659 5659	\$ 5761 5761	\$ 5861 5861	\$ 5989 5989	\$ 6242 6242	\$ 6496 6496	\$ 6747 6747	\$ 7253 7253

#### **Kensington Maple Upcharge**

Kensington Maple requires extended leadtimes.
Model
Soltice II Recliner \$10

# INFORMATION

Moisture Barrier \$149

# C.O.M. Requirements

C.O.M. yardage requirements listed above are based on plain goods 54' wide. If less than 54" wide or fabrics requiring matching (stripes, plaids, prints, large patterns), additional yardage will be needed. Consult C.O.M. matrix on the Ordering C.O.M. and C.O.L. page for additional yardage needed. For C.O.M. fabric sent to KI-High Point on multiple rolls, add an additional yard of fabric per roll to the yardage requirements.

### C.O.L. Requirements

Figure 18 sq. ft. of leather (C.O.L.) for each yard shown (i.e.,  $4.75 \times 18 = 85.5 \text{ sq. ft.}$ ).

### **Contrasting Upholstery**

When contrasting fabric is chosen, price at highest in-grade.

#### Minimum Fabric/Leather Quantity

Minimum order for fabric is 1 yard. Minimum order for leather is 1 hide (approximately 50 sq. ft).

#### Construction

Wood arms and armcaps (field replaceable) constructed of kiln-dried hardwood. Recliner mechanism constructed of flat and tubular steel bolted to wood arms at 16 locations. Ottoman mechanism constructed of 14-gauge steel mounted to chair frame. Back shell is 1" hardwood plywood (7 ply), glued and stapled. Seat shell is 1" hardwood plywood (7 ply). Cushioning of multiple densities of polyurethane foam. Seat and back are field replaceable. Ottoman is field replaceable. Soft touch ottoman release and push/pull handles. 5" sealed casters engaged with a foot-actuated central locking/braking caster system.

#### **SPECIAL SERVICES**

# **Special Carton Marking**

With specially marked information

N/C

# Shipping

Ships assembled, FOB High Point, NC 27263, freight prepaid. Freight class 250.

Recliner Replacement Parts

			MODEL N	IUMBER						
	MODEL	СОМ	Basic Model	Non-Contrast or Fabric Contrast 1	Arm Cap	Wood Finish	Moisture Barrier	Approx. Packaged Weight	Delivered Pricing	
	Replacement Back	2 yd	SRR2BK					40.0#	N/A	
SORP2										
	Replacement Seat	1 yd	SRR2ST					5.0#	N/A	
SORP2										
	Replacement Armcaps		SRR2AC					10.0#	\$ 599	
SORP2	• Set of 2									
	Replacement Ottoman	.5 yd	SRR2FT					5.0#	N/A	
SORP2										
			A	<b>3</b>	Θ	O	<b>(3</b>			

## **HOW TO ORDER**

Indicate the following information on order form:

- 1. Quantity of each item.
- Model number, including options. See
   "How To Build a Model Number".
- 3. Any special service required.

Note:  $\bullet$  The  $\square$  indicates that a choice is required.

- $\bullet$  The absence of the  $\square$  indicates that no choice is required.
- Alpha-numeric characters in place of
   ☐ indicate that no other alternatives
   are available.

# **HOW TO BUILD A MODEL NUMBER**

- A Select basic model.
- ③ Select non-contrast or fabric contrast 1.

  Refer to the <u>KI Color Addendum</u> or <u>KI Fabrics & Finishes binder</u>.
- Select arm option.

WAC - Wood (standard)

PAC - Black poly (pair); add \$164

OSelect wood finish color.

Refer to the KI Color Addendum or KI
Fabrics & Finishes binder.

Select moisture barrier.

NMB - No moisture barrier

MB - Moisture barrier

See pricing column for moisture barrier upcharge.



Grad C.O.		Gra C	de	Gra D	de	Gra E & C.O		Gra F	de	Grac G	de	Gra H	de	Gra I	ade	Gr J	ade	Gra K	ade	Gra L L	ide eather	Gra M L	ade Leather	Moistu Barrier add to price	
\$	966	\$	1053	\$	1075	\$	1103	\$	1123	\$	1160	\$	1195	\$	1242	\$	1335	\$	1424	\$	1517	\$	1703	\$	99
\$	351	\$	395	\$	405	\$	421	\$	430	\$	448	\$	467	\$	490	\$	535	\$	581	\$	628	\$	718	\$	38
																									N/A
\$	357	\$	380	\$	386	\$	393	\$	396	\$	405	\$	415	\$	427	\$	450	\$	473	\$	495	\$	541	\$	38

#### **KENSINGTON MAPLE UPCHARGE**

Kensington Maple requires extended leadtimes.
Model
Soltice II Recliner \$10

## INFORMATION

# C.O.M. Requirements

C.O.M. yardage requirements listed above are based on plain goods 54" wide. If less than 54" wide or fabrics requiring matching (stripes, plaids, prints, large patterns), additional yardage will be needed. Consult C.O.M. matrix on the Ordering C.O.M. and C.O.L. page for additional yardage needed. For C.O.M. fabric sent to KI-High Point on multiple rolls, add an additional yard of fabric per roll to the yardage requirements.

# $\hbox{C.O.L. Requirements}$

Figure 18 sq. ft. of leather (C.O.L.) for each yard shown (i.e.,  $4.75 \times 18 = 85.5$  sq. ft.).

# **Contrasting Upholstery**

When contrasting fabric is chosen, price at highest in-grade.

# SPECIAL SERVICES

# **Special Carton Marking**

With specially marked information

N/C

## Shipping

Ships assembled, FOB High Point, NC 27263, freight prepaid. Freight class 150.

# Index

Model No.	Description	Page	Model No.	Description	Page
BIB/NC	Built-In: Built-In, Basic (Laminated Sides)	10	RSL05	Sled Base Chair: Removable Padded Seat and	
BID/NC	Built-In: Built-In, Laminated Drawers and Sides	10		Back Upholstery with Trim	58
BIP/NC	Built-In: Built-In, Laminated Front Panel and Sides	10	RVL00	4-Leg Metal Chair: Mesh Seat and Back with Trim	60
PG/NC	Glider: Glider (Closed Arm)	44	RVL04	4-Leg Metal Chair: Removable Padded Uphol-	
PGC/NC	Glider: Replacement Cover Set	44		stery Back with Mesh Seat and Trim	60
PLS/NC	Sleeper: Lounge Sleeper	20	RVL05	4-Leg Metal Chair: Removable Padded Seat and	
PLSC	Sleeper: Lounge Sleeper Replacement Seat &			Back Upholstery with Trim	60
	Back Cushions	20	SLS/NC	Sleeper: Lounge Sleeper - No Arm	66
PLSS/DS/NC	Sleeper: Loveseat Sleeper - DS (Open, Both		SLSC	Sleeper: Lounge Sleeper Replacement Seat &	
	Sides Facing)	24		Back Cushions	66
PLSS/LFS/NC	Sleeper: Loveseat Sleeper - LFS (Open, Left		SLSP/NC	Sleeper: Lounge Sleeper - Closed Arm	66
1 200/21 0/110	Side Facing)	22	SLSS/DS/NC	Sleeper: Loveseat Sleeper (Armless) - DS	
PLSS/RFS/NC	Sleeper: Loveseat Sleeper - RFS (Open, Right			(Open, Both Sides Facing)	70
1 200/111 0/110	Side Facing)	22	SLSS/LFS/NC	Sleeper: Loveseat Sleeper (Armless) - LFS	
PLSSC/DS	Sleeper Replacement Parts: Loveseat Sleeper	22	0-00,-00,000	(Open, Left Side Facing)	68
PLSSU/DS	Replacement Seat & Back Cushions - DS	26	SLSS/RFS/NC	Sleeper: Loveseat Sleeper (Armless) - RFS	00
DI 000/I F0	·	20	0200/1110/110	(Open, Right Side Facing)	68
PLSSC/LFS	Sleeper Replacement Parts: Loveseat Sleeper	00	SLSSC/DS	Sleeper Replacement Parts: Loveseat Sleeper	00
DI 000/DE0	Replacement Seat & Back Cushions - LFS	26	0L000/D0	Replacement Seat & Back Cushions - DS	76
PLSSC/RFS	Sleeper Replacement Parts: Loveseat Sleeper		SLSSC/LFS	Sleeper Replacement Parts: Loveseat Sleeper	70
	Replacement Seat & Back Cushions - RFS	26	SLSSU/LFS	·	76
POCL/NC	Bariatric: Bariatric Chair (Open Arm)	42	CL CCC/DEC	Replacement Seat & Back Cushions - LFS	76
POP/NC	Patient Chair: Patient Chair (Open Arm)	36	SLSSC/RFS	Sleeper Replacement Parts: Loveseat Sleeper	70
POPC/NC	Patient Chair Replacement Parts: Patient Chair		01 000 (00 (1)0	Replacement Seat & Back Cushions - RFS	76
	Replacement Back and Seat Cover Set (Open Arm)	40	SLSSP/DS/NC	Sleeper: Loveseat Sleeper (Closed Arm) - DS	
POT	Patient Chair: Ottoman	36		(Open, Both Sides Facing)	74
POX/NC	Patient Chair: Motion Patient Chair (Open Arm)	38	SLSSP/LFS/NC	Sleeper: Loveseat Sleeper (Closed Arm) - LFS	
POXC/NC	Patient Chair Replacement Parts: Motion			(Open, Left Side Facing)	72
	Patient Chair Replacement Back and Seat Cover		SLSSP/RFS/NC	Sleeper: Loveseat Sleeper (Closed Arm) - RFS	
	Set (Open Arm)	40		(Open, Right Side Facing)	72
PPP/NC	Patient Chair: Patient Chair (Closed Arm)	36	SOCL/NC	Bariatric: Bariatric Chair (Open Arm)	90
PPPC/NC	Patient Chair Replacement Parts: Patient Chair		SOG/NC	Glider: Glider (Open Arm)	94
	Replacement Back and Seat Cover Set (Closed Arm	) 40	SOP/NC	Patient Chair: Patient Chair (Open Arm)	86
PPX/NC	Patient Chair: Motion Patient Chair (Closed Arm)	38	SPCL/NC	Bariatric: Bariatric Chair (Closed Arm)	90
PPXC/NC	Patient Chair Replacement Parts: Motion	50	SPG/NC	Glider: Glider (Closed Arm)	94
FFAU/NU	·		SPP/NC	Patient Chair: Patient Chair (Closed Arm)	86
	Patient Chair Replacement Back and Seat Cover	40	SPX/NC	Patient Chair: Motion Patient Chair (Closed Arm)	86
DD (EQ    ET    T	Set (Closed Arm)	40	SR/FC/LFRT/LT	Recliner: Recliner (w/Laminate Top, Top-	00
PR/FC/LFT/LT	Recliner: Recliner (w/ Laminate Side Articulat-		Sh/I G/LI h I/LI	Mounted Articulating Revolving Tablet) - Contrast	80
	ing Tablet) - Contrast	30	SR/FC/LFRT/VT	Recliner: Recliner (w/Veneer Top, Top-Mounted	00
PR/FC/LFT/VT	Recliner: Recliner (w/ Veneer Side Articulating		SN/FU/LFN1/V1	\ \ \ \ \ \ \ \ \ \ \ \ \ \ \ \ \ \ \ \	00
	Tablet) - Contrast	32	OD /FO // FT // T	Articulating Revolving Tablet) - Contrast	82
PR/NC	Recliner: Recliner	28	SR/FC/LFT/LT	Recliner: Recliner (w/Laminate Top, Side-	
PR/NC/LFT/LT	Recliner: Recliner (w/ Laminate Side Articulat-			Mounted Articulating Fold-Down Tablet) - Contrast	80
	ing Tablet) - Non-contrast	30	SR/FC/LFT/VT	Recliner: Recliner (w/Veneer Top, Side-Mount-	
PR/NC/LFT/VT	Recliner: Recliner (w/ Veneer Side Articulating			ed Articulating Fold-Down Tablet) - Contrast	82
	Tablet) - Non-contrast	32	SR/NC	Recliner: Recliner (Closed Arm)	78
PRII/FC/RFT/LT	Recliner: Recliner (w/ Laminate Side Articulat-		SR/NC/LFRT/LT	Recliner: Recliner (w/Laminate Top, Top-	
	ing Tablet) - Contrast	50		Mounted Articulating Revolving Tablet) - Non-contrast	: 80
PRII/FC/RFT/VT	Recliner: Recliner (w/ Veneer Side Articulating		SR/NC/LFRT/VT	Recliner: Recliner (w/Veneer Top, Top-Mounted	
	Tablet) - Contrast	52		Articulating Revolving Tablet) - Non-contrast	82
PRII/NC	Recliner: Recliner (Closed Arm)	48	SR/NC/LFT/LT	Recliner: Recliner (w/Laminate Top, Side-	
PRII/NC/RFT/LT	Recliner: Recliner (w/ Laminate Side Articulat-	40		Mounted Articulating Fold-Down Tablet) - Non-contras	st 80
T TIII/NO/TII I/LI	•	50	SR/NC/LFT/VT	Recliner: Recliner (w/Veneer Top, Side-Mount-	
DDII/NO/DETA/T	ing Tablet) - Non-contrast	30	0.1,, 2,	ed Articulating Fold-Down Tablet) - Non-contrast	82
PRII/NC/RFT/VT	Recliner: Recliner (w/ Veneer Side Articulating		SR15/FC/LFRT/L	,	OL.
DDDODI	Tablet) - Non-contrast	52	01113/1 0/L1111/L	Mounted Articulating Revolving Tablet) - Contrast	102
PRR2BK	Recliner Replacement Parts: Replacement Back	54	SR15/FC/LFRT/V	,	102
PRR2FT	Recliner Replacement Parts: Replacement Ottoman		3N13/FU/LFN1/V	`	101
PRR2ST	Recliner Replacement Parts: Replacement Seat	54	0D4 F /F0 /DFT // T	Articulating Revolving Tablet) - Contrast	104
		28	SR15/FC/RFT/LT	Recliner: Recliner (w/Laminate Top, Side-	100
PRRC	Recliner: PR Replacement Cover Set			Mounted Articulating Fold-Down Tablet) - Contrast	102
PRRC PRW/NC	Recliner: PR Replacement Gover Set Recliner: Wallsaver Recliner	34			
	•	34 34	SR15/FC/RFT/VT	•	
PRW/NC	Recliner: Wallsaver Recliner Recliner: PRW Replacement Cover Set - Wallsaver			ed Articulating Fold-Down Tablet) - Contrast	104
PRW/NC PRWC	Recliner: Wallsaver Recliner Recliner: PRW Replacement Cover Set - Wallsaver		SR15/NC	ed Articulating Fold-Down Tablet) - Contrast Recliner: Recliner (Closed Arm)	104 100
PRW/NC PRWC RETRO.MEDCAS	Recliner: Wallsaver Recliner Recliner: PRW Replacement Cover Set - Wallsaver TER Sleeper Replacement Parts: Replacement Med Caster Kit	34 106		ed Articulating Fold-Down Tablet) - Contrast Recliner: Recliner (Closed Arm)	
PRW/NC PRWC RETRO.MEDCAS	Recliner: Wallsaver Recliner Recliner: PRW Replacement Cover Set - Wallsaver TER Sleeper Replacement Parts: Replacement Med Caster Kit Accessories/Options: Removable Seat Cover	34 106 62	SR15/NC	ed Articulating Fold-Down Tablet) - Contrast Recliner: Recliner (Closed Arm)	100
PRW/NC PRWC RETRO.MEDCAS' RSC2 RSL00	Recliner: Wallsaver Recliner Recliner: PRW Replacement Cover Set - Wallsaver Sleeper Replacement Parts: Replacement Med Caster Kit Accessories/Options: Removable Seat Cover Sled Base Chair: Mesh Seat and Back with Trim	34 106	SR15/NC	ed Articulating Fold-Down Tablet) - Contrast Recliner: Recliner (Closed Arm) T Recliner: Recliner (w/Laminate Top, Top- Mounted Articulating Revolving Tablet) - Non-contrast	100
PRW/NC PRWC RETRO.MEDCAS	Recliner: Wallsaver Recliner Recliner: PRW Replacement Cover Set - Wallsaver TER Sleeper Replacement Parts: Replacement Med Caster Kit Accessories/Options: Removable Seat Cover	34 106 62	SR15/NC SR15/NC/LFRT/L	ed Articulating Fold-Down Tablet) - Contrast Recliner: Recliner (Closed Arm) T Recliner: Recliner (w/Laminate Top, Top- Mounted Articulating Revolving Tablet) - Non-contrast	100



# Index

Model No.	Description	Page	Model No.	Description	Page
	Mounted Articulating Fold-Down Tablet) - Non-				
	contrast	102			
SR15/NC/RFT/VT	Recliner: Recliner (w/Veneer Top, Side-Mount-				
	ed Articulating Fold-Down Tablet) - Non-contrast	104			
SRBAC	Bariatric Replacement Parts: Replacement Armcaps	92			
SRBBK	Bariatric Replacement Parts: Replacement Back	92			
SRBCA/LF	Bariatric Replacement Parts: Replacement Arm	92			
SRB0A/LF	(Closed Arm) Bariatric Replacement Parts: Replacement Arm	92			
SINDOA/LI	(Open Arm)	92			
SRBSC	Bariatric Replacement Parts: Replacement Seat	32			
01.200	(Closed Arm)	92			
SRBST	Bariatric Replacement Parts: Replacement Seat				
	(Open Arm)	92			
SRGAC	Glider Replacement Parts: Replacement Armcaps	96			
SRGBK	Glider Replacement Parts: Replacement Back	96			
SRGCA/LF	Glider Replacement Parts: Replacement Arm				
	(Closed Arm)	96			
SRG0A/LF	Glider Replacement Parts: Replacement Arm				
CDCCT	(Open Arm)	96			
SRGST SRII/FC/LFRT/LT	Glider Replacement Parts: Replacement Seat Recliner: Recliner (w/Laminate Top, Top-	96			
ONII/FU/LFNI/LI	Mounted Articulating Revolving Tablet) - Contrast	102			
SRII/FC/LFRT/VT	Recliner: Recliner (w/Veneer Top, Top-Mounted	102			
OTTIL/T O/LITTI/VI	Articulating Revolving Tablet) - Contrast	104			
SRII/FC/RFT/LT	Recliner: Recliner (w/Laminate Top, Side-				
	Mounted Articulating Fold-Down Tablet) - Contrast	102			
SRII/FC/RFT/VT	Recliner: Recliner (w/Veneer Top, Side-Mount-				
	ed Articulating Fold-Down Tablet) - Contrast	104			
SRII/NC	Recliner: Recliner (Closed Arm)	100			
SRII/NC/LFRT/LT	Recliner: Recliner (w/Laminate Top, Top-				
	Mounted Articulating Revolving Tablet) - Non-contra	st 102			
SRII/NC/LFRT/VT	Recliner: Recliner (w/Veneer Top, Top-Mounted				
CDU/NO/DET/LT	Articulating Revolving Tablet) - Non-contrast	104			
SRII/NC/RFT/LT	Recliner: Recliner (w/Laminate Top, Side- Mounted Articulating Fold-Down Tablet) - Non-				
	contrast	102			
SRII/NC/RFT/VT	Recliner: Recliner (w/Veneer Top, Side-Mount-	102			
0,,	ed Articulating Fold-Down Tablet) - Non-contrast	104			
SRMBC	Patient Chair Replacement Parts: Motion				
	Patient Chair Replacement Back	88			
SRMCA/LF	Patient Chair Replacement Parts: Motion				
	Patient Chair Replacement Arm	88			
SRMSC	Patient Chair Replacement Parts: Motion				
	Patient Chair Replacement Seat	88			
SRPAC	Patient Chair Replacement Parts: Patient Chair	00			
ODDDIA	Replacement Armcaps	88			
SRPBK	Patient Chair Replacement Parts: Patient Chair	00			
SRPCA/LF	Replacement Back Patient Chair Replacement Parts: Patient Chair	88			
ONI OA/LI	Replacement Closed Arm	88			
SRP0A/LF	Patient Chair Replacement Parts: Patient Chair	00			
	Replacement Open Arm	88			
SRPST	Patient Chair Replacement Parts: Patient Chair				
	Replacement Seat	88			
SRR2AC	Recliner Replacement Parts: Replacement Armcaps	114			
SRR2BK	Recliner Replacement Parts: Replacement Back	114			
SRR2FT	Recliner Replacement Parts: Replacement Ottoman	114			
SRR2ST	Recliner Replacement Parts: Replacement Seat	114			
SRRAC	Recliner Replacement Parts: Replacement Arm Caps				
SRRBK	Recliner Replacement Parts: Replacement Back	84			
SRRCA/LF	Recliner Replacement Parts: Replacement Arm	84			
SRRFT SRRSC	Recliner Replacement Parts: Replacement Footrest	84			
0111100	Recliner Replacement Parts: Replacement Seat Cover Only	84			
	Out only	UT			

KI 1330 Bellevue Street P.O. Box 8100 Green Bay, Wisconsin 54308-8100 I-800-424-2432 www.ki.com

KI and Furnishing Knowledge are registered trademarks of Krueger International, Inc.

© 2011 KI All Rights Reserved. Litho in USA. Code KI-11481R1/KI/VL/211