

GSA prices effective April 2, 2018 (based on February 6, 2017, commercial price list) Published June 2018

#### Medical Equipment and Supplies Procedure/Supply Carts

#### Department of Veteran Affairs Marketing Division for Federal Supply Schedules Authorized Federal Supply Schedule Price List

Online access to contract ordering information, terms and conditions, up-to-date pricing, and the option to create an electronic delivery order is available through GSA Advantage!", a menu-driven database system. The Internet address for GSA Advantage! is www.gsaadvantage.gov. For more information on ordering from Federal Supply Schedules, click on the FSS Schedules button at www.fss.gsa.gov.

FSC Group 65, Part II, Section A, Medical Equipment and Supplies FSC Classes 6515 and 6530 Contract Number: V797D-40147 Contract Period: May 1, 2014, through April 30, 2019

Herman Miller, Inc. 855 East Main Avenue Zeeland, Michigan 49464 (616) 654 3000 Phone (616) 654 8278 Fax www.HermanMiller.com/government

Business Size: Large

#### 1a. Special Item Numbers (SIN)

A-48: Carts, Emergency, Cardiopulmonary Resuscitation (Crash). A-83: Carts, Medical Supplies, Patient Application.

- **1b. Lowest Price Model:** A-48: CT773. \$68 A-83: CT550.03 \$26
- 2. Maximum Order. \$50,000 net product value.
- 3. Minimum Order. None.
- **4. Geographic Coverage.** 50 States, District of Columbia, and Puerto Rico.
- 5. Production Points. Zeeland, Michigan, County of Ottawa.
- **6a. Pricing.** Prices shown are list. To calculate contract prices, deduct 18%.
- 6b. 10-Day or Less Program. Same discounts as standard lead-time.
- 7. Quantity Discounts. See 6a. above.
- 8. Payment Terms. Net 30 Days.
- **9a. Government Purchase Cards.** Government Purchase Cards are accepted below the micropurchase threshold.
- 9b. Government Purchase Cards. Government Purchase Cards are accepted above the micropurchase threshold.
- 10. Foreign Items. Not applicable.
- 11a. Time of Delivery. Within 45 days after receipt of order (ARO).
- **11b. Expedited Delivery.** Items listed in the 10-day or less section of this price book are available for expedited delivery.
- **11c. Overnight and 2-Day Delivery.** Select items may be available for overnight or 2-day delivery. Contact Herman Miller, Inc., or local authorized dealer for availability.
- **11d. Urgent Requirements.** Select items may be available for urgent delivery. Contact Herman Miller, Inc., or local authorized dealer for availability.
- **12. F.O.B.** Destination except Alaska, Hawaii, and Puerto Rico, which will be shipped F.O.B. inland carrier point of exportation.

#### **13a. Order Address.** Herman Miller, Inc.

Government Customer Care 0161 855 East Main Avenue Zeeland, MI 49464

**13b. Order Procedures.** For supplies and services, the ordering procedures, information on Blanket Purchase Agreements (BPA's), and a sample BPA can be found at the GSA/FSS Schedule home page (www.fss.gsa.gov/schedules).

#### 14. Payment Address.

Herman Miller, Inc. 22764 Network Place Chicago, IL 60673-1227

- **15.** Warranty Provisions. Herman Miller, Inc., commercial warranty applies.
- 16. Export Packing Charges. Prices supplied upon request.
- 17. Terms and Conditions of Government Commercial Credit Card Acceptance. Net 30 days (standard payment terms).
- **18. Terms and Conditions of Rental, Maintenance, and Repair.** Not applicable.
- **19. Terms and Conditions of Installation.** Installation services shall be negotiated between ordering agency and Herman Miller local authorized dealer.
- 20. Terms and Conditions of Repair Parts. Not applicable.
- 20a. Terms and Conditions for Any Other Services. Not applicable.
- List of Service and Distribution Points. Access Herman Miller web site for current list of participating dealers: www.HermanMiller.com.
- 22. List of Participating Dealers. Access Herman Miller web site for current list of participating dealers: www.HermanMiller.com.
- 23. Preventive Maintenance. Not applicable.
- 24a. Special Attributes. Reconfigurable, renewable, recyclable.
- 24b. Section 508 Compliance. Not applicable.
- 25. DUNS Number. 006012801
- 26. Registered in Central Contractor Registration (CCR) Database. Herman Miller, Inc., Federal ID Number: 38-0837640 Commercial and Government Entity Code (CAGE): 40636

Introduction	page 2
Procedure/Supply Carts	3
Carts	5
Interior Components	26
Exterior Accessories	59
Indices	103
By Name	103
By Number	105
Appendices	
20-Day or Less/Assigned Lead-Time Order Information-Healthc	are
Packaging/Keyed-Alike Information-Procedure/Supply Carts	

For the latest materials information, refer to the Materials pages on HermanMiller.com.

#### A Note on the Organization of This Book

There are a few signals that will help you understand the organization of this book. Once you know them, you should be able to find your way around easily.

## Like a newspaper, this book is formatted with columns of text and illustrations that run vertically.

Information wraps from one column to the next and continues for as many pages as it needs to.

#### Black bars are clues.

A black bar at the top of a page signals the start of information about a product.

This information is divided into two sections, each signaled by a black bar. Product Information includes a description, additional notes, and dimensional drawings. Specification Information, which always begins at the top of a column, includes a series of steps. Each step represents a decision you need to make in order to complete your product number. Steps must be followed sequentially. The number of pages needed to complete information on a product varies; some will be complete in one page; others may fill three or four pages. Just continue going through the steps until you run into the next product, signaled by the black bar at the top of the page.

Black tabs running along the outside edge of the page help you locate what section you are in or what section you want to go to. You can thumb forwards or backwards to find a section; tabs and text appear on both sides of the page.

The additional pages in the back of the book include the appendices and indices. They are signaled by a long black bar running along the outside edge of the page.

#### The index is presented two ways.

The first index is in alphabetical order by product name. It can be helpful if you are new to the products and numbering scheme or if you are looking for a type of product, such as work chair or round table. The second index is by product number. It lists, in alphanumeric order, the base product number, typically a five-digit number.

#### **General Information**

This book is effective April 2, 2018, subject to change without notice. Products may be purchased from authorized Herman Miller dealers who will quote prices upon request. For more information about our products and services or to see a list of dealers, visit www. HermanMiller.com.

All prices are list prices. Additional services, such as planning services, design, storage, and installation, are not included and must be added to these prices when the additional services are requested.

Illustrations, specifications, and prices are based on the latest information at the time of publication. The right is reserved to make changes at any time without notice in prices, fabrics, finishes, materials, specifications, and models, and also to discontinue models and finishes.


Dimensions shown in the drawings are engineering drawing dimensions rounded up to the nearest <sup>1</sup>/8". Product is shipped set up or knocked down. Products that include "Shipped knocked down" in the description require some assembly. If this statement does not appear in the description, the product is shipped assembled.

Service problems are normally handled by a Herman Miller authorized dealer. Where this cannot be accomplished on a local level, service problems should be referred to the Customer Care Representative for your region, Herman Miller, Inc., Zeeland, Michigan 49464.

#### 20-Day or Less/Assigned Lead-Time Shipments

All products and options in this price book not designated by an Assigned Program icon A will ship in **20 business days or less** after being acknowledged by Herman Miller.

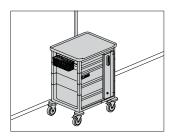
Products and options designated by an  $\boxed{A}$  are on the assigned leadtime program and may ship in 20 days, less than 20 days, or more than 20 days from order acknowledgement.



4 GSA/VA Medical Equipment and Supplies: Procedure/Supply Carts Price Book (6/18)

#### Try-A-Cart 20 Series, 36" H Cart Kit

CTC.



#### Product Information

#### Description

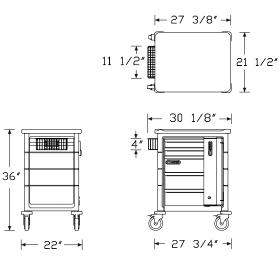
This Try-A-Cart kit is a preconfigured cart with optimal options and accessories to demonstrate key features and solutions to customers. This product is best shown alongside CTC.TAC212, sold separately. This kit includes the following cart components:

- 36"-high 20 Series cart with slide out shelf in soft white (CT336.60SLU)
- 3" drawer in soft white (CT501.03LU), quantity 2
- 6" drawer in soft white (CT501.06LU), quantity 2
- 6" drawer with locked lid and keyless lock in soft white (CT505.06PLU)
- 3" drawer organizer kit (CT580.03)
- 3" drawer organizer kit (CT583.03)
- 6" drawer organizer kit (CT575.06)
- Basic keyless lock bar on the right in soft white (CT621.36RLU)
- Side accessory rail mounted on the 4th segment on the left side (CT782.15L4)

Additional accessories included for demonstration purposes are:

- Small supply basket (CT720.01)
- Rail clamp (CT729.01)
- Drawer color labels (CT990.L8)

Dimensions



#### Specification Information

Step 1.

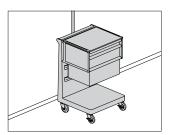
CTC.TAC336 A

\$2262

Procedure/Supply Carts

#### Try-A-Cart L-Cart

CTC.



#### Product Information

#### Description

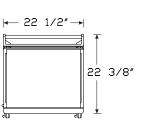
This Try-A-Cart kit is a preconfigured cart with optimal options and accessories to demonstrate key features and solutions to customers.

This product is best shown alongside CTC.TAC336, sold separately.

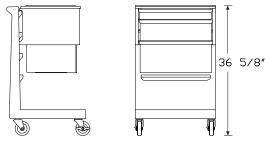
This kit includes the following cart components:

- L-Cart in soft white (CO212FFLU)
- C Frame in soft white (CO205FFLU)
- C Lid in soft white (CO201FFLU)
- 3" drawer in soft white (CO207FFLU)
- 6" drawer in soft white (CO208FFLU)
- 9" drawer in soft white (CO209FFLU)

#### Dimensions



IVER 23 1/2″→



#### Specification Information

Step 1.
CTC.TAC212 A

\$1439

#### CTC.

#### 36" H Procedure Cart for Basic Supply Storage

#### Product Information

#### Description

This cart is a typical configuration for basic supply storage. The purpose is to store and organize smaller quantities of supplies that do not require security.

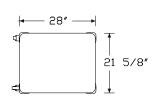
This cart includes the following components:

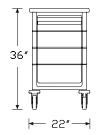
- 36"-high Series 20 cart (CT336.60N)
- 3" drawer (CT501.03), quantity 1
- 6" drawer (CT501.06), quantity 2
- 9" drawer (CT501.09), quantity 1
- Segment 3 mounted accessory rail (CT782.15L3)
- 3" drawer organizer kit (CT583.03)
- 6" drawer organizer kit (CT575.06)

#### Notes

All drawers come in the color specified in the drawer finish step.

Dimensions







### Specification Information

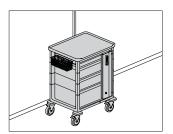
CTC.33		\$1050
Step 2	. Surface Finish	
HF	inner tone light	+\$o
LT	light tone	+\$o
LU	soft white	+\$o
WN	warm grey neutral	+\$o

#### Step 3. Drawer Finish

Step 3.	Drawer Finish	
1B	khaki	+\$o
2B	juniper	+\$o
3B	beachglass	+\$o
4B	plum	+\$o
5B	java	+\$o
5E	aquamarine	+\$o
6F	midnight	+\$o
DA	deep blue	+\$o
HF	inner tone light	+\$o
LT	light tone	+\$o
LU	soft white	+\$o
VR	vivid red	+\$o
WN	warm grey neutral	+\$o
YT	yellow	+\$o
ZP	terra cotta	+\$o

# 36"H Procedure Cart with Security

CTC.



#### Product Information

#### Description

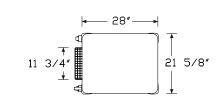
This cart is a typical configuration for basic supply storage with security. The purpose is to store and organize smaller quantities of supplies that require security.

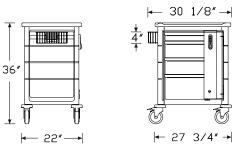
- This cart includes the following components:
- 36"-high Series 20 cart (CT336.60N)
- 3" drawer (CT501.03), quantity 1
- 6" drawer (CT501.06), quantity 2
- 9" drawer (CT501.09), quantity 1
- Basic keyless lock bar (CT621.36R)
- Segment 4 mounted accessory rail (CT782.15L4)
- Supply basket (CT720.01)
- 3" drawer organizer kit (CT583.03)
- 6" drawer organizer kit (CT575.06)

#### Notes

All drawers come in the color specified in the drawer finish step.

#### Dimensions





#### Specification Information

#### Step 1.

CTC.336S

- Step 2. Lock
- K keyed alike
- L keyed differently

Prices for Steps 1-2.	
СТС.3365 К	\$1503
L	\$1503

Step 3.	Base/Lock Bar Finish	
HF	inner tone light	+\$o
LT	light tone	+\$o
LU	soft white	+\$o
WN	warm grey neutral	+\$o

Step 4	. Drawer Finish	
1B	khaki	+\$o
2B	juniper	+\$o
3B	beachglass	+\$o
4B	plum	+\$o
5B	java	+\$o
5E	aquamarine	+\$o
6F	midnight	+\$o
DA	deep blue	+\$o
HF	inner tone light	+\$o
LT	light tone	+\$o
LU	soft white	+\$o
VR	vivid red	+\$o
WN	warm grey neutral	+\$o
YT	yellow	+\$o
ZP	terra cotta	+\$o

#### Step 5. Key Number

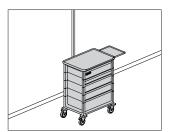
For keyed alike (K)			
01	key number 01	+\$0	
02	key number 02	+\$0	
03	key number 03	+\$0	
04	key number 04	+\$0	
05	key number 05	+\$0	
06	key number o6	+\$0	
07	key number 07	+\$0	
08	key number o8	+\$0	
09	key number 09	+\$0	
10	key number 10	+\$o	

# 36"H Procedure Cart with Security continued

						-
11	key number 11	+\$o	58	key number 58	+\$o	100
12	key number 12	+\$o	59	key number 59	+\$o	-
13	key number 13	+\$o	60	key number 60	+\$o	5
14	key number 14	+\$o	61	key number 61	+\$0	- up
15	key number 15	+\$o	62	key number 62	+\$0	5
16	key number 16	+\$o	63	key number 63	+\$o	5
17	key number 17	+\$o	64	key number 64	+\$o	ί
18	key number 18	+\$o	65	key number 65	+\$o	
19	key number 19	+\$o	66	key number 66	+\$o	
20	key number 20	+\$o	67	key number 67	+\$o	
21	key number 21	+\$o	68	key number 68	+\$o	
22	key number 22	+\$o	69 70	key number 69	+\$o	
23	key number 23	+\$0	70	key number 70	+\$0	
24	key number 24	+\$0	71	key number 71	+\$0	
25	key number 25	+\$0	72 72	key number 72	+\$0	
26 27	key number 26	+\$0	73	key number 73	+\$0	
27	key number 27	+\$o +\$o	74	key number 74	+\$o +\$o	
28	key number 28	+30 +\$0	75 76	key number 75	+\$0 +\$0	
29 30	key number 29 key number 30	+30 +\$0	70	key number 76 key number 77	+\$0 +\$0	
31	key number 30	+\$0 +\$0	78	key number 78	+\$0 +\$0	
32	key number 32	+\$0 +\$0	78	key number 79	+\$0 +\$0	
33	key number 33	+\$0 +\$0	80	key number 80	+\$0 +\$0	
34	key number 34	+\$0 +\$0	81	key number 80	+\$0 +\$0	
35	key number 35	+\$0 +\$0	82	key number 82	+\$0 +\$0	
36	key number 36	+\$0 +\$0	83	key number 83	+\$0 +\$0	
37	key number 37	+\$o	84	key number 84	+\$o	
38	key number 38	+\$o	85	key number 85	+\$o	
39	key number 39	+\$o	86	key number 86	+\$o	
40	key number 40	+\$0	87	key number 87	+\$0	
41	key number 41	+\$0	88	key number 88	+\$0	
42	key number 42	+\$0	89	key number 89	+\$0	
43	key number 43	+\$0	90	key number 90	+\$0	
44	key number 44	+\$0	91	key number 91	+\$0	
45	key number 45	+\$0	92	key number 92	+\$0	
46	key number 46	+\$o	93	key number 93	+\$o	
47	key number 47	+\$o	94	key number 94	+\$0	
48	key number 48	+\$o	95	key number 95	+\$o	
49	key number 49	+\$o	96	key number 96	+\$o	
50	key number 50	+\$o	97	key number 97	+\$o	
51	key number 51	+\$o	98	key number 98	+\$o	
52	key number 52	+\$o	99	key number 99	+\$o	
53	key number 53	+\$o				
54	key number 54	+\$o				
55	key number 55	+\$o				
56	key number 56	+\$o				
57	key number 57	+\$o				

#### 42"H Procedure Cart with Limited Security

CTC.



#### Product Information

#### Description

This cart is a typical configuration for basic supply storage with 1 locking drawer.

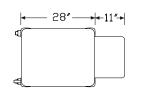
This cart includes the following components:

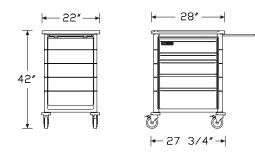
- 42"-high Series 20 cart with slide-out shelf (CT342.60S)
- 6" drawer with keyless lock (CT501.06P), quantity 1
- 3" drawer (CT501.03), quantity 1
- 6" drawer (CT501.06), quantity 2
- 9" drawer (CT501.09), quantity 1
- 3" drawer organizer kit (CT580.03)
- 3" drawer organizer kit (CT583.03)
- 6" drawer organizer kit (CT575.06)

#### Notes

All drawers come in the color specified in the drawer finish step.

Dimensions





#### Specification Information

Step 1.		
CTC.34	2L	\$1648
Step 2.	. Surface Finish	
HF	inner tone light	+\$0

LT	light tone	+\$o
LU	soft white	+\$o
WN	warm grey neutral	+\$o

Step 3	. Drawer Finish	
1B	khaki	+\$o
2B	juniper	+\$o
3B	beachglass	+\$o
4B	plum	+\$o
5B	java	+\$o
5E	aquamarine	+\$o
6F	midnight	+\$o
DA	deep blue	+\$o
HF	inner tone light	+\$o
LT	light tone	+\$o
LU	soft white	+\$o
VR	vivid red	+\$o
WN	warm grey neutral	+\$o
YT	yellow	+\$o
ZP	terra cotta	+\$o

#### 42"H Procedure Cart with Above-Cart Storage

CTC.



#### Product Information

#### Description

This cart is a typical configuration for basic supply storage with security. The purpose is to store and organize light weight supplies above the cart for quick access.

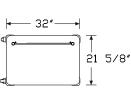
This cart includes the following components:

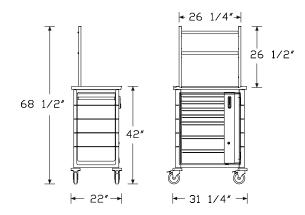
- 42"-high Series 24 cart (CT142.60N)
- 3" drawer (CT511.03), quantity 4
- 6" drawer (CT511.06), quantity 3
- Basic keyless lock bar (CT621.42R)
- Segment 3 mounted accessory rail (CT782.15R3)
- Segment 4 mounted accessory rail (CT782.15L4)
- Above cart rail (CT796.)
- Above cart add-on rail (CT797.)

#### Notes

All drawers come in the color specified in the drawer finish step.

Dimensions





#### Specification Information

#### Step 1.

CTC.142

- Step 2. Lock K keyed alike
- L keyed differently

#### Prices for Steps 1-2. CTC.142 K \$1897 L \$1897

Step 3	. Base/Lock Bar Finish	
HF	inner tone light	+\$0
LT	light tone	+\$o
LU	soft white	+\$o
WN	warm grey neutral	+\$o

Step 4	. Drawer Finish	
1B	khaki	+\$o
2B	juniper	+\$o
3B	beachglass	+\$o
4B	plum	+\$o
5B	java	+\$o
5E	aquamarine	+\$o
6F	midnight	+\$o
DA	deep blue	+\$o
HF	inner tone light	+\$o
LT	light tone	+\$o
LU	soft white	+\$o
VR	vivid red	+\$o
WN	warm grey neutral	+\$o
ΥT	yellow	+\$o
ZP	terra cotta	+\$o

#### Step 5. Key Number

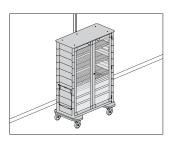
· · P		
For k	eyed alike (K)	
01	key number 01	+\$o
02	key number 02	+\$o
03	key number 03	+\$o
04	key number o4	+\$o
05	key number 05	+\$o
06	key number o6	+\$o
07	key number 07	+\$o
08	key number o8	+\$o
09	key number 09	+\$o
10	key number 10	+\$o

#### 42"H Procedure Cart with Above-Cart Storage continued

Procedure/Supply Carts

11	key number 11	+\$o	58	key number 58	+\$o
12	key number 12	+\$o	59	key number 59	+\$o
13	key number 13	+\$o	60	key number 60	+\$o
14	key number 14	+\$o	61	key number 61	+\$o
15	key number 15	+\$o	62	key number 62	+\$o
16	key number 16	+\$o	63	key number 63	+\$o
17	key number 17	+\$0	64	key number 64	+\$o
18	key number 18	+\$0	65	key number 65	+\$0
19	key number 19	+\$0	66	key number 66	+\$0
20	key number 20	+\$0	67	key number 67	+\$0
21	key number 21	+\$0	68	key number 68	+\$0
22	key number 22	+\$0	69	key number 69	+\$0
23	key number 23	+\$0	70	key number 70	+\$0
24	key number 24	+\$0	71	key number 71	+\$o
25	key number 25	+\$0	72	key number 72	+\$o
26	key number 26	+\$0	73	key number 73	+\$o
27	key number 27	+\$0	74	key number 74	+\$o
28	key number 29	+\$0	75	key number 75	+\$o
29	key number 29	+\$0 +\$0	76	key number 76	+\$0 +\$0
30	key number 30	+\$0 +\$0	77	key number 77	+\$0 +\$0
31	key number 31	+\$0 +\$0	78	key number 78	+\$0 +\$0
32	key number 32	+\$0 +\$0	78 79	key number 79	+\$0 +\$0
		+\$0 +\$0			+\$0 +\$0
33 24	key number 33	+\$0 +\$0	80 81	key number 80	+30 +\$0
34 35	key number 34	+\$0 +\$0	81 82	key number 81	+\$0 +\$0
35 36	key number 35	+\$0 +\$0	82 82	key number 82	+30 +\$0
	key number 36	+\$0 +\$0	83 84	key number 83	+\$0 +\$0
37	key number 37	+\$0 +\$0	84 85	key number 84	+30 +\$0
38	key number 38	+\$0 +\$0	85 86	key number 85	+30 +\$0
39 40	key number 39		86 97	key number 86	
40	key number 40	+\$0	87	key number 87	+\$0
41	key number 41	+\$o	88	key number 88	+\$0
42	key number 42	+\$o	89	key number 89	+\$o
43	key number 43	+\$o	90	key number 90	+\$o
44	key number 44	+\$0	91	key number 91	+\$o
45	key number 45	+\$0	92	key number 92	+\$o
46	key number 46	+\$o	93	key number 93	+\$o
47	key number 47	+\$0	94	key number 94	+\$o
48	key number 48	+\$o	95	key number 95	+\$o
49	key number 49	+\$o	96	key number 96	+\$0
50	key number 50	+\$o	97	key number 97	+\$0
51	key number 51	+\$o	98	key number 98	+\$o
52	key number 52	+\$o	99	key number 99	+\$o
53	key number 53	+\$o			
54	key number 54	+\$0			
55	key number 55	+\$0			
56	key number 56	+\$0			
57	key number 57	+\$0			

#### 72"H Clinical Supply Storage Cart CTC.



#### Product Information

#### Description

This cart is a typical configuration for bulk supply storage requiring a range of organizational options.

This cart includes the following components:

- 72"-high Series 20 double-wide cart (CT472.104)
- Double-wide clear doors (CT707.272)
- 3" drawer (CT501.03), quantity 2
- 6" drawer (CT501.06), quantity 4
- 9" drawer (CT501.09), quantity 2
- Double-wide wire shelf (CT526.), quantity 2
- Wire shelf dividers (CT527.)
- 3" drawer organizer kit (CT580.03)
- 3" drawer organizer kit (CT581.03)

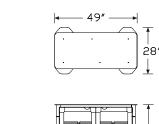
21 5/8"

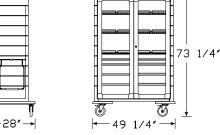
• 6" drawer organizer kit (CT575.06), quantity 2

#### Notes

All drawers come in the color specified in the drawer finish step.

Dimensions





#### Specification Information

#### Step 1.

CTC.472

- Step 2. Lock N no lock
- L keyed differently
- **K** keyed alike
- P keyless lock

#### Prices for Steps 1-2.

FILESIO	Steps 1-2.	
CTC.472	N	\$2798
	L	\$2893
	К	\$2893
	Ρ	\$3027

#### Step 3. Base/Door Frame Finish **HF** inner tone light

HF	inner tone light	+\$0
LT	light tone	+\$o
LU	soft white	+\$o
WN	warm grey neutral	+\$0

Step 4.	Door Insert Finish	
HF	inner tone light	+\$o
LT	light tone	+\$o
LU	soft white	+\$o
TR	clear	+\$o
WN	warm grey neutral	+\$o

Step 5	. Drawer Finish	
1B	khaki	+\$0
2B	juniper	+\$o
3B	beachglass	+\$o
4B	plum	+\$o
5B	java	+\$o
5E	aquamarine	+\$o
6F	midnight	+\$o
DA	deep blue	+\$o
HF	inner tone light	+\$o
LT	light tone	+\$o
LU	soft white	+\$o
VR	vivid red	+\$o
WN	warm grey neutral	+\$o
YT	yellow	+\$o
ZP	terra cotta	+\$o

#### 72"H Clinical Supply Storage Cart

continued

ts	Sten 6	. Key Number		46	key number 46	+\$0
G		yed alike (K)		40	key number 47	+\$0 +\$0
ply	01	key number 01	+\$o	47 48	key number 48	+\$0 +\$0
Procedure/Supply Carts	02	key number oz	+\$0 +\$0	40 49	key number 49	+\$0 +\$0
re/	02	key number 02 key number 03	+\$0 +\$0	49 50	key number 50	+\$0 +\$0
edu	04	key number og	+\$0 +\$0	51	key number 51	+\$0 +\$0
roc	04	key number 05	+\$0 +\$0	52	key number 52	+\$0 +\$0
	06	key number of	+\$0 +\$0	53	key number 53	+\$0 +\$0
	07	key number 07	+\$0 +\$0	54	key number 54	+\$0 +\$0
	07	key number o8	+\$0 +\$0	55	key number 55	+\$0 +\$0
	08		+\$0 +\$0	56	key number 56	+\$0 +\$0
	10	key number og	+\$0 +\$0	50 57		+\$0 +\$0
	10	key number 10	+\$0 +\$0	57 58	key number 57	+\$0 +\$0
		key number 11			key number 58	+\$0 +\$0
	12	key number 12	+\$0	59	key number 59	+\$0 +\$0
	13	key number 13	+\$o	60	key number 60	+\$0 +\$0
	14	key number 14	+\$o	61	key number 61	
	15	key number 15	+\$o	62	key number 62	+\$o
	16	key number 16	+\$o	63	key number 63	+\$o
	17	key number 17	+\$o	64	key number 64	+\$o
	18	key number 18	+\$o	65	key number 65	+\$0
	19	key number 19	+\$o	66	key number 66	+\$o
	20	key number 20	+\$o	67	key number 67	+\$o
	21	key number 21	+\$o	68	key number 68	+\$o
	22	key number 22	+\$o	69	key number 69	+\$0
	23	key number 23	+\$o	70	key number 70	+\$0
	24	key number 24	+\$0	71	key number 71	+\$0
	25	key number 25	+\$0	72	key number 72	+\$0
	26	key number 26	+\$o	73	key number 73	+\$0
	27	key number 27	+\$o	74	key number 74	+\$0
	28	key number 28	+\$o	75	key number 75	+\$0
	29	key number 29	+\$0	76	key number 76	+\$0
	30	key number 30	+\$o	77	key number 77	+\$0
	31	key number 31	+\$o	78	key number 78	+\$o
	32	key number 32	+\$o	79	key number 79	+\$o
	33	key number 33	+\$o	80	key number 80	+\$o
	34	key number 34	+\$o	81	key number 81	+\$o
	35	key number 35	+\$0	82	key number 82	+\$o
	36	key number 36	+\$0	83	key number 83	+\$o
	37	key number 37	+\$o	84	key number 84	+\$o
	38	key number 38	+\$o	85	key number 85	+\$o
	39	key number 39	+\$o	86	key number 86	+\$o
	40	key number 40	+\$o	87	key number 87	+\$o
	41	key number 41	+\$o	88	key number 88	+\$o
	42	key number 42	+\$o	89	key number 89	+\$o
	43	key number 43	+\$o	90	key number 90	+\$o
	44	key number 44	+\$o	91	key number 91	+\$o
	45	key number 45	+\$o	92	key number 92	+\$o

#### 72"H Clinical Supply Storage Cart

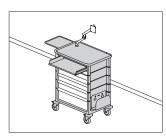
continued

93	key number 93	+\$o
94	key number 94	+\$o
95	key number 95	+\$o
96	key number 96	+\$o
97	key number 97	+\$o
98	key number 98	+\$o
99	key number 99	+\$o

**Procedure/Supply Carts** 

#### Storage and Technology Cart

CTT.



#### Product Information

#### Description

Storage and technology carts provide the ability to combine charting, inventory management, and storage in 1 cart. This cart has Flo® throughmount hardware installed on the left side of the cart top and is ready to accept a Flo monitor arm, sold separately. The cart has a raised-edge top and an optional shelf that slides out on the left or right side. It comes with a rail-attached power outlet strip or a bracket to mount a field-supplied power strip, and a cable management channel. There are 2 1"-diameter holes in the upper back of the cart body on the left and right sides for routing mouse and keyboard wires, and 10 interior slots at 3" intervals. When using the keyboard shelf, there are 9 available interior slots. The cart has 5" casters; 2 swivel/brake casters in front, 2 swivel casters in back.

Flo is an easy to move, slim profile monitor arm that can support a single flat panel monitor or laptop holder. It has a  $13^{1/4}$ " heightadjustment range, a  $20^{5/8}$ " extension range, and allows the monitor to tilt  $40^{\circ}$  upward and  $-40^{\circ}$  downward. The arm includes a quickdisconnect feature that allows easy installation and removal of a monitor or laptop holder. It has integrated cable management along the underside of the arm, and a visual indicator that shows the arm's tension setting. The arm meets VESA 75mm and 100mm standards (Video Electronic Standards Association-Mounting Interface Standard). An allen wrench for adjusting arm tension is included. Cart ships with Flo through-mount hardware attached. The arm slides onto the mount; no additional hardware required.

#### Notes

Keyboard shelf has full-extension drawer slides and holds up to 25 pounds. Finish is black.

Cart is compatible only with Flo monitor arm.

Flo arm accommodates monitor and laptop weights ranging from 7 to 20 pounds.

Order the following products separately:

- Flo single screen monitor arm-arm only (Y92090.) (open market)
- Optional laptop mount (Y91177.) for Flo arm (open market)
- Cord wrap (CT779.)
- Drawers, drawer accessories, shelves, cassettes, and holders
- Rail-mounted electrical components, containers, and holders

Flo monitor arm will always mount on left side of cart and CPU holder on the right side to balance the weight.

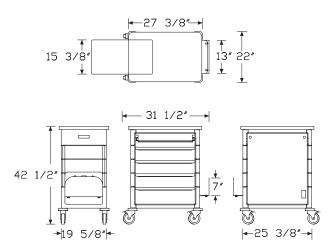
Laptop mount (Y91177.) requires 100mm VESA plate (not included). It supports laptops of varying widths up to 11" deep and  $1^{1}/_{2}$ " thick. It supports docking stations up to 11" wide and 5" deep.

Flip-up shelf (CT750.) cannot be mounted on the same side of the cart as the CPU holder.

Side-mounted CPU holder finish is soft white (LU).

Side-mounted CPU holder width adjusts to hold computer cases ranging from  $4''-6^{1}/_{2}''$  wide. Maximum cube space for CPU cases is  $6^{1}/_{2}''$  wide×13'' deep×25'' high. Maximum weight capacity of CPU holder is 50 pounds.

#### Dimensions

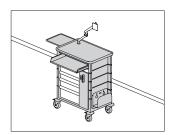


continued

Speci	fication Information		
Step 1.			
CTT.			
Step 2	. Cart Interior Width		
342	20 series		
142	24 series		
Step 3	. Тор		
60C	raised-edge top		
60SC	raised-edge top with slide-out shelf		
Step 4	. Keyboard Shelf		
N	no keyboard shelf		
Y	keyboard shelf		
Prices	for Steps 1-4.		
		Ν	Y
CTT.	342 60C	\$872	1017
	60SC	\$1027	1172
	142 60C	\$892	1038
	60SC	\$1057	1203
Step 5	. Surface Finish		
HF	inner tone light		+\$0
LT	light tone		+\$0
LU	soft white		+\$0
WN	warm grey neutral		+\$0
Step 6	. CPU Side Mount Options		
NCR	for no CPU or for used with Compact CPU		+\$0
RMC	right side mounted CPU holder		+\$85
Step 7	. Power Strip		
RMB	includes rail and mounting bracket only		+\$0
RPS	includes rail with power strip		+\$130

#### Locking Storage and Technology Cart

CTTL.



# Procedure/Supply Carts

#### Product Information

#### Description

Storage and technology carts provide the ability to combine charting, inventory management, and storage in 1 cart. Flo® through-mount hardware comes installed on the left side of the cart top and is ready to accept a Flo monitor arm, sold separately. This 42"-high cart includes a divider between keyboard tray and storage to allow keyboard access while the storage can remain locked by the 36"-high lock bar. The cart has a raised-edge top and an optional shelf that slides out on the left or right side. It comes with a rail-attached power outlet strip or a bracket to mount a field-supplied power strip, and a cable management channel. There are 2 1"-diameter holes in the upper back of the cart body on the left and right sides for routing mouse and keyboard wires, and 8 interior slots at 3" intervals. The cart has 5" casters; 2 swivel/brake casters in front, 2 swivel casters in back.

The lockbar prevents unauthorized access to drawers or cassette bins. It offers multiple security and access options and re-locks automatically when closed. Keyless entry options have a sleep mode for tamper protection when several incorrect codes are entered, a 9-volt battery "jump" capability, and a keyed backup. Batteries included.

A wide range of capabilities can be utilized with the proximity reader option when used with the proximity lock bar software kit, sold separately. The proximity reader will read most low frequency HID Prox Cards (125 kHz). The use of a card other than one from Herman Miller, Inc., should be verified. Various combinations of "user" and "supervisor" codes can be set.

Flo is an easy to move, slim profile monitor arm that can support a single flat panel monitor or laptop holder. It has a  $13^{1/4}$ " heightadjustment range, a  $20^{5/8}$ " extension range, and allows the monitor to tilt  $40^{\circ}$  upward and  $-40^{\circ}$  downward. The arm includes a quickdisconnect feature that allows easy installation and removal of a monitor or laptop holder. It has integrated cable management along the underside of the arm, and a visual indicator that shows the arm's tension setting. The arm meets VESA 75mm and 100mm standards (Video Electronic Standards Association-Mounting Interface Standard). An allen wrench for adjusting arm tension is included. Cart ships with Flo through-mount hardware attached. The arm slides onto the mount; no additional hardware required.

#### Notes

Keyboard shelf has full-extension drawer slides and holds up to 25 pounds. Finish is black.

Cart is compatible only with Flo monitor arm.

Flo arm accommodates monitor and laptop weights ranging from 7 to 20 pounds.

Order the following products separately:

- Flo single screen monitor arm-arm only (Y92090.)
- Optional laptop mount (Y91177.) for Flo arm
- Cord wrap (CT779.)
- Drawers, drawer accessories, shelves, cassettes, and holders
- Rail-mounted electrical components, containers, and holders
- Lock bar software kit (CT631.)
- Proximity access (CT623., CT624.)

Flo monitor arm will always mount on left side of cart and CPU holder on the right side to balance the weight.

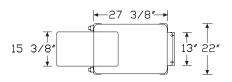
Laptop mount (Y91177.) requires 100mm VESA plate (not included). It supports laptops of varying widths up to 11" deep and  $1^{1}/_{2}$ " thick. It supports docking stations up to 11" wide and 5" deep.

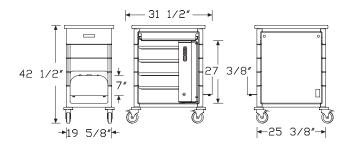
Flip-up shelf (CT750.) cannot be mounted on the same side of the cart as the CPU holder.

Side-mounted CPU holder finish is soft white (LU).

Side-mounted CPU holder width adjusts to hold computer cases ranging from  $4"-6^{1}/_{2}"$  wide. Maximum cube space for CPU cases is  $6^{1}/_{2}"$  wide×13" deep×25" high. Maximum weight capacity of CPU holder is 50 pounds.

Dimensions





# Specification Information Step 1. CTTL.

Step 2	2. Cart Interior Width	
342	20 series	
142	24 series	

Step 3. Top

60C	raised-edge top
60SC	raised-edge top with slide-out shelf

#### Step 4. Lockbar

- B basic lock bar
- D deluxe lock bar
- P proximity lock bar

#### Step 5. Lock

- K keyed alike
- L keyed differently

#### Prices for Steps 1-5.

			BK	BL	DK	DL	РК	PL
CTTL.	342 600	2	\$1508	1507	1717	1716	2314	2313
	609	5C	\$1662	1662	1871	1871	2468	2468
	142 600	-	\$1529	1528	1738	1737	2334	2333
	609	5C	\$1693	1693	1902	1902	2498	2498

Step 6	. Base/Lock Bar Finish	
HF	inner tone light	+\$0
LT	light tone	+\$0
LU	soft white	+\$o
WN	warm grey neutral	+\$o
Step 7	. CPU Side Mount Options	

NCR	for no CPU or for used with Compact CPU	+\$o
RMC	right side mounted CPU holder	+\$85

```
      Step 8. Power Strip

      RMB includes rail and mounting bracket only
      +$0

      RPS includes rail with power strip
      +$130

      Step 9. Key Number
```

```
For keyed alike (K)

01 key number 01

02 key number 02

03 key number 03
```

+\$o

+\$o

+\$o

04	key number o4	+\$0
05	key number 05	+\$0
06	key number o6	+\$0
07	key number 07	+\$o
08	key number o8	+\$o
09	key number 09	+\$o
10	key number 10	+\$o
11	key number 11	+\$0
12	key number 12	+\$0
13	key number 13	+\$0
14	key number 14	+\$0
15	key number 15	+\$0
16	key number 16	+\$0
17	key number 17	+\$0
18	key number 18	+\$o
19	key number 19	+\$o
20	key number 20	+\$0
21	key number 21	+\$0
22	key number 22	+\$0
23	key number 23	+\$0
24	key number 24	+\$0
25	key number 25	+\$0
26	key number 26	+\$0
27	key number 27	+\$0
29	key number 29	+\$0
30	key number 30	+\$0
31	key number 31	+\$0
32	key number 32	+\$0 +\$0
33 34	key number 33	+\$0 +\$0
54 35	key number 34 key number 35	+\$0 +\$0
36	key number 36	+\$0
37	key number 30	+\$0
38	key number 38	+\$0
39	key number 39	+\$0
40	key number 39	+\$0
41	key number 41	+\$0
42	key number 42	+\$0
43	key number 43	+\$0
44	key number 44	+\$0
45	key number 45	+\$0
46	key number 46	+\$0
47	key number 47	+\$0
48	key number 48	+\$0
49	key number 49	+\$0
50	key number 50	+\$0
51	key number 51	+\$0

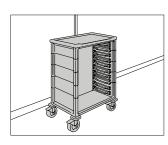
# Locking Storage and Technology Cart *continued*

52	key number 52	+\$o
53	key number 53	+\$o
54	key number 54	+\$o
55	key number 55	+\$o
56	key number 56	+\$o
57	key number 57	+\$o
58	key number 58	+\$o
59	key number 59	+\$o
60	key number 60	+\$o
61	key number 61	+\$o
62	key number 62	+\$o
63	key number 63	+\$o
64	key number 64	+\$o
65	key number 65	+\$o
66	key number 66	+\$o
67	key number 67	+\$o
68	key number 68	+\$o
69	key number 69	+\$o
70	key number 70	+\$o
71	key number 71	+\$o
72	key number 72	+\$o
73	key number 73	+\$o
74	key number 74	+\$o
75	key number 75	+\$o
76	key number 76	+\$o
77	key number 77	+\$o
78	key number 78	+\$o
79	key number 79	+\$o
80	key number 80	+\$o
81	key number 81	+\$o
82	key number 82	+\$o
83	key number 83	+\$o
84	key number 84	+\$o
85	key number 85	+\$o
86	key number 86	+\$o
87	key number 87	+\$o
88	key number 88	+\$0
89	key number 89	+\$0
90	key number 90	+\$0
91	key number 91	+\$0
92	key number 92	+\$0
93	key number 93	+\$o
94	key number 94	+\$o
95	key number 95	+\$o
96	key number 96	+\$o
97	key number 97	+\$o
98	key number 98	+\$o

99 key number 99

+\$0

#### Single-Wide Cart



#### CT142. CT172. CT336. CT342. CT372.

CT136.

#### Product Information

#### Description

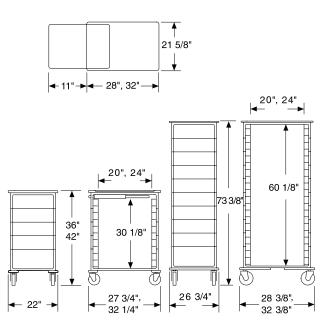
This 20"-deep cart has 2 swivel/brake casters in front, 2 swivel casters in back, and bumpers on all 4 corners. It is available with a 20"- or 24"-wide interior. The 36"- and 42"-high carts have a raised-edge top, an optional shelf that slides out on the left or right side, and 5" casters; the 72"-high cart has a flat top and 6" casters. The 36"-high cart has 4 segments with 8 slots; the 42"-high cart has 5 segments with 10 slots; and the 72"-high cart has 10 segments with 20 slots.

#### Notes

Order the following products separately:

- Cart-mounted shelves, rails, trays, and holders
- Closure and lock components
- Drawers, drawer accessories, shelves, cassettes, and holders
- Rail-mounted electrical components, containers, and holders

#### Dimensions



#### **Specification Information** Step 1.

CT

#### Step 2. Cart Interior Width

- **3** 20" wide
- **1** 24" wide

#### Step 3. Height

- **36.** 36" high
- **42.** 42" high
- **72.** 72" high

#### Step 4. Top

#### For 36" high (36.) or 42" high (42.)

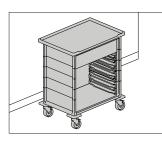
- 60N raised-edge top
- 60S raised-edge top with slide-out shelf

For 72"	high (72.)
10N	flat top

\$688 \$857 \$707
\$857
\$707
\$876
\$1142
\$722
\$892
\$744
\$913
\$1193
+\$o
+\$o
+\$o
+\$U

#### Single-Wide Cart, Dual Access

CT142.



#### Product Information

#### Description

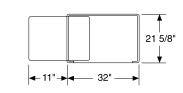
This 42"-high cart provides access to the interior from the front and back, making it ideal for use as a response cart. It has a raised-edge top and an optional shelf that slides out on the left or right. A breakaway bar at front and back are also included. The cart has 5" casters; 2 swivel/ brake casters in front, 2 swivel casters in back. It has a 24"-wide interior and slots at 3" intervals (7 slots in the front and 3 slots in the back) to hold interior components.

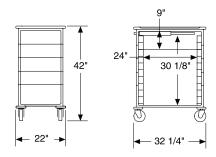
#### Notes

Order the following products separately:

- Cart-mounted shelves, rails, trays, and holders
- $\bullet$  Drawers, drawer accessories, shelves, cassettes, and holders
- Rail-mounted electrical components, containers, and holders

#### Dimensions





#### Specification Information

Step 1. **CT142.** 

#### Step 2. Top

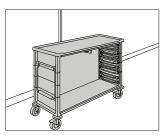
61B raised-edge top

61S raised-edge top with slide-out shelf

Prices for Steps 1-2.	
CT142. 61B	\$875
61S	\$1044

Step 3	. Surface Finish	
HF	inner tone light	+\$o
LT	light tone	+\$o
LU	soft white	+\$o
WN	warm grey neutral	+\$o

#### Double-Wide Cart



#### Product Information

#### Description

This 20"-deep cart has 1 swivel/brake caster and 1 swivel/direction-lock caster in front, 2 swivel casters in back, and bumpers on all 4 corners. A pull handle is installed on the left side of segment 4. 36"- and 42"-high carts have a flat top and 5" casters; the 72"-high cart has a flat top and 6" casters. The 36"- and 42"-high carts are available with a top or full spine; the 72"-high cart is available with or without a spine.

CT236. CT242. CT272. CT436. CT442. CT442.

Dimensions

#### Notes

Height, spine, and interior slot combinations are:

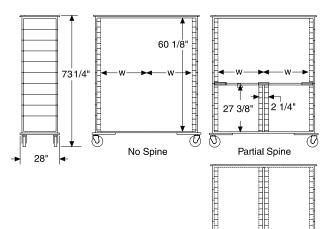
- Height-Spine-Interior Slots
- 36"—top spine—2 single-wide slots and 7 double-wide slots
- 36"—full spine—16 single-wide slots
- 42"-top spine-2 single-wide slots and 9 double-wide slots
- 42"—full spine—20 single-wide slots
- 72"-no spine-20 double-wide slots
- 72"—partial spine—16 single-wide slots and 12 double-wide slots
- 72"-full spine-40 single-wide slots

Top spine extends 3'' from the top of a 36''- or 42''-high cart. Partial spine extends  $27^{1/2''}$  from the bottom of a 72''-high cart and includes a double-wide wire shelf.

Order the following products separately:

- Cart-mounted shelves, rails, trays, and holders
- Closure and lock components
- Drawers, drawer accessories, shelves, cassettes, and holders
- Rail-mounted electrical components, containers, and holders

# $\begin{array}{c} & & & \\ & & & & \\ & & & \\ & & & & \\ & & & \\ & & & \\ & & & \\ & & & \\ & & & \\ & & & \\ & & & \\ & & & \\ & & & & \\ & & & \\ & &$



đ

 $(\mathcal{V})$ 

Full Spine

СТ					
Step 2.	Cart Interior Width				
4	2 20"-wide sections				
2	2 24"-wide sections				
Step 3.	Height				
36.	36″ high				
42.	42″ high				
72.	72" high				
Step 4.	Тор				
For 36"	' high (36.) or 42" high (42.	.)			
60	flat top				
For 72"	' high (72.)				
10	flat top				
Step 5	Spine				
- (c q ).					
	' high (36.) or 42" high (42.	.)			
		)			
For 36"	' high (36.) or 42" high (42	)			
For 36" T F	<i>high (36.) or 42" high (42.</i> top spine	)			
For 36" T F	high (36.) or 42" high (42. top spine full spine	)			
For 36" T F For 72"	high (36.) or 42" high (42. top spine full spine high (72.)	)			
For 36" T F For 72" N	high (36.) or 42" high (42. top spine full spine high (72.) no spine	)			
For 36" T F F For 72" N 4 F	<i>high (36.) or 42" high (42.</i> top spine full spine <i>high (72.)</i> no spine partial spine	)			
For 36" T F F For 72" N 4 F Prices 1	<sup>1</sup> high (36.) or 42" high (42. top spine full spine <sup>1</sup> high (72.) no spine partial spine full spine for Steps 1-5.	)  N	T	4	
For 36" T F F For 72" N 4 F	<sup>1</sup> high (36.) or 42" high (42. top spine full spine <sup>1</sup> high (72.) no spine partial spine full spine for Steps 1-5.		T \$964	4	113
For 36" T F F For 72" N 4 F Prices 1	<i>high (36.) or 42" high (42.</i> top spine full spine <i>high (72.)</i> no spine partial spine full spine for Steps 1-5.			4	113
For 36" T F For 72" N 4 F Prices 1 CT436.	high (36.) or 42" high (42. top spine full spine high (72.) no spine partial spine full spine for Steps 1-5. 60 60		\$964	4 1827	116
For 36" T F For 72" N 4 F Prices 1 CT436.	<pre>/ high (36.) or 42" high (42. top spine full spine / high (72.) no spine partial spine full spine for Steps 1-5. 60 60 10</pre>	N 	\$964	_	

Step 6.	Surface Finish	
HF	inner tone light	+\$o
LT	light tone	+\$o
LU	soft white	+\$o
WN	warm grey neutral	+\$o

\$1653

1857

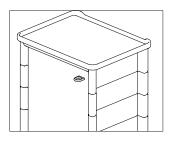
—

1893

CT272. 10

#### Laptop Lock Loop

CT714.



#### Product Information

#### Description

This loop attaches to the back of a cart body. It is used with a standard laptop locking cable in order to secure a laptop to the cart body.

-1 1/8″ -

↑ 1/2″ ↓

#### Notes

Locking cable not included.

- 1 1/2″ -

#### Dimensions



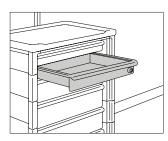
#### Step 1.

CT714.

# Procedure/Supply Carts



CT501. CT511.



#### **Product Information**

#### Description

This drawer fits into a single- or double-wide cart and has stops to prevent accidental removal. It is available with no lock, a keyed lock, or keyless lock. Includes 1 label clip.

The 3"-high drawer fills 1 set of cart slots; the 6"-high drawer fills 2 sets of cart slots; the 9"-high drawer fills 3 sets of cart slots.

#### Notes

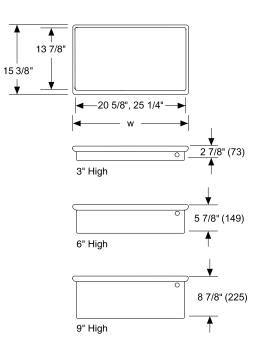
- Order optional accessories separately:
- 3"-high drawer organizer kit, 20"-wide cart interior (CT580., CT581., CT582., CT583., CT584., or CT585.)
- 3"-high drawer organizer kit, 24"-wide cart interior (CT560., CT561., CT562., CT563., or CT564.)
- $\bullet$  6"-high drawer organizer kit, 20"-wide cart interior (CT575. or CT576.)
- 6"-high drawer organizer kit, 24"-wide cart interior (CT570. or CT571.)
- Clear lid (CT508.)
- Drawer/shelf divider (CT550.)
- Full-extension drawer slides (CT504.) for 3"- or 6"-high drawer with no lock

Drawer with keyed or keyless lock cannot be used with full-extension drawer slides.

Drawer with keyless lock option (P) cannot be used with lockbar installed on left side of cart.

Keyed lock is located on right side; keyless lock is located on left side. For general information on locks, see Keyed-Alike Information in Appendices.

#### Dimensions



Step 1.					
CT5					
Step 2.	Cart Interior Width				
01.	20" wide				
11.	24" wide				
Step 3.	Height				
For 20"	wide (01.)				
03	3″ high				
06	6″ high				
09	9" high				
For 24"	wide (11.)				
03	3" high				
06	6" high				
For no . L K P	<i>lock (*), skip this step.</i> keyed differently keyed alike keyless lock				
Prices f	or Steps 1-4.				
		*	L	К	P
CT501.		\$52	105	105	336
	06	\$66	119	119	349
	09	\$85	138	138	368
CT511.		\$53	107	107	337
	06	\$67	120	120	350

2Bjuniper+3Bbeachglass+	\$o \$o \$o
2Bjuniper+3Bbeachglass+	\$o \$o
3B beachglass +	\$o
-	
4B nlum +	
	\$o
5B java +	\$o
5E aquamarine +	\$o
6F midnight +	\$o
DA deep blue +	\$o
HF inner tone light +	\$o
LT light tone +	\$o
LU soft white +	\$o
VR vivid red +	\$o
WN warm grey neutral +	\$o
YT yellow +	\$o
ZP terra cotta +	\$o

#### Step 6. Drawer Key Number

Stepe	5. Drawer Key Numb	1
For ke	eyed alike (K)	
01	key number 01	+\$o
02	key number 02	+\$o
03	key number 03	+\$o
04	key number o4	+\$o
05	key number 05	+\$o
06	key number o6	+\$o
07	key number 07	+\$o
08	key number o8	+\$0
09	key number 09	+\$0
10	key number 10	+\$0
11	key number 11	+\$0
12	key number 12	+\$0
13	key number 13	+\$0
14	key number 14	+\$0
15	key number 15	+\$0
16	key number 16	+\$0
17	key number 17	+\$0
18	key number 18	+\$0
19	key number 19	+\$0
20	key number 20	+\$0
21	key number 21	+\$0
22	key number 22	+\$0
23	key number 23	+\$0
24	key number 24	+\$0
25	key number 25	+\$0
26	key number 26	+\$0
27	key number 27	+\$0
28	key number 28	+\$0

Procedure/Supply Carts—Interior Components

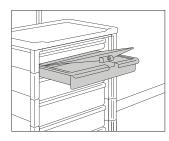
Procedure/Supply Carts—Interior Components

20	key number ee	, ¢ a
29 30	key number 29	+\$o +\$o
30 31	key number 30 key number 31	+\$0 +\$0
32	key number 32	+\$0
33	key number 33	+\$0
34	key number 34	+\$0
35	key number 35	+\$0
36	key number 36	+\$0
37	key number 37	+\$0
38	key number 38	+\$0
39	key number 39	+\$0
40	key number 40	+\$o
41	key number 41	+\$o
42	key number 42	+\$o
43	key number 43	+\$o
44	key number 44	+\$o
45	key number 45	+\$o
46	key number 46	+\$o
47	key number 47	+\$o
48	key number 48	+\$0
49	key number 49	+\$0
50	key number 50	+\$0
51	key number 51	+\$0
52	key number 52	+\$0
53	key number 53	+\$0
54	key number 54	+\$o
55	key number 55	+\$o
56 57	key number 56	+\$o +\$o
57 58	key number 57 key number 58	+\$0 +\$0
58 59	key number 59	+\$0
60	key number 60	+\$0
61	key number 61	+\$0
62	key number 62	+\$0
63	key number 63	+\$0
64	key number 64	+\$0
65	key number 65	+\$0
66	key number 66	+\$o
67	key number 67	+\$o
68	key number 68	+\$o
69	key number 69	+\$o
70	key number 70	+\$o
71	key number 71	+\$o
72	key number 72	+\$o
73	key number 73	+\$0
74	key number 74	+\$0
75	key number 75	+\$o

76	key number 76	+\$o
77	key number 77	+\$o
78	key number 78	+\$o
79	key number 79	+\$o
80	key number 8o	+\$o
81	key number 81	+\$o
82	key number 82	+\$o
83	key number 83	+\$o
84	key number 84	+\$o
85	key number 85	+\$o
86	key number 86	+\$o
87	key number 87	+\$o
88	key number 88	+\$o
89	key number 89	+\$o
90	key number 90	+\$o
91	key number 91	+\$o
92	key number 92	+\$o
93	key number 93	+\$o
94	key number 94	+\$o
95	key number 95	+\$o
96	key number 96	+\$o
97	key number 97	+\$o
98	key number 98	+\$o
99	key number 99	+\$o

#### Drawer with Lockable Lid

CT503. CT513.



#### Product Information

#### Description

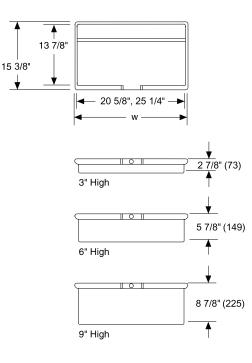
This  $15^{1/a''}$ -deep drawer fits into a single- or double-wide cart. It has a soft white, lockable lid that can open when the drawer is pulled out. The drawer has stops to prevent accidental removal and includes 1 label clip. The 3"-high drawer is  $2^{7}/{s''}$  high and fills 1 cart slot; the 6"-high drawer is  $5^{7}/{s''}$  high and fills 2 cart slots; the 9"-high drawer is  $8^{7}/{s''}$  high and fills 3 cart slots.

#### Notes

To fully extend 3"- or 6"-high drawer in 36"- or 42"-high cart, order fullextension drawer slides (CT504.) separately.

For B-size drawer with lockable lid, order A-size subcontainer only. For C-size drawer with lockable lid, order A- or B-size subcontainers only. For general information on locks, see Keyed-Alike Information in Appendices.

#### Dimensions



#### Specification Information

#### Step 1.

CT5

#### Step 2. Cart Interior Width

- **03.** 20" wide
- **13.** 24" wide

#### Step 3. Height

For 20	o" wide (03.)			
03	3″ high	 	 	 
06	6″ high			
09	9" high			
For 24	4" wide (13.)	 	 	 
06	6″ high	 	 	 

#### Step 4. Lid Lock

- L keyed differently
- K keyed alike

06\$181109\$1991CT513. 06\$1871Step 5. Drawer Finish1Bkhaki+2Bjuniper+3Bbeachglass+4Bplum+5Bjava+5Eaquamarine+6Fmidnight+HFinner tone light+LTlight tone+LUsoft white+VRvivid red+	Prices	for Steps 1-4.		
06         \$181         1           09         \$199         1           CT513. 06         \$187         1           Step 5. Drawer Finish           IB         khaki         +           2B         juniper         +         3B         beachglass         +           4B         plum         +         5E         aquamarine         +           6F         midnight         +         +         DA         deep blue         +           HF         inner tone light         +         +         LU         soft white         +           VR         vivid red         +         +         VR         +			L	к
09\$1991CT513. 06\$1871Step 5. Drawer Finish11Bkhaki+2Bjuniper+3Bbeachglass+4Bplum+5Bjava+5Eaquamarine+6Fmidnight+HFinner tone light+LTlight tone+LUsoft white+VRvivid red+	CT503	3. 03	\$173	173
CT513. 06\$1871Step 5. Drawer Finish11Bkhaki+2Bjuniper+3Bbeachglass+4Bplum+5Bjava+5Eaquamarine+6Fmidnight+DAdeep blue+HFinner tone light+LUsoft white+VRvivid red+		06	\$181	181
Step 5. Drawer Finish1Bkhaki+2Bjuniper+3Bbeachglass+4Bplum+5Bjava+5Eaquamarine+6Fmidnight+DAdeep blue+HFinner tone light+LUsoft white+VRvivid red		09	\$199	199
1Bkhaki+2Bjuniper+3Bbeachglass+4Bplum+5Bjava+5Eaquamarine+6Fmidnight+DAdeep blue+HFinner tone light+LTlight tone+LUsoft white+VRvivid red+	CT513	3. 06	\$187	187
2Bjuniper+3Bbeachglass+4Bplum+5Bjava+5Eaquamarine+6Fmidnight+DAdeep blue+HFinner tone light+LTlight tone+LUsoft white+VRvivid red+	Step <u>-</u>	5. Drawer Finish		
3Bbeachglass+4Bplum+5Bjava+5Eaquamarine+6Fmidnight+DAdeep blue+HFinner tone light+LTlight tone+LUsoft white+VRvivid red+	1 <b>B</b>	khaki		+\$0
4Bplum+5Bjava+5Eaquamarine+6Fmidnight+DAdeep blue+HFinner tone light+LTlight tone+LUsoft white+VRvivid red+	2 <b>B</b>	juniper		+\$0
5Bjava+5Eaquamarine+6Fmidnight+DAdeep blue+HFinner tone light+LTlight tone+LUsoft white+VRvivid red+	3B	beachglass		+\$0
5Eaquamarine+6Fmidnight+DAdeep blue+HFinner tone light+LTlight tone+LUsoft white+VRvivid red+	4B	plum		+\$0
6Fmidnight+DAdeep blue+HFinner tone light+LTlight tone+LUsoft white+VRvivid red+	5B	java		+\$0
DAdeep blue+HFinner tone light+LTlight tone+LUsoft white+VRvivid red+	5E	aquamarine		+\$0
HFinner tone light+LTlight tone+LUsoft white+VRvivid red+	6F	midnight		+\$0
LT     light tone     +:       LU     soft white     +:       VR     vivid red     +:	DA	deep blue		+\$0
LU soft white +. VR vivid red +.	HF	inner tone light		+\$0
VR vivid red +	LT	light tone		+\$0
	LU	soft white		+\$0
WN warm grey neutral +	VR	vivid red		+\$0
	WN	warm grey neutral		+\$0
YT yellow +	YT	yellow		+\$0
ZP terra cotta +	ZP	terra cotta		+\$0

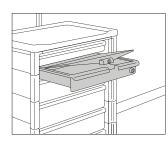
Stop	6. Lid Key Number		46	key number 46	+\$0
	eyed alike (K)		40 47	key number 47	+\$0 +\$0
01	key number 01	+\$0	47 48	key number 48	+\$0 +\$0
02	key number 02	+\$0	49	key number 49	+\$0
03	key number 03	+\$0	50	key number 50	+\$0
04	key number 04	+\$0	51	key number 51	+\$0
05	key number 05	+\$0	52	key number 52	+\$0
06	key number of	+\$0	53	key number 53	+\$0
07	key number 07	+\$0	54	key number 54	+\$0
08	key number og	+\$0	55	key number 55	+\$o
09	key number og	+\$0	56	key number 56	+\$o
10	key number 10	+\$0	57	key number 57	+\$0
11	key number 11	+\$0	58	key number 58	+\$0
12	key number 12	+\$0	59	key number 59	+\$0
13	key number 13	+\$0	60	key number 60	+\$0
14	key number 14	+\$0	61	key number 61	+\$0
15	key number 15	+\$0	62	key number 62	+\$0
16	key number 16	+\$o	63	key number 63	+\$0
17	key number 17	+\$o	64	key number 64	+\$0
18	key number 18	+\$o	65	key number 65	+\$o
19	key number 19	+\$o	66	key number 66	+\$o
20	key number 20	+\$o	67	key number 67	+\$o
21	key number 21	+\$o	68	key number 68	+\$o
22	key number 22	+\$o	69	key number 69	+\$o
23	key number 23	+\$o	70	key number 70	+\$o
24	key number 24	+\$o	71	key number 71	+\$o
25	key number 25	+\$o	72	key number 72	+\$o
26	key number 26	+\$o	73	key number 73	+\$o
27	key number 27	+\$o	74	key number 74	+\$o
28	key number 28	+\$o	75	key number 75	+\$o
29	key number 29	+\$o	76	key number 76	+\$o
30	key number 30	+\$o	77	key number 77	+\$o
31	key number 31	+\$o	78	key number 78	+\$o
32	key number 32	+\$o	<b>79</b>	key number 79	+\$o
33	key number 33	+\$o	80	key number 80	+\$o
34	key number 34	+\$o	81	key number 81	+\$0
35	key number 35	+\$o	82	key number 82	+\$o
36	key number 36	+\$o	83	key number 83	+\$o
37	key number 37	+\$o	84	key number 84	+\$o
38	key number 38	+\$o	85	key number 85	+\$o
39	key number 39	+\$0	86	key number 86	+\$0
40	key number 40	+\$0	87	key number 87	+\$0
41	key number 41	+\$0	88	key number 88	+\$0
42	key number 42	+\$0	89	key number 89	+\$0
43	key number 43	+\$0	90	key number 90	+\$0
44	key number 44	+\$0	91	key number 91	+\$0
45	key number 45	+\$o	92	key number 92	+\$0

#### Drawer with Lockable Lid continued

93	key number 93	+\$o
94	key number 94	+\$o
95	key number 95	+\$o
96	key number 96	+\$o
97	key number 97	+\$o
98	key number 98	+\$o
99	key number 99	+\$o

#### Locked Drawer with Lockable Lid

CT505. CT515.



#### **Product Information**

#### Description

This drawer fits into a single- or double-wide cart and has stops to prevent accidental removal. It has a soft white, lockable lid that can open when the drawer is pulled out, and is available with a keyed lock or keyless lock. Includes 1 label clip.

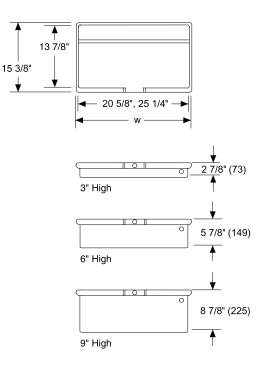
The 3"-high drawer fills 1 set of cart slots; the 6"-high drawer fills 2 sets of cart slots; the 9"-high drawer fills 3 sets of cart slots.

#### Notes

Drawer with keyless lock option (P) cannot be used with lockbar installed on left side of cart.

Keyed lock is located on right side; keyless lock is located on left side. For B-size drawer with lockable lid, order A-size subcontainer only. For C-size drawer with lockable lid, order A- or B-size subcontainers only. For general information on locks, see Keyed-Alike Information in Appendices.

#### Dimensions



#### Specification Information

#### Step 1. **CT5**

#### .....

#### Step 2. Cart Interior Width

- **05.** 20" wide
- **15.** 24" wide

#### Step 3. Height

#### For 20" wide (05.)

<b>03</b> 3" high	
-------------------	--

- **06** 6" high
- **09** 9" high

#### For 24" wide (15.)

- **03** 3" high
- **06** 6" high

L

#### Step 4. Drawer/Lid Lock

- keyed differently
- **K** keyed alike
- P keyless lock

Prices for Steps 1-4.			
	L	К	Р
CT505. 03	\$223	223	453
06	\$236	236	466
09	\$255	255	485
CT515. 03	\$224	224	454
06	\$237	237	467

continued

Step	5. Drawer Finish		29	key number 29	+\$o
1B	khaki	+\$o	30	key number 30	+\$o
2B	juniper	+\$o	31	key number 31	+\$o
3B	beachglass	+\$o	32	key number 32	+\$0
4B	plum	+\$o	33	key number 33	+\$0 +\$0 +\$0 +\$0 +\$0 +\$0
5B	java	+\$o	34	key number 34	+\$0
5E	aquamarine	+\$o	35	key number 35	+\$o
6F	midnight	+\$o	36	key number 36	+\$o
DA	deep blue	+\$o	37	key number 37	+\$o
HF	inner tone light	+\$o	38	key number 38	+\$0 +\$0
LT	light tone	+\$o	39	key number 39	+\$o
LU	soft white	+\$o	40	key number 40	+\$0 +\$0 +\$0
VR	vivid red	+\$o	41	key number 41	+\$o
WN	warm grey neutral	+\$o	42	key number 42	+\$o
ΥT	yellow	+\$o	43	key number 43	+\$o
ZP	terra cotta	+\$o	44	key number 44	+\$0 +\$0 +\$0
			45	key number 45	+\$o
Step	6. Drawer Key Number		46	key number 46	+\$o
For ke	eyed alike (K)		47	key number 47	+\$o
01	key number 01	+\$o	48	key number 48	+\$o
02	key number 02	+\$o	49	key number 49	+\$o
03	key number 03	+\$o	50	key number 50	+\$o
04	key number 04	+\$o	51	key number 51	+\$o
05	key number 05	+\$o	52	key number 52	+\$o
06	key number o6	+\$o	53	key number 53	+\$0
07	key number 07	+\$o	54	key number 54	+\$o
08	key number o8	+\$o	55	key number 55	+\$0
09	key number 09	+\$o	56	key number 56	+\$0
10	key number 10	+\$o	57	key number 57	+\$0
11	key number 11	+\$o	58	key number 58	+\$o
12	key number 12	+\$o	59	key number 59	+\$o
13	key number 13	+\$o	60	key number 60	+\$o
14	key number 14	+\$o	61	key number 61	+\$0
15	key number 15	+\$o	62	key number 62	+\$0
16	key number 16	+\$o	63	key number 63	+\$0
17	key number 17	+\$0	64	key number 64	+\$0
18	key number 18	+\$0	65	key number 65	+\$0
19	key number 19	+\$0	66	key number 66	+\$0
20	key number 20	+\$0	67	key number 67	+\$0
21	key number 21	+\$0	68	key number 68	+\$o
22	key number 22	+\$0	69	key number 69	+\$o
23	key number 23	+\$0	70	key number 70	+\$o
24	key number 24	+\$0	71	key number 71	+\$o
25	key number 25	+\$0	72	key number 72	+\$o
26	key number 26	+\$0	73	key number 73	+\$o
27	key number 27	+\$0	74	key number 74	+\$o
28	key number 28	+\$0	75	key number 75	+\$o

# Locked Drawer with Lockable Lid

continued

Procedure/Supply Carts – Interior Components

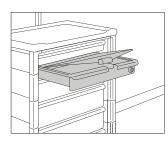
	76	key number 76	+\$o	21	key number 21	+\$o
	77	key number 77	+\$o	22	key number 22	+\$o
	78	key number 78	+\$o	23	key number 23	+\$o
	79	key number 79	+\$o	24	key number 24	+\$o
_	80	key number 80	+\$o	25	key number 25	+\$o
•	81	key number 81	+\$o	26	key number 26	+\$o
	82	key number 82	+\$0	27	key number 27	+\$o
	83	key number 83	+\$0	28	key number 28	+\$0
	84	key number 84	+\$0	29	key number 29	+\$0
	85	key number 85	+\$0	30	key number 30	+\$0
	86	key number 86	+\$0	31	key number 31	+\$0
	87	key number 87	+\$0	32	key number 32	+\$0
-	88	key number 88	+\$0	33	key number 33	+\$0
•	89	key number 89	+\$0	34	key number 34	+\$0
	90	key number 90	+\$0	35	key number 35	+\$0
	91	key number 91	+\$0	36	key number 36	+\$0
	92	key number 92	+\$0	37	key number 37	+\$0
	93	key number 93	+\$0	38	key number 38	+\$o
	94	key number 94	+\$0	39	key number 39	+\$o
	95	key number 95	+\$0	40	key number 40	+\$o
	96	key number 96	+\$o	41	key number 41	+\$o
	97	key number 97	+\$o	42	key number 42	+\$o
	98	key number 98	+\$o	43	key number 43	+\$o
	99	key number 99	+\$0	44	key number 44	+\$o
	C+	Liel Kass Normalisen		45	key number 45	+\$0
		Lid Key Number		46	key number 46	+\$0
		ed alike (K) or keyless lock (P)	. ¢.	47	key number 47	+\$0
	01	key number of	+\$0	48	key number 48	+\$0
	02	key number oz	+\$o +\$o	49 50	key number 49	+\$0
	03	key number og	+\$0 +\$0	50 51	key number 50	+\$0
	04 05	key number o4 key number o5	+\$0 +\$0	51 52	key number 51 key number 52	+\$o +\$o
	06	key number of	+30 +\$0	52	key number 53	+⊅0 +\$0
	07	key number o7	+30 +\$0	55 54	key number 54	+⊅0 +\$0
	08	key number of	+\$0 +\$0	55	key number 55	+\$0 +\$0
	09	key number og	+\$0 +\$0	56	key number 56	+\$0 +\$0
	10	key number 10	+\$0 +\$0	57	key number 57	+\$0 +\$0
	11	key number 11	+\$0 +\$0	58	key number 58	+\$0 +\$0
	12	key number 12	+\$0	59	key number 59	+\$0
	13	key number 12 key number 13	+\$0 +\$0	60		+\$0 +\$0
	14	key number 14	+\$0 +\$0	61		+\$0 +\$0
	15	key number 15	+\$0	62		+\$0
	16	key number 16	+\$0	63	-	+\$0
	17	key number 17	+\$0	64		+\$0
	18	key number 18	+\$0	65		+\$0
	19	key number 19	+\$0	66		+\$0
	20	key number 20	+\$0	67		+\$0
		.,	<del>.</del> -		· / · · · · · · · · · · · · · · · · · ·	

# Locked Drawer with Lockable Lid

continued

68	key number 68	+\$o
69	key number 69	+\$o
70	key number 70	+\$o
71	key number 71	+\$o
72	key number 72	+\$o
73	key number 73	+\$o
74	key number 74	+\$o
75	key number 75	+\$o
76	key number 76	+\$o
77	key number 77	+\$o
78	key number 78	+\$o
79	key number 79	+\$o
80	key number 80	+\$o
81	key number 81	+\$o
82	key number 82	+\$o
83	key number 83	+\$o
84	key number 84	+\$o
85	key number 85	+\$o
86	key number 86	+\$o
87	key number 87	+\$o
88	key number 88	+\$o
89	key number 89	+\$o
90	key number 90	+\$o
91	key number 91	+\$o
92	key number 92	+\$o
93	key number 93	+\$o
94	key number 94	+\$o
95	key number 95	+\$o
96	key number 96	+\$o
97	key number 97	+\$o
98	key number 98	+\$o
99	key number 99	+\$o

CT502. CT512.



# **Product Information**

# Description

This drawer fits into a single- or double-wide cart and has stops to prevent accidental removal. It has a soft white lid that can open when the drawer is pulled out, and is available with a keyed lock or keyless lock. Includes 1 label clip.

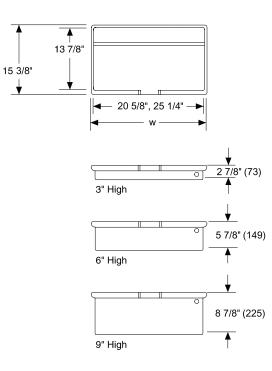
The 3"-high drawer fills 1 set of cart slots; the 6"-high drawer fills 2 sets of cart slots; the 9"-high drawer fills 3 sets of cart slots.

# Notes

Drawer with keyless lock option (P) cannot be used with lockbar installed on left side of cart.

Keyed lock is located on right side; keyless lock is located on left side. For B-size drawer with lockable lid, order A-size subcontainer only. For C-size drawer with lockable lid, order A- or B-size subcontainers only. For general information on locks, see Keyed-Alike Information in Appendices.

#### Dimensions



## Specification Information

# Step 1.

# CT5

#### Step 2. Cart Interior Width

- 02. 20" wide
- **12.** 24" wide

#### Step 3. Height

For 20"	wide (02.)
03	3" high

06	6″ high	

**09** 9" high

# For 24" wide (12.)

**06** 6" high

# Step 4. Drawer Lock

- L keyed differently
- K keyed alike
- P keyless lock

ΖP

terra cotta

Prices	for Steps 1-4.			
		L	К	Р
CT502	. 03	\$174	174	403
	06	\$187	187	417
	09	\$205	205	467
CT512	. 06	\$188	188	418
Step 5	. Drawer Finish			
1B	khaki			+\$0
2B	juniper			+\$o
3B	beachglass			+\$o
4B	plum			+\$o
5B	java			+\$o
5E	aquamarine			+\$o
6F	midnight			+\$o
DA	deep blue			+\$o
HF	inner tone light			+\$o
LT	light tone			+\$o
LU	soft white			+\$o
VR	vivid red			+\$o
WN	warm grey neutral			+\$o
YT	yellow			+\$o

+\$0

	6. Drawer Key Number	40		key number 46	+\$0
ог ке 1	eyed alike (K)	47 +\$o 44		key number 47	+\$o +\$o
2	key number 01 key number 02	+\$0 4		key number 48 key number 49	+\$0
3	key number 02 key number 03	+\$0 <b>5</b>		key number 50	+\$0
4	key number 03	+\$0 53		key number 51	+\$0
5	key number 05	+\$0 52		key number 52	+\$0
6	key number o6	+\$0 53		key number 53	+\$0
7	key number 07	+\$0 54		key number 54	+\$0
8	key number o8	+\$0 5!		key number 55	+\$0
9	key number 09	+\$o 50	6	key number 56	+\$o
0	key number 10	+\$o 57	7	key number 57	+\$o
1	key number 11	+\$o 58	8	key number 58	+\$o
2	key number 12	+\$o 59	9	key number 59	+\$o
3	key number 13	+\$0 <b>6</b>	0	key number 60	+\$o
4	key number 14	+\$0 <b>6</b> 2	1	key number 61	+\$o
5	key number 15	+\$0 <b>6</b> 2	2	key number 62	+\$o
6	key number 16	+\$0 <b>6</b> 3	3	key number 63	+\$o
7	key number 17	+\$0 <b>6</b> 4	4	key number 64	+\$o
3	key number 18	+\$0 <b>6</b> !	5	key number 65	+\$o
)	key number 19	+\$0 <b>6</b>	6	key number 66	+\$0
)	key number 20	+\$0 <b>6</b> ;		key number 67	+\$0
L	key number 21	+\$0 <b>6</b> 8	8	key number 68	+\$0
-	key number 22	+\$0 <b>6</b> 9		key number 69	+\$0
3	key number 23	+\$o <b>7</b> (		key number 70	+\$0
ŀ	key number 24	+\$0 7		key number 71	+\$0
5	key number 25	+\$0 72		key number 72	+\$0
6	key number 26	+\$0 73		key number 73	+\$o
7	key number 27	+\$0 74		key number 74	+\$o
8	key number 28	+\$0 7!		key number 75	+\$0
9 0	key number 29	+\$0 70		key number 76	+\$o +\$o
1	key number 30	+\$0 77 +\$0 78		key number 77	+\$0 +\$0
2	key number 31 key number 32	+\$0 78		key number 78 key number 79	+\$0 +\$0
3	key number 33	+\$0 <b>8</b>		key number 80	+\$0 +\$0
, t	key number 34	+\$0 <b>8</b>		key number 81	+\$0 +\$0
5	key number 35	+\$0 <b>8</b> 2		key number 82	+\$0 +\$0
, 5	key number 36	+\$0 <b>8</b>		key number 83	+\$0
7	key number 37	+\$0 <b>8</b> 4		key number 84	+\$0
3	key number 38	+\$0 <b>8</b> !		key number 85	+\$0
)	key number 39	+\$0 80		key number 86	+\$0
)	key number 40	+\$0 8		key number 87	+\$0
l	key number 41	+\$0 8		key number 88	+\$0
2	key number 42	+\$0 <b>8</b> 9		key number 89	+\$0
3	key number 43	+\$o <b>9</b> (		key number 90	+\$0
4	key number 44	+\$o <b>9</b> :		key number 91	+\$0
5	key number 45	+\$o <b>9</b> 2		key number 92	+\$0

93	key number 93	+\$o
94	key number 94	+\$o
95	key number 95	+\$o
96	key number 96	+\$o
97	key number 97	+\$o
98	key number 98	+\$o
99	key number 99	+\$o

Subcontainer	C0231
	CO232
	CO233
	CO234
	CO235
	CO236
	CO238
	CO240
	CO369

#### Product Information

#### Description

This storage container fits into a drawer or onto a dispensing rail to organize and store small items. Package contains 12.

The A-size subcontainer is used with an A-size drawer (without lid) or A-size dispensing rail. It is  $2^{3}/_{16}$ " high; depth and width dimensions are:

Type-Depth-Width

A-1-4 $^{9}/_{16}$ "-4 $^{9}/_{16}$ "

A-2-9<sup>3</sup>/<sub>16</sub>"-4<sup>9</sup>/<sub>16</sub>"

A-4-18<sup>7</sup>/<sub>16</sub>"-4<sup>9</sup>/<sub>16</sub>"

A-5-9<sup>3</sup>/<sub>16</sub>"-9<sup>3</sup>/<sub>16</sub>"

A-8-13<sup>13</sup>/<sub>16</sub>"-2<sup>1</sup>/<sub>4</sub>"

The B-size subcontainer is used with a B-size drawer (without lid),

B-size dispensing rail, or C-size drawer. It is  $5^{3/16}$  high; depth and width dimensions are:

Type-Depth-Width

B-1-4<sup>9</sup>/<sub>16</sub>"-4<sup>9</sup>/<sub>16</sub>"

B-3-13<sup>13</sup>/<sub>16</sub>"-4<sup>9</sup>/<sub>16</sub>"

B-5-9<sup>3</sup>/<sub>16</sub>"-9<sup>3</sup>/<sub>16</sub>"

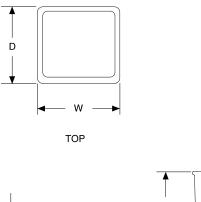
#### Notes

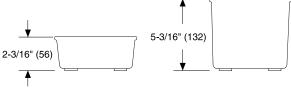
Order following products separately:

• Drawer (CO207, CO208, or CO209)

• Dispensing rail (CO365, CO366, CO367, or CO368)

#### Dimensions





A-SIZE FRONT Procedure/Supply Carts—Interior Components

**B-SIZE** 

FRONT

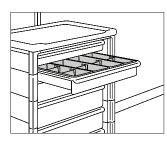
Step 1.	
C0	
Step 2. Size	
231FF a-1	
<b>232FF</b> a-2	
<b>233FF</b> a-3	
<b>234FF</b> a-4	
<b>235FF</b> a-5	
<b>369FF</b> a-8	
<b>236FF</b> b-1	
<b>238FF</b> b-3	
<b>240FF</b> b-5	
24011 0-5	
Prices for Steps 1-2.	
	\$7
CO231FF	
Prices for Steps 1-2. CO231FF CO232FF CO233FF	\$7: \$7: \$8:
C0231FF C0232FF	\$73
C0231FF C0232FF C0233FF	\$7: \$8: \$8:
CO231FF CO232FF CO233FF CO234FF	\$7 \$8 \$8 \$8
CO231FF CO232FF CO233FF CO234FF CO235FF	\$7: \$8: \$8: \$8: \$8: \$8: \$7:
CO231FF CO232FF CO233FF CO234FF CO235FF CO2369FF	\$7 \$8 \$8 \$8 \$8 \$7 \$7
CO231FF CO232FF CO233FF CO234FF CO235FF CO369FF CO236FF	\$7 <u>;</u> \$80

LU soft white

+\$0

Procedure/Supply Carts—Interior Components

# 3"-High Drawer Organizer Kit, 20"-Wide Cart Interior



CT580.
CT581.
CT582.
CT583.
CT584.
CT585.

# Product Information

#### Description

This kit fits inside a 3"-high drawer and has 6 combinations of subcontainers and subcontainer dividers. Finish is soft white.

The A-size subcontainer is  $2^{3}/_{16}$ " high. Width and depth dimensions are: Type—Width—Depth

 $A-1-4^{9/16}$ "-4 $^{9/16}$ "

A-2-4<sup>9</sup>/<sub>16</sub>"-9<sup>3</sup>/<sub>16</sub>"

 $A-3-4^{9/16}$ "-13<sup>13</sup>/16"

 $A-4-4^{9/16}$   $-18^{7/16}$ 

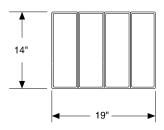
 $A-5-9^{3/16}"-9^{3/16}"$ 

A-8-2<sup>1</sup>/<sub>4</sub>"-13<sup>13</sup>/<sub>16</sub>"

#### Notes

Order 3"-high drawer (CT501.03) separately. Full kit will interfere with drawer locking mechanism.

Dimensions





## Specification Information

#### Step 1. **CT58**

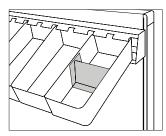
Step 2. Components

- **0.03** 4 a-3 subcontainers, 6 a-3 dividers
- **1.03** 1 a-3 subcontainer, 6 a-8 subcontainers, 2 a-3 dividers, 7 a-8 dividers
- **2.03** 2 a-1 subcontainers, 2 a-2 subcontainers, 1 a-3 subcontainer, 2 a-8 subcontainers, 4 a-3 dividers, 3 a-8 dividers
- **3.03** 3 a-3 subcontainers, 2 a-8 subcontainers, 4 a-3 dividers, 3 a-8 dividers
- 4.03 4 a-2 subcontainers, 1 a-4 subcontainer, 8 a-3 dividers
- **5.03** 2 a-1 subcontainers, 2 a-3 subcontainers, 1 a-5 subcontainer, 4 a-3 dividers

Prices for Steps 1-2.	
CT580.03	\$36
CT581.03	\$38
CT582.03	\$38
CT583.03	\$36
CT584.03	\$36
CT585.03	\$36

# Subcontainer Divider

CO378 CO379 CO380



## Product Information

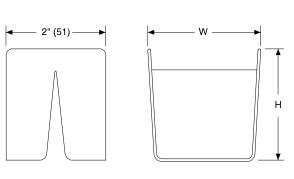
# Description

This divider fits into subcontainers to separate and organize stored items. A divider can be adjusted by sliding it to the desired position. The divider is not available for A-5 and B-5 subcontainers. Package contains 12.

The divider for an A-8 subcontainer is  $1^{5}/_{8}$ " high and  $2^{1}/_{8}$ " wide; the divider for an A-1, A-2, A-3, or A-4 subcontainer is  $1^{5}/8''$  high and  $4^{1}/4''$ wide; and the divider for a B-1 or B-3 subcontainer is 4" high and  $4^{1}/4"$ wide.

Dimensions

Procedure/Supply Carts—Interior Components



SIDE

FRONT

# Specification Information

Step 1. CO3

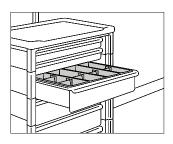
Step 2. Usage		
78FF	for a-8 subcontainer	
79FF	for a-1, a-2, a-3, or a-4 subcontainers	

80FF for b-1 or b-3 subcontainers

Prices fo	or Steps 1-2.	
CO378F	F	\$68
CO379F	F	\$68
CO380F	F	\$70
Step 3. S	Surface Finish	
LU	soft white	+\$o

2	
soft white	+\$o

# 6"-High Drawer Organizer Kit, CT575. 20"-Wide Cart Interior CT576.



#### Product Information

#### Description

This kit fits inside a 6"- or 9"-high drawer and has 2 combinations of subcontainers and subcontainer dividers. Finish is soft white.

The B-size subcontainer is  $5^{3/_{16}}$  high. Width and depth dimensions are: Type—Width—Depth


$$B-1-4^{9/16}-4^{9/16}$$

B-3 $-4^{9}/_{16}$ " $-13^{13}/_{16}$ " B-5 $-9^{3}/_{16}$ " $-9^{3}/_{16}$ "

# Notes

Order 6"- or 9"-high drawer (CT501.06 or CT501.09) separately. Full kit will interfere with drawer locking mechanism.

### Dimensions



Step	1.

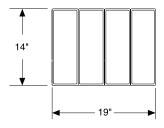
CT57

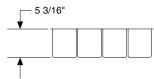
Step 2. Components

- 5.06 4 b-3 subcontainers, 4 b-3 dividers
- 6.06 2 b-1 subcontainers, 2 b-3 subcontainers, 1 b-5 subcontainer, 2 b-3 dividers

#### Prices for Steps 1-2.

CT575.06 CT576.06 \$45





# 3"-High Drawer Organizer Kit, 24"-Wide Cart Interior

7	
$ \downarrow$	
$\neg$	

CT561. CT562. CT563.
CT563.
CT564.

# **Product Information**

# Description

This kit fits inside a 3"-high drawer and has 5 combinations of

subcontainers and subcontainer dividers. Finish is soft white.

The A-size subcontainer is  $2^{3}/_{16}$ " high. Width and depth dimensions are: Type—Width—Depth

A-1-4<sup>9</sup>/<sub>16</sub>"-4<sup>9</sup>/<sub>16</sub>"

A-2-4<sup>9</sup>/<sub>16</sub>"-9<sup>3</sup>/<sub>16</sub>"

A-3-4<sup>9</sup>/16"-13<sup>13</sup>/16"

A-4-4<sup>9</sup>/<sub>16</sub>"-18<sup>7</sup>/<sub>16</sub>"

 $A-5-9^{3/_{16}}-9^{3/_{16}}$ 

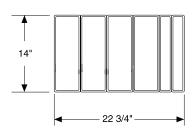
A-8-2<sup>1</sup>/<sub>4</sub>"-13<sup>13</sup>/<sub>16</sub>"

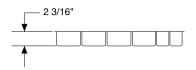
#### Notes

Order 3"-high drawer (CT511.03) separately.

Full kit will interfere with drawer locking mechanism.

## Dimensions





## Specification Information

# CT56

Step 1.

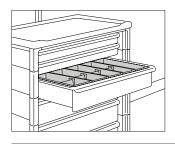
#### Step 2. Components

- **0.03** 4 a-3 subcontainers, 2 a-8 subcontainers, 6 a-3 dividers, 3 a-8 dividers
- **1.03** 2 a-1 subcontainers, 2 a-2 subcontainers, 1 a-3 subcontainer, 4 a-8 subcontainers, 4 a-3 dividers, 6 a-8 dividers
- **2.03** 4 a-2 subcontainers, 1 a-4 subcontainer, 2 a-8 subcontainers, 6 a-3 dividers, 3 a-8 dividers
- **3.03** 2 a-2 subcontainers, 1 a-3 subcontainer, 1 a-4 subcontainer, 1 a-5 subcontainer, 6 a-3 dividers
- **4.03** 1 a-3 subcontainer, 8 a-8 subcontainers, 2 a-3 dividers, 14 a-8 dividers

Prices for Steps 1-2.	
CT560.03	\$40
CT561.03	\$49
CT562.03	\$40
CT563.03	\$37
CT564.03	\$53

# 6"-High Drawer Organizer Kit, 24"-Wide Cart Interior

CT570. CT571.



## Product Information

#### Description

This kit fits inside a 6"-high drawer and has 2 combinations of subcontainers and subcontainer dividers. Finish is soft white. The B-size subcontainer is  $5^{3}/_{16}$ " high. Width and depth dimensions are:

Type-Width-Depth B- $1-4^{9/_{16}}$ "- $4^{9/_{16}}$ "

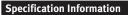
B-3-4<sup>9</sup>/<sub>16</sub>"-13<sup>13</sup>/<sub>16</sub>"

B-5-9<sup>3</sup>/<sub>16</sub>"-9<sup>3</sup>/<sub>16</sub>"

## Notes

Order 6"-high drawer (CT511.06) separately. Full kit will interfere with drawer locking mechanism.

Dimensions



Step	1.
CT57	

...,

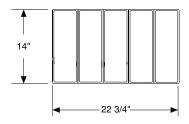
Step 2. Components

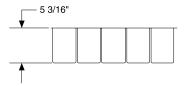
0.06 5 b-3 subcontainers, 4 b-3 dividers

1.06 2 b-1 subcontainers, 3 b-3 subcontainers, 1 b-5 subcontainer, 3 b-3 dividers

#### Prices for Steps 1-2.

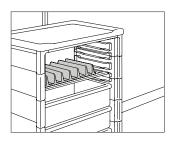
CT570.06 CT571.06 \$52





# Drawer/Shelf Divider

CT550.



# Product Information

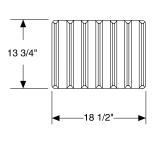
# Description

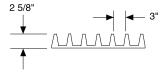
This divider fits inside a drawer or on a solid, single-wide shelf. It organizes IV bags, tape rolls, and other small items. Finish is soft white.

# Notes

Order drawer (CT501.) or solid, single-wide shelf (CT523.) separately.

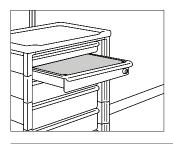
#### Dimensions





## Specification Information

Step 1. **CT550.03** 



## Product Information

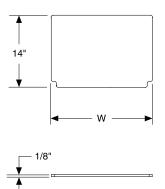
Description

This clear lid fits on a 20"- or 24"-wide drawer and provides top closure.

# Notes

Order drawer (CT501. or CT511.) separately.

## Dimensions



# Specification Information

Step 1.	
CT508.	

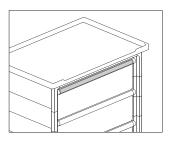
de
de

## Prices for Steps 1-2.

CT508. 20 24 Procedure/Supply Carts – Interior Components \$74 \$78

# Drawer Color Strips

CT990.



# **Product Information**

# Description

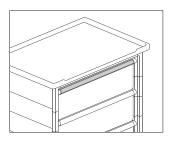
These colored plastic strips can be inserted into drawer label holders or adhere directly to drawer handles to provide color-coded identification. Package of 8 includes 1 of each of the following colors: red, pink, green, orange, yellow, blue, purple, and white.

## Specification Information

Step 1. CT990.L8

# Drawer Color Strips

CT991.



## Product Information

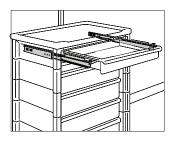
Description

These colored plastic strips can be inserted into drawer label holders or adhere directly to drawer handles to provide color-coded identification. Package contains 8 labels of the specified color.

Specification Information			
Step 1			
СТ991	• A	\$95	
Step 2	. Label Color		
RED	red A	+\$o	
PNK	pink 🔺	+\$o	
GRN	green A	+\$o	
ORN	orange A	+\$o	
YLW	yellow A	+\$o	
BLU	blue A	+\$o	
PRP	purple A	+\$o	
WHT	white A	+\$o	

# Full-Extension Drawer Slides, Single-Wide Cart

CT504.

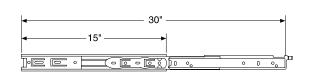


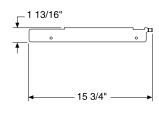
## Product Information

# Description

These slides are factory installed in the drawer slots of a 36"- or 42"-high, single-wide cart. They hold 3"- or 6"-high non-locking drawers or drawers with lockable lids. The slides extend 15" for easy access to contents. They cannot be field installed.

Dimensions





# Specification Information

Step 1. **CT504.** 

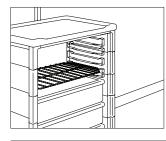
Step	2.	Slot	Location
Jucp	<u>~</u> •	5101	Location

- **02** 2nd slot from top
- **03** 3rd slot from top
- 04 4th slot from top
- **05** 5th slot from top
- 06 6th slot from top
- 07 7th slot from top
- **08** 8th slot from top
- **09** 9th slot from top, 42"-high cart only
- **10** 10th slot from top, 42"-high cart only

Prices for Steps 1-2.	
CT504. 01	\$77
02	\$77
03	\$77
04	\$77
05	\$77
06	\$77
07	\$77
08	\$77
09	\$77
10	\$77

# Wire Shelf

CT521.	
CT522.	
CT525.	
CT526.	

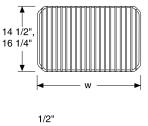


## Product Information

#### Description

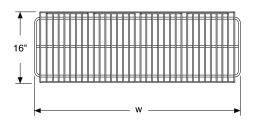
This powder-coated wire shelf fills 1 slot of a single- or double-wide cart. Finish is soft white.

#### Dimensions





Single-Wide Cart





Double-Wide Cart

# Specification Information

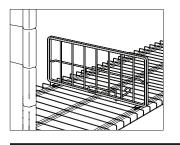
# Step 1.

CT52

CT522.	\$69
CT521.	\$70
CT526.	\$96
CT525.	\$116

Step	2. Cart Interior Width/Application
2.	20"-wide, single-wide cart
1.	24"-wide, single-wide cart
6.	20"-wide, double-wide cart
<b>5.</b> 24"-wide, double-wide cart	
Price	s for Steps 1-2.
CT52	1
CTES	1

# Wire Shelf Divider



# **Product Information**

# Description

This 7"-high, 15"-deep divider attaches to a double-wide wire shelf. Finish is soft white. Package contains 3.

# Notes

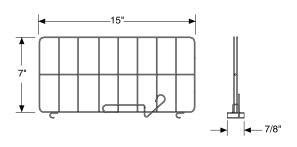
Order double-wide wire shelf (CT525. or CT526.) separately.

## Dimensions

Specification Information

Step 1. **CT527.** 

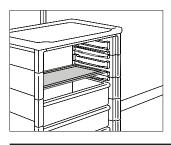
\$203



Procedure/Supply Carts—Interior Components

# Solid Shelf

CT523.

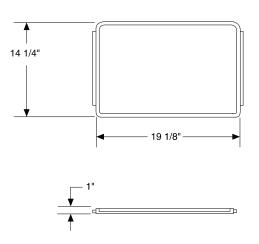


## Product Information

## Description

This thermoplastic shelf fills 1 slot of a single-wide cart with an interior width of 20"-wide. Finish is soft white.

## Dimensions

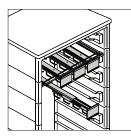


# Specification Information

# Step 1.

CT523.

# Pullout Catheter Rack



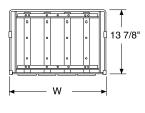
## Product Information

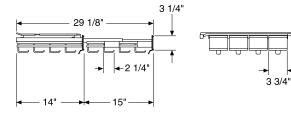
# Description

This rack fits into the slots of a single-wide, 72"-high cart or doublewide cart with full spine to organize catheters. Each pullout slide has 4 prongs, 4 side label clips, and 1 front label holder. Each prong holds up to 10 catheters. Finish is soft white.

The rack is 20" or 24" wide. The 20"-wide rack has 4 independent slides; the 24"-wide rack has 5 independent slides.

## Dimensions





# Specification Information

Step 1. **CT738.** 

Step 2. Cart Interior Width

**2004** 20" wide

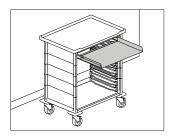
2405 24" wide

#### Prices for Steps 1-2.

CT738. 2004 2405 \$435 \$507

# Keyboard Shelf

CT801.



# **Product Information**

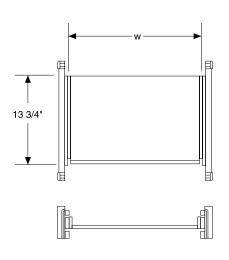
Description

This keyboard shelf attaches to a single-wide cart. It has full-extension drawer slides and holds up to 25 pounds. Finish is black.

#### Notes

Keyboard shelf cannot be field installed.

Dimensions



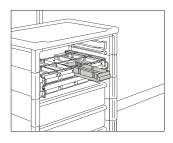
# Specification Information

Step 1. **CT801.** 

Step 2	. Width		
20	20" wide		
24	24" wide		
Prices	for Steps 1-2.		
СТ801. 20			\$157
	24		\$157
Step 3	. Surface Finish		
BU	black umber		+\$o

# Cassette Bin

CT548.



# **Product Information**

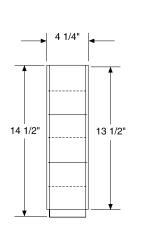
# Description

This bin fits inside an 8- or 10-bin cassette. Package contains 10 bins, 20 dividers, and 10 label clips. Finish is soft white.

# Notes

Order 8-bin (CT542.08) or 10-bin (CT543.10) cassette separately.

#### Dimensions

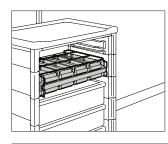




## Specification Information

Step 1. **CT548.** 

CT542. CT543.



# Product Information

Description

This cassette fills 2 slots of a single-wide cart or double-wide cart with a spine. It has a cassette shell and 8 or 10 patient bins with dividers and label clips. The cassette does not include a cover. Finish is soft white.

#### Notes

Order additional or replacement cassette bins (CT548.) separately. Order optional cassette cover (CT542.C or CT543.C) separately.

Dimensions

Step	1
<b>CT54</b>	ł

Step 2	. Cart Application
2.08	20"-wide cart interior
3.10	24"-wide cart interior

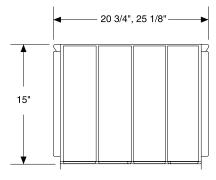
Prices for Steps 1-2.

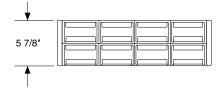
CT542.08

CT543.10

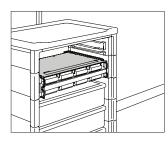
Procedure/Supply Carts—Interior Components

\$253





CT542. CT543.



# **Product Information**

# Description

This cover fits on an 8- or 10-bin cassette and provides top closure. Finish is soft white.

# Notes

Procedure/Supply Carts – Interior Components

Order 8-bin cassette (CT542.08) or 10-bin cassette (CT543.10) separately.

## Dimensions

# Specification Information

Step 1. **CT54** 

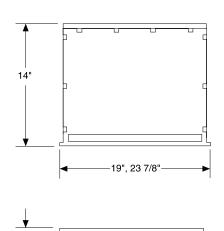
## Step 2. Cart Application

**2.C** 20"-wide cart interior

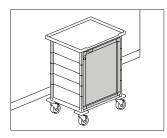
**3.C** 24"-wide cart interior

# Prices for Steps 1-2.

Filles for Steps 1-2.	
CT542.C	\$58
CT543.C	\$59



CT707. CT717.



# **Product Information**

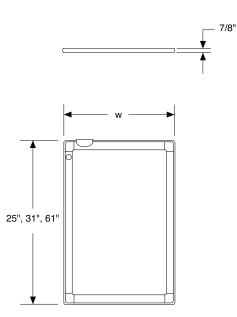
Description

This door attaches to a single- or double-wide cart to conceal contents. The single-wide cart has 1 door; the double-wide cart has 2. The doors are available with or without locks. The clear door insert is clear plastic.

# Notes

For general information on locks, see Keyed-Alike Information in Appendices.

Dimensions



# Specification Information

# Step 1.

CT7

#### Step 2. Cart Interior Width

- **07.** 20" wide
- **17.** 24" wide

# Step 3. Cart Application

- 1 single-wide cart
- 2 double-wide cart

### Step 4. Cart Height

36	36″-high cart
10	

- 42 42"-high cart72 72"-high cart
- . -

# Step 5. Lock

- N no lock
- L keyed differently

42

- K keyed alike
- P keyless lock

Prices for S	Steps 1-5.	
		N
CT707.1	36	\$231
	42	\$246
	72	\$382
2	36	\$422

794	794	928
L	К	Р
303	303	477
318	318	492
458	458	643
543	543	677
666	666	801
918	918	1053
	L 303 318 458 543 666	L K 303 303 318 318 458 458 543 543 666 666

Step 6. Door Frame Finish				
HF	inner tone light	+\$o		
LT	light tone	+\$o		
LU	soft white	+\$o		
WN	warm grey neutral	+\$o		

Ρ

461

477 611

651

763

L

287

303

437

516

628

\$533

Κ

287

303

437

516

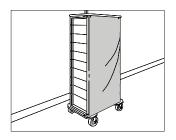
628

Step 7	. Door Insert Finish		39	key number 39	+\$o
HF	inner tone light	+\$o	40	key number 40	+\$o
LT	light tone	+\$o	41	key number 41	+\$o
LU	soft white	+\$o	42	key number 42	+\$o
TR	clear	+\$o	43	key number 43	+\$o
WN	warm grey neutral	+\$o	44	key number 44	+\$o
			45	key number 45	+\$o
Step 8	. Key Number		46	key number 46	+\$o
For key	ved alike (K)		47	key number 47	+\$o
01	key number 01	+\$o	48	key number 48	+\$o
02	key number 02	+\$o	49	key number 49	+\$o
03	key number 03	+\$o	50	key number 50	+\$o
04	key number o4	+\$o	51	key number 51	+\$o
05	key number 05	+\$o	52	key number 52	+\$o
06	key number o6	+\$o	53	key number 53	+\$o
07	key number 07	+\$o	54	key number 54	+\$o
08	key number o8	+\$o	55	key number 55	+\$o
09	key number 09	+\$o	56	key number 56	+\$o
10	key number 10	+\$o	57	key number 57	+\$o
11	key number 11	+\$o	58	key number 58	+\$o
12	key number 12	+\$o	59	key number 59	+\$o
13	key number 13	+\$o	60	key number 60	+\$o
14	key number 14	+\$o	61	key number 61	+\$o
15	key number 15	+\$o	62	key number 62	+\$o
16	key number 16	+\$o	63	key number 63	+\$o
17	key number 17	+\$o	64	key number 64	+\$o
18	key number 18	+\$o	65	key number 65	+\$o
19	key number 19	+\$o	66	key number 66	+\$o
20	key number 20	+\$o	67	key number 67	+\$o
21	key number 21	+\$o	68	key number 68	+\$o
22	key number 22	+\$o	69	key number 69	+\$o
23	key number 23	+\$o	70	key number 70	+\$o
24	key number 24	+\$o	71	key number 71	+\$o
25	key number 25	+\$o	72	key number 72	+\$o
26	key number 26	+\$o	73	key number 73	+\$0
27	key number 27	+\$o	74	key number 74	+\$o
28	key number 28	+\$o	75	key number 75	+\$o
29	key number 29	+\$0	76	key number 76	+\$0
30	key number 30	+\$o	77	key number 77	+\$o
31	key number 31	+\$o	78	key number 78	+\$o
32	key number 32	+\$o	<b>79</b>	key number 79	+\$o
33	key number 33	+\$o	80	key number 80	+\$0
34	key number 34	+\$o	81	key number 81	+\$0
35	key number 35	+\$o	82	key number 82	+\$0
36	key number 36	+\$o	83	key number 83	+\$0
37	key number 37	+\$o	84	key number 84	+\$o
38	key number 38	+\$o	85	key number 85	+\$o

86	key number 86	+\$o
87	key number 87	+\$o
88	key number 88	+\$o
89	key number 89	+\$o
90	key number 90	+\$o
91	key number 91	+\$o
92	key number 92	+\$o
93	key number 93	+\$o
94	key number 94	+\$o
95	key number 95	+\$o
96	key number 96	+\$o
97	key number 97	+\$o
98	key number 98	+\$o
99	key number 99	+\$o

# Curtain

CT703. CT705. CT713. CT715.



# **Product Information**

Description

This removable nylon curtain hangs from the top of a 72"-high, single- or double-wide cart to conceal contents. Curtain color is charcoal.

## Specification Information

Step 1. **CT7** 

Step 2. Cart Interior Width

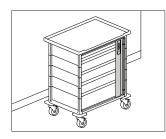
- **1** 20" wide
- 0 24" wide

# Step 3. Cart Application

- 3.72 single-wide cart
- 5.72 double-wide cart

Prices for Steps 1-3.	
CT713.72	\$79
CT715.72	\$102
CT703.72	\$85
СТ705.72	\$105

CT621. CT710.



#### Product Information

Description

This bar prevents unauthorized access to drawers or cassette bins within a 36"- or 42"-high cart. It offers multiple security and access options and re-locks automatically when closed. The basic keyless entry option allows access using a single programmable code that can be changed by a supervisor. Uses 2 AAA batteries (included).

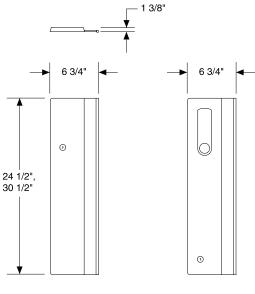
## Notes

Keyless entry options have a sleep mode to provide tamper protection when several incorrect codes are entered.

Keyless entry options have a 9-volt battery "jump" capability and a keyed back-up.

For general information on locks, see Keyed-Alike Information in Appendices.

#### Dimensions



Keyed Entry

Keyless Entry

#### Specification Information

# Step 1.

Step 2. Type						
710.	keyed entry					
621.	basic keyless entry™					
Step 3.	Step 3. Cart Height					

36 36"-high cart42 42"-high cart

\_\_\_\_\_

# Step 4. Lock Position L left side lock

- **R** right side lock

### Step 5. Lock

For keyed differently (\*), skip this step.

K keyed alike

R

Prices for Steps 1-5.		
	*	К
CT710. 36 L	\$190	190
R	\$190	190
42 L	\$199	199
R	\$199	199
	*	к
CT621. 36 L	\$354	354
R	\$354	354
42 L	\$391	391

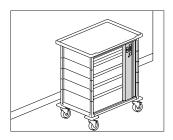
Step	6. Surface Finish	
HF	inner tone light	+\$o
LT	light tone	+\$o
LU	soft white	+\$o
WN	warm grey neutral	+\$o

Step	Step 7. Key Number					
For k	eyed alike (K)					
01	key number 01	+\$0				
02	key number 02	+\$o				
03	key number 03	+\$o				
04	key number 04	+\$o				
05	key number 05	+\$o				
06	key number o6	+\$o				

\$391

391

	07	key number 07	+\$o	54	key number 54	+\$o
	08	key number o8	+\$o	55	key number 55	+\$o
	09	key number 09	+\$o	56	key number 56	+\$o
	10	key number 10	+\$o	57	key number 57	+\$o
	11	key number 11	+\$0	58	key number 58	+\$0
	12	key number 12	+\$0	59	key number 59	+\$0
	13	key number 12 key number 13	+\$o	60	key number 60	+\$0
	14	key number 13 key number 14	+\$0 +\$0	61	key number 61	+\$0 +\$0
	15	key number 15	+\$0	62	key number 62	+\$0
	16	key number 16	+\$o	63	key number 63	+\$o
	17	key number 17	+\$0	64	key number 64	+\$o
	18	key number 18	+\$o	65	key number 65	+\$0
	19	key number 19	+\$o	66	key number 66	+\$0
	20	key number 20	+\$o	67	key number 67	+\$o
	21	key number 21	+\$o	68	key number 68	+\$o
•	22	key number 22	+\$0	69	key number 69	+\$o
•	23	key number 23	+\$o	70	key number 70	+\$o
	24	key number 24	+\$o	71	key number 71	+\$o
	25	key number 25	+\$o	72	key number 72	+\$o
	26	key number 26	+\$o	73	key number 73	+\$o
	27	key number 27	+\$o	74	key number 74	+\$o
	28	key number 28	+\$o	75	key number 75	+\$o
	29	key number 29	+\$o	76	key number 76	+\$o
	30	key number 30	+\$0	77	key number 77	+\$o
	31	key number 31	+\$0	78	key number 78	+\$0
	32	key number 32	+\$0	79	key number 79	+\$0
	33	key number 33	+\$0	80	key number 80	+\$0
	34	key number 34	+\$0	81	key number 81	+\$0
	35	key number 35	+\$o	82	key number 82	+\$0
	36	key number 36	+\$0 +\$0	83	key number 83	+\$0 +\$0
	37		+\$0 +\$0			+\$0 +\$0
		key number 37		84 87	key number 84	
	38	key number 38	+\$o	85	key number 85	+\$o
	39	key number 39	+\$0	86	key number 86	+\$o
	40	key number 40	+\$0	87	key number 87	+\$o
	41	key number 41	+\$0	88	key number 88	+\$o
	42	key number 42	+\$o	89	key number 89	+\$o
	43	key number 43	+\$o	90	key number 90	+\$o
	44	key number 44	+\$o	91	key number 91	+\$o
	45	key number 45	+\$o	92	key number 92	+\$o
	46	key number 46	+\$o	93	key number 93	+\$o
	47	key number 47	+\$o	94	key number 94	+\$o
	48	key number 48	+\$o	95	key number 95	+\$o
	49	key number 49	+\$o	96	key number 96	+\$o
	50	key number 50	+\$o	97	key number 97	+\$o
	51	key number 51	+\$o	98	key number 98	+\$o
	52	key number 52	+\$0	99	key number 99	+\$o
	53	key number 53	+\$0			
	-	,				



## **Product Information**

#### Description

This bar prevents unauthorized access to drawers or cassette bins within a 36"- or 42"-high cart. It offers multiple security and access options and re-locks automatically when closed. It includes an alarm that is supervisor programmable and signifies when the cart is not secure. A sleep mode provides tamper protection when several incorrect codes are entered. Features to overcome low power include a 9-volt battery "jump" capability and a keyed back-up. Uses 6 "C" batteries (included), and has a low battery alert. The proximity version allows up to 250 codes in any combination of "user" and "supervisor." The deluxe version allows up to 89 "user" codes and 11 "supervisor" codes. The proximity version allows access by placing proximity access component near keypad.

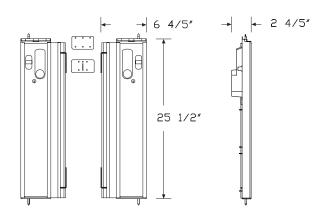
#### Notes

A wide range of capabilities can be utilized with the proximity version when used with the proximity lock bar software kit (CT631.), sold separately.

Proximity reader will read most low frequency HID Prox Cards (125 kHz). The use of a card other than Herman Miller's should be verified. For proximity reader, specify proximity access (CT623. or CT624.), sold separately.

For general information on locks, see Keyed-Alike Information in Appendices.

#### Dimensions



## **Specification Information**

#### Step 1. **CT630.**

# Step 2. Type

- D deluxe keyless entry<sup>™</sup>
- P deluxe with proximity reader

#### Step 3. Cart Height

- **36** 36"-high cart
- 42 42"-high cart

#### Step 4. Lock Position

- L left side lock
- **R** right side lock

#### Step 5. Lock

- K keyed alike
- L keyed differently

#### Prices for Steps 1-5

Prices i	013	Steps 1-5.				
			LK	LL	RK	RL
CT630.	D	36	\$522	522	522	522
		42	\$554	554	554	554
	Ρ	36	\$1240	1240	1240	1240
		42	\$1293	1293	1293	1293
Step 6.	Su	rface Finish				
HF	inı	ner tone light				+\$o
IT.	lia	ht tone				1\$0

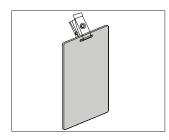
LT	light tone	+\$0	
LU	soft white	+\$o	
WN	warm grey neutral	+\$0	

Step	7. Key Number	
For k	eyed alike (K)	
01	key number 01	+\$o
02	key number 02	+\$o
03	key number 03	+\$o
04	key number o4	+\$o
05	key number 05	+\$o
06	key number o6	+\$o
07	key number 07	+\$o
08	key number o8	+\$o
09	key number 09	+\$o
10	key number 10	+\$o
11	key number 11	+\$o
12	key number 12	+\$o

	13	key number 13	+\$o	60	key number 60	+\$o
	14	key number 14	+\$o	61	key number 61	+\$o
	15	key number 15	+\$0	62	key number 62	+\$0
	16	key number 16	+\$0	63	key number 63	+\$0
	17		+\$0 +\$0			+\$0 +\$0
		key number 17		64	key number 64	
	18	key number 18	+\$0	65	key number 65	+\$0
	19	key number 19	+\$0	66	key number 66	+\$0
	20	key number 20	+\$o	67	key number 67	+\$o
	21	key number 21	+\$o	68	key number 68	+\$o
	22	key number 22	+\$o	69	key number 69	+\$o
	23	key number 23	+\$o	70	key number 70	+\$o
	24	key number 24	+\$o	71	key number 71	+\$o
	25	key number 25	+\$o	72	key number 72	+\$o
	26	key number 26	+\$0	73	key number 73	+\$o
	27	key number 27	+\$0	74	key number 74	+\$0
:	28		+\$0 +\$0			+\$0 +\$0
		key number 28		75	key number 75	
	29	key number 29	+\$0	76	key number 76	+\$0
	30	key number 30	+\$0	77	key number 77	+\$0
	31	key number 31	+\$o	78	key number 78	+\$o
	32	key number 32	+\$o	79	key number 79	+\$o
	33	key number 33	+\$o	80	key number 80	+\$o
	34	key number 34	+\$o	81	key number 81	+\$o
	35	key number 35	+\$o	82	key number 82	+\$o
	36	key number 36	+\$o	83	key number 83	+\$o
	37	key number 37	+\$0	84	key number 84	+\$o
	38	key number 38	+\$0	85	key number 85	+\$0
	39	key number 39	+\$0	86	key number 86	+\$o
	40	key number 40	+\$0 +\$0	87	key number 87	+\$0 +\$0
	41	key number 41	+\$0	88	key number 88	+\$o
	42	key number 42	+\$0	89	key number 89	+\$0
	43	key number 43	+\$0	90	key number 90	+\$0
	44	key number 44	+\$o	91	key number 91	+\$o
	45	key number 45	+\$o	92	key number 92	+\$o
	46	key number 46	+\$o	93	key number 93	+\$o
	47	key number 47	+\$o	94	key number 94	+\$o
	48	key number 48	+\$o	95	key number 95	+\$o
	49	key number 49	+\$o	96	key number 96	+\$o
	50	key number 50	+\$0	97	key number 97	+\$o
	51	key number 51	+\$0	98	key number 98	+\$0
	52	key number 52	+\$0	99		+\$0
		key number 53	+\$0 +\$0			.40
	55 54		+\$0 +\$0			
		key number 54				
	55	key number 55	+\$0			
		key number 56	+\$0			
		key number 57	+\$0			
	58	key number 58	+\$o			
	59	key number 59	+\$o			

# **Proximity Access**

CT623.



# **Product Information**

Description

This proximity access provides access to a cart lockbar with proximity reader lock (CT630.P). It is available as a card, or as a sticker that can be attached to an I.D. badge. Package of 10.

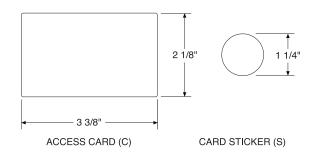
#### Notes

Proximity access card has a slot for attaching a lanyard, clip, or other carrying device.

Proximity access sticker cannot be attached to a proximity I.D. badge with the same frequency (125 kHz).

Cards (or stickers) have identical codes. For individual codes, contact Options.

### Dimensions



# Specification Information

Step 1. CT623.

Step 2. Type

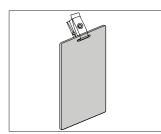
- С access card
- s card sticker

Prices for Steps 1-2.

CT623. C S

\$141 \$197

# **Proximity Access**



## Product Information

#### Description

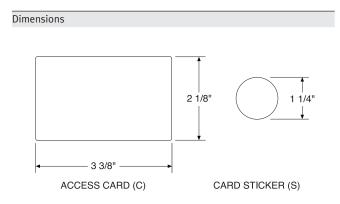
This proximity access provides access to a cart lockbar with proximity reader lock (CT630.P). It is available as a card, or as a sticker that can be attached to an I.D. badge. Package of 10.

# Notes

Proximity access card has a slot for attaching a lanyard, clip, or other carrying device.

Proximity access sticker cannot be attached to a proximity I.D. badge with the same frequency (125 kHz).

Cards (or stickers) have individual codes.



## Specification Information

Step 1. CT624.

Step 2. Type

С access card S

card sticker

Prices for Steps 1-2.	
СТ624. С	\$141
S	\$197

Step	3. Serial Number Set	
Α	Serial Numbers 1-10	+\$0
В	Serial Numbers 11-20	+\$o
С	Serial Numbers 21-30	+\$o
D	Serial Numbers 31-40	+\$o
Е	Serial Numbers 41-50	+\$o
F	Serial Numbers 51-60	+\$o
G	Serial Numbers 61-70	+\$o
н	Serial Numbers 71-80	+\$o
I –	Serial Numbers 81-90	+\$o
J	Serial Numbers 91-100	+\$o
К	Serial Numbers 101-110	+\$o
L	Serial Numbers 111-120	+\$o
М	Serial Numbers 121-130	+\$o
Ν	Serial Numbers 131-140	+\$o
0	Serial Numbers 141-150	+\$o
Ρ	Serial Numbers 151-160	+\$o
Q	Serial Numbers 161-170	+\$o
R	Serial Numbers 171-180	+\$o
S	Serial Numbers 181-190	+\$o
Т	Serial Numbers 191-200	+\$o
U	Serial Numbers 201-210	+\$o
V	Serial Numbers 211-220	+\$o
W	Serial Numbers 221-230	+\$o
Х	Serial Numbers 231-240	+\$o
Y	Serial Numbers 241-250	+\$o

#### Product Information

### Description

This software kit is used with the lock bar, proximity reader (CT6<sub>3</sub>o.P). The software is used to create and manage a database and establish settings which are downloaded into the individual lock bars. Kit includes the Windows based software on a CD and a USB cable to connect a computer to the keypad of the lock bar.

Software allows administrators to add or delete PIN codes, name individual carts and set up unique settings for each one. An audit report can be printed that indicates which user attempted entry and the date and time of attempt. Administrators can set up users for access based on times or days.

Instructions for use and interfacing with the lock bars are included in a PDF file within the software.

### Specification Information

#### Step 1. **CT631.**

Step 2. Type

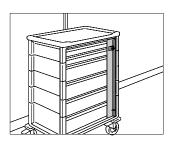
P for proximity lock bar

### Prices for Steps 1-2.

CT631. P

### Breakaway Bar

CT701.



### Product Information

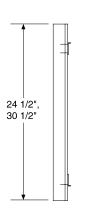
### Description

This bar is used with a breakaway tab. It indicates that the drawer or cassette contents of a 36''- or 42''-high cart are unaltered.

### Notes

Order breakaway tab (CT709.) separately.

### Dimensions



### Specification Information

Step 1. **CT701.** 

### Step 2. Cart Height

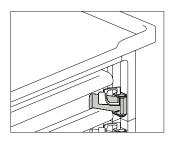
**36** 36"-high cart

**42** 42"-high cart

Prices for Steps 1-2.	
CT701. 36	\$96
42	\$102

Step 3	. Surface Finish	
HF	inner tone light	+\$0
LT	light tone	+\$o
LU	soft white	+\$o
WN	warm grey neutral	+\$o

### Breakaway Tab Holder



### Product Information

Description

This holder attaches to the front of any slot location on a 36"- or 42"-high cart. It holds a breakaway tab, indicating that the contents of an individual drawer are unaltered. Finish is red.

#### Notes

Specify breakaway tabs (CT709.) separately.

When specified with cart, breakaway tab holder is factory installed at the front of the cart on the right side.

Breakaway tab holder can be field installed with included hardware. Drilling of cart body is required.

### Specification Information

#### Step 1. СТ699.

~	-	-	٠	

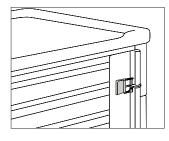
Step 2.	Slot Location
01	top slot
02	2nd slot from top
03	3rd slot from top
04	4th slot from top
05	5th slot from top
06	6th slot from top
07	7th slot from top
08	8th slot from top
09	9th slot from top, 42"-high cart only

10 10th slot from top, 42"-high cart only

Prices for Steps 1-2.	
CT699. 01	\$45
02	\$45
03	\$45
04	\$45
05	\$45
06	\$45
07	\$45
08	\$45
09	\$45
10	\$45

### Breakaway Tab

CT709.



### **Product Information**

### Description

This tab indicates that a cart's drawer or cassette contents are unaltered. Package contains 100.

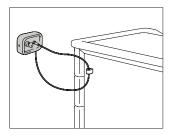
### Notes

Order breakaway bar (CT701.) or breakaway tab holder (CT699.) separately.

# Specification Information Step 1. CT709.

### Wall Lock

CT708.



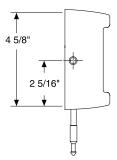
### **Product Information**

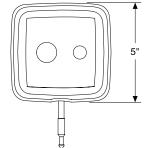
#### Description

This wall-mounted lock has a steel cable that loops through a cartmounted ring to prevent cart removal. Package includes a 20"-long steel cable, lock box, and ring. Finish is soft white.

### Dimensions



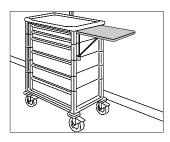




### Specification Information

Step	1.
CTT	~

CT708.



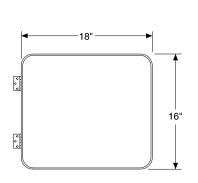
### Product Information

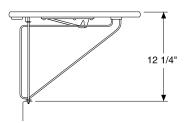
#### Description

This hinged shelf is factory installed on the top segment of a 36"- or 42"-high cart. It is supported by a pivoting arm. The shelf provides a flat writing or utility surface; when lowered, the shelf is flush with the cart side. Accessories cannot attach to the cart segment where the shelf is installed or to the 2 segments below it. The shelf cannot be field installed.

For a single-wide cart, the shelf is installed on the left or right side. For a double-wide cart, the shelf is installed on the right side.

### Dimensions





### Specification Information

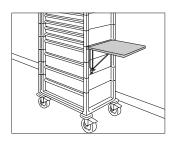
### Step 1. **CT750.**

- Step 2. Shelf Position
- L left-single wide only
- R right

Prices for Steps 1-2.	
CT750. L	\$177
R	\$177

Step 3	. Surface Finish	
HF	inner tone light	+\$o
LT	light tone	+\$o
LU	soft white	+\$o
WN	warm grey neutral	+\$o

### Beltline Flip-Up Shelf



### Product Information

### Description

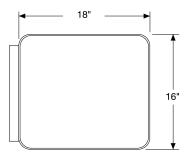
This hinged shelf is factory installed on a cart and is supported by a pivoting arm. It provides a flat writing or utility surface; when lowered, the shelf is flush with the cart side. Accessories cannot attach to the cart segment where the shelf is installed or to the 2 segments below it. For a single-wide cart the shelf is installed on the left or right side. For a double-wide cart the shelf is installed on the right side.

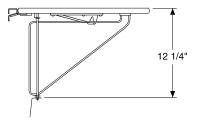
#### Notes

Cart segments are numbered from the bottom up starting at 1.

Cart segment 4 is available on the 42"- and 72"-high carts. Cart segment 5 is only available on the 72"-high cart.

### Dimensions





### Specification Information

### Step 1.

CT751.
--------

Step 2	. Shelf Position
L	left-single wide only

R right

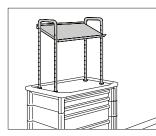
## Step 3. Cart Segment

- **3** cart segment 3
- 4 cart segment 4
- **5** cart segment 5

### Prices for Steps 1-3.

		3	4	5
CT751. L		\$185	185	185
	R	\$185	185	185
Step	4. Surface Finish			
HF	inner tone light			+\$o
LT	light tone			+\$o
LU	soft white			+\$o
WN	warm grey neutral			+\$o

Above-Cart Shelf, Single-Wide Cart CT788. CT794.

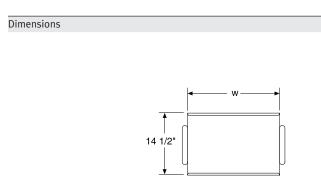


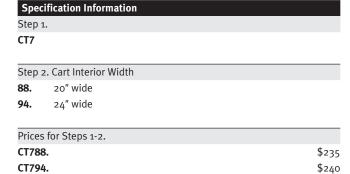
### Product Information

#### Description

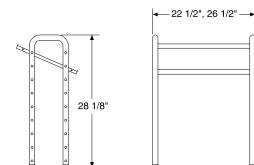
Procedure/Supply Carts—Exterior Accessories

This post and shelf assembly attaches to the top rear of a single-wide cart. It has a  $20^{1}/_{4}$ "- or  $24^{3}/_{4}$ "-wide shelf to support equipment above the cart. The shelf is height adjustable in 3" intervals and mounts horizontally or inclines at a  $22^{\circ}$  angle. It includes a  $1^{1}/_{2}$ "-high lip on the front and back edge.



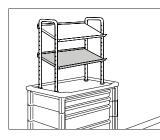


Step :	3. Surface Finish	
LU	soft white	+\$o
WN	warm grey neutral	+\$0



### Above-Cart Add-On Shelf, Single-CT Wide Cart

CT789. CT795.



### Product Information

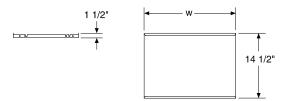
#### Description

This shelf attaches to the threaded inserts on the posts of a 20"- or 24"-wide above-cart shelf to provide an additional shelf. It is height adjustable in 3" intervals and mounts horizontally or inclines at a  $22^{\circ}$  angle. It includes a  $1^{1}/2$ "-high lip on the front and back edge.

### Notes

Order above-cart shelf (CT788. or CT794.) separately.

Dimensions



### Specification Information

Step 1. **CT7** 

### Step 2. Cart Interior Width

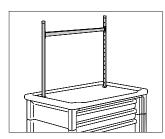
Step 2.	cart interior	wiutii
89.	20" wide	
95.	24" wide	

### Prices for Steps 1-2.

i nees i	IOI 510p3 1-2.	
CT789.		\$87
CT795.		\$91
Step 3.	Surface Finish	
LU	soft white	+\$o
WN	warm grey neutral	+\$o

### Above-Cart Rail, Single-Wide Cart

CT790. CT796.



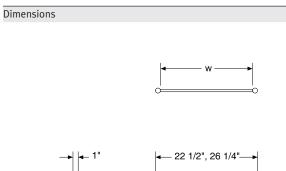
### Product Information

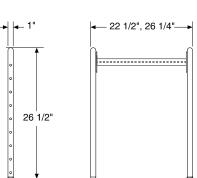
### Description

This post and rail assembly attaches to the top rear of a single-wide cart. It has a 20"- or 24"-wide rail to hold rail-mounted components above the cart. The rail is height adjustable in 3" intervals.

### Notes

Order rail-mounted components separately.





### Specification Information

Step 1. **CT79** 

#### Step 2. Cart Interior Width

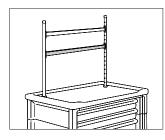
0. 20" wide

**6.** 24" wide

Prices	for Steps 1-2.	
CT790	).	\$170
CT796	i.	\$180
Step 3	3. Surface Finish	
LU	soft white	+\$0
LU		- + -

### Above-Cart Add-On Rail, Single-Wide Cart

CT791. CT797.



#### Product Information

#### Description

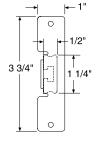
This rail attaches to the threaded inserts on the posts of an abovecart shelf or above-cart rail. The mounting position of the rail is height adjustable in 3'' intervals. It has a 20''- or 24''-wide rail to hold railmounted components above the cart.

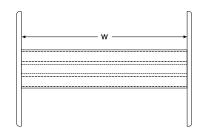
### Notes

Order above-cart rail (CT790. or CT796.) separately. Order rail-mounted components separately.

#### Dimensions







### Specification Information

Step 1. **CT79** 

### Step 2. Cart Interior Width

- 1. 20" wide
- **7.** 24" wide

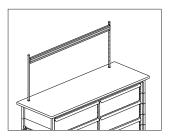
### Prices for Steps 1-2. CT791. CT797.

Step 3.	Surface Finish	
LU	soft white	+\$0
WN	warm grey neutral	+\$0

\$74

### Above-Cart Equipment Rail, Double-Wide Cart

CT792.



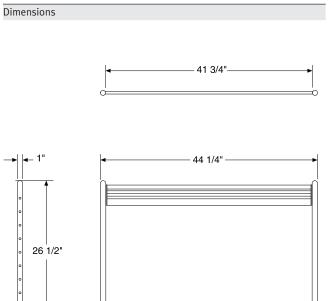
### Product Information

### Description

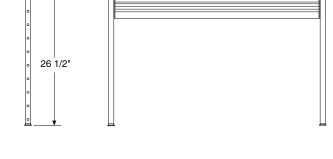
This rail attaches to the top rear of a double-wide cart. It holds railmounted components and paper management tools. The rail includes two  $26^{1}/_{2}$ "-high posts and a  $41^{3}/_{4}$ "-wide rail that adjusts in 3" increments.

### Notes

Order rail-mounted and paper management tools separately.

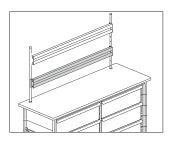


Speci	fication Information	
Step 1.		
CT792.		\$216
Step 2.	Surface Finish	
Step 2. LU	Surface Finish soft white	+\$0 +\$0



### Above-Cart Add-On Equipment Rail, Double-Wide Cart

CT787.



### **Product Information**

Description

This rail attaches to the threaded inserts on the posts of an abovecart equipment rail. The mounting position is height adjustable in 3" increments. It holds rail-mounted components and paper management tools.

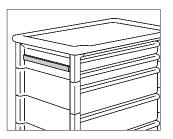
### Notes

Order rail-mounted and paper management tools separately. Order above-cart equipment rail (CT792.) separately.

Dimensions

Step	1.	
<b>CT78</b>	<b>7.</b> A	\$98
	_	
Step	2. Surface Finish	
LU	soft white 🔺	+\$0 +\$0

### Accessory Rail, Side



### Product Information

#### Description

This aluminum rail is permanently installed on the side of a cart or locker. It has a  $15^{3}/4^{"}$ -wide track to hold rail-mounted components; the track allows positive placement, lateral movement, and quick removal of components.

For a single-wide cart, the rail is pre-installed on the left or right side. For a double-wide cart, the rail is pre-installed in any segment on the right side or in segment 5, 6, or 7 on the left side.

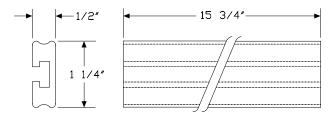
For lockers, the rail can be field installed and includes mounting

hardware. Specify any combination of rail position and cart segment when ordering rail for a locker.

### Notes

Cart segments are numbered from the bottom up starting at 1. Order rail-mounted components separately.

### Dimensions



### Specification Information

Step 1. CT782.15

Step 2. Rail Position

L left

R right

Step 3.	. Cart Segn	nent

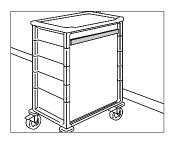
1	cart segment 1
2	cart segment 2
3	cart segment 3
4	cart segment 4
5	cart segment 5
6	cart segment 6

7 cart segment 7

Prices for S	Steps 1-3.						
		1	2	3	4	5	6
CT782.15	L	\$40	40	40	40	40	40
	R	\$40	40	40	40	40	40
							7
CT782.15	L						\$40
	R						\$40

### Accessory Rail, Back

CT782.



### **Product Information**

Description

This aluminum rail is permanently installed on the back of a single-wide cart. It has a  $21^{5}/_{8}$  wide track to hold rail-mounted components; the track allows positive placement, lateral movement, and quick removal of components.

### Notes

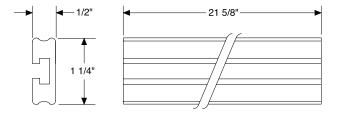
Order rail-mounted components separately.

Dimensions

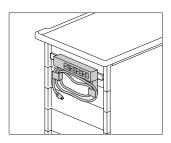


Step 1.

CT782.20



### Electrical Strip, 4 Outlet



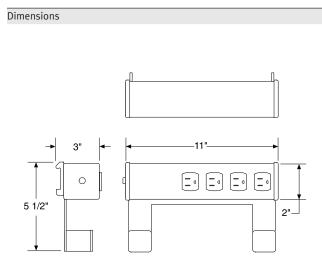
### Product Information

### Description

This box hangs from an accessory rail. It has 4 hospital-grade 110-volt receptacles, a circuit breaker, and a 6' cord with cord wrap. Electrical strip finish is white; cord wrap finish is soft white.

### Notes

Order accessory rail (CT782.15 or CT782.20) separately.

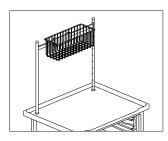


### Specification Information

Step 1. **CT778.01** 

### Supply Basket

CT720. CT722.



### Product Information

### Description

This powder-coated wire basket is available in 2 sizes: the  $11^3/_4$ "-wide basket hangs from an accessory rail or above-cart rail; the  $18^1/_4$ "-wide basket mounts on an above-cart rail only and includes 2 adjustable dividers. Finish is soft white.

### Notes

Order accessory rail (CT782.) or above-cart rail (CT790. or CT796.) separately.

Dimensions

### Specification Information

Step 1. **CT72** 

### ...

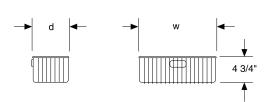
#### Step 2. Size **0.01** $4^{3}/_{4}$ " high x $4^{3}/_{4}$ " deep x $11^{3}/_{4}$ " wide **2.01** $4^{3}/_{4}$ " high x $4^{3}/_{4}$ " deep x $10^{3}/_{4}$ " wide

**2.01**  $4^{3}/4^{"}$  high x  $9^{1}/2^{"}$  deep x  $18^{1}/4^{"}$  wide

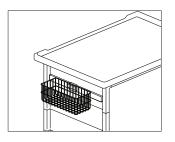
### Prices for Steps 1-2.

CT720.01 CT722.01 Procedure/Supply Carts – Exterior Accessories

\$79 \$168



### Suture Basket



### Product Information


### Description

This powder-coated basket attaches to an accessory rail. It holds 8 1-dozen count boxes or 4 3-dozen count boxes of sutures. Sutures can be accessed without removing the box from the basket. Finish is soft white.

### Notes

Order accessory rail (CT782.15) or above-cart rail (CT790. or CT796.) separately.

Dimensions

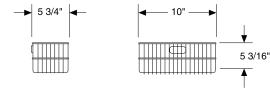


Step 1. CT723.

\$100

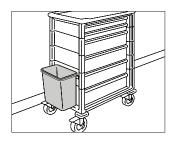


4



### Wastebasket and Holder

CT728.



### **Product Information**

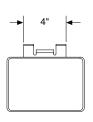
Description

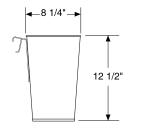
This container hangs from an accessory rail. Finish is white.

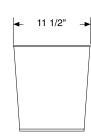
### Notes

Order accessory rail (CT782.) separately.

#### Dimensions







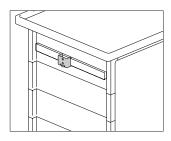
### Specification Information

Step 1.

CT728.

### Rail Clamp

### CT729.



### Product Information

### Description

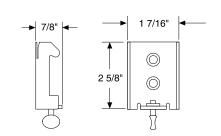
This powder-coated clamp attaches to an equipment rail or cartmounted accessory rail to hold customer-supplied accessories.

### Notes

Order rail separately:

- Above-cart equipment rail (CT792.)
- Above-cart rail, single-wide cart (CT790. or CT796.)
- Accessory rail, back (CT782.20)
- Accessory rail, side (CT782.15)
- Equipment rail, systems mounted (C1172.)
- Equipment rail, wall mounted (C1170.)

### Dimensions

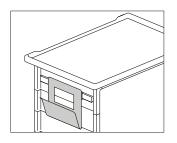


### Specification Information

Step 1. **CT729.01** 

### Chart Holder

CT730.



### Product Information

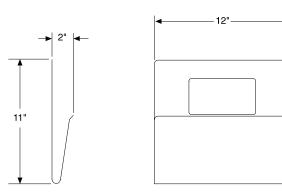
#### Description

This metal holder hangs from an accessory rail and organizes clipboards and charts. Finish is soft white.

### Notes

Order accessory rail (CT782.) separately.

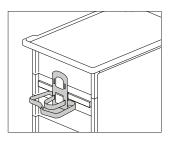
### Dimensions



### Specification Information

- Step 1.
- CT730.01

### Sharps Container Holder



### Product Information

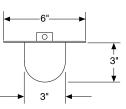
### Description

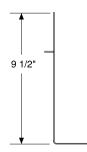
This holder hangs from an accessory rail and has adjustable black Velcro straps to hold a variety of containers. A plastic locking sharps cabinet can also be mounted with screws to prevent theft. Finish is soft white.

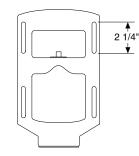
### Notes

Order accessory rail (CT782.) separately.

#### Dimensions





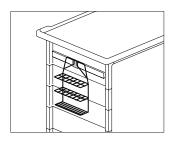


### Specification Information

Step 1. **CT734.01** 

### Chest Tube Rack

CT737.



### Product Information

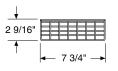
#### Description

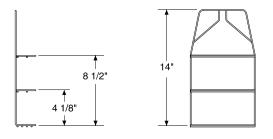
This powder-coated wire rack hangs from an accessory rail and holds up to 14 chest tubes. Finish is soft white.

### Notes

Order accessory rail (CT782.) separately.

### Dimensions





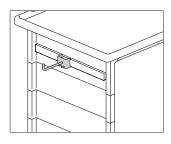
### Specification Information

Step 1.

CT737.

### Utility Hook

CT776.



### Product Information

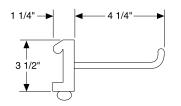
#### Description

This powder-coated hook hangs from an accessory rail to hold clipboards or other hanging items. Finish is soft white.

### Notes

Order accessory rail (CT782.) separately.

### Dimensions

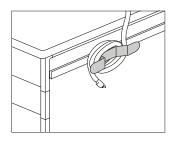


### Specification Information

Step 1. **CT776.01** 

### Cord Wrap

CT779.



### **Product Information**

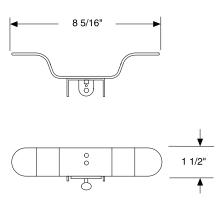
### Description

This powder-coated steel rack hangs from an accessory rail and holds excess electrical cord. Finish is soft white.

### Notes

Order side accessory rail (CT782.15) or back accessory rail (CT782.20) separately.

### Dimensions



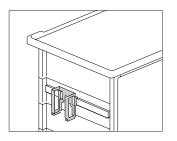
### Specification Information

Step 1.

CT779.01

### Glove Box Holder

CT726.



### Product Information

### Description

This powder-coated steel holder hangs from an above-cart rail or side accessory rail. It holds glove boxes sized 10" x 5" x 3". Finish is soft white.

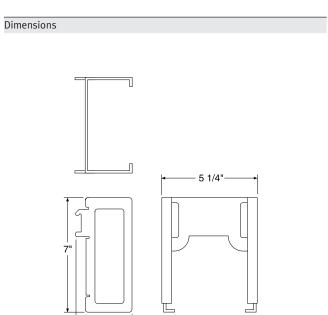
### Notes

Order rail separately:

- Above-cart rail, single-wide cart (CT790. or CT796.)
- Above-cart rail, double-wide cart (CT792.)

— 3 5/16"→

• Side accessory rail (CT<sub>7</sub>82.); cannot be located in top segment

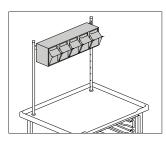


### Specification Information

Step 1. **CT726.** 

### Tilt-Out Storage Bin

CT9303 CT9304 CT9305 CT9306



### Product Information

### Description

This holder is white plastic and holds clear plastic bins. The bins tilt forward to provide access to contents and can be removed for easy refilling. Each bin has a label holder. It attaches to the above-cart rail only.

### Notes

Order above-cart rail, single-wide cart (CT790. or CT796.) or above-cart equipment rail, double-wide cart (CT792.) separately.

#### Dimensions

### Specification Information

Step 1. **CT930** 

Step 2. Number of Bins

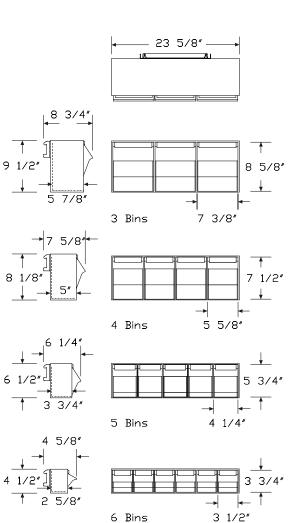
- **3.** 3 bins
- **4.** 4 bins

5.

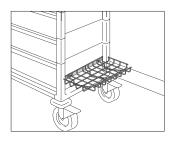
- 5 bins
- **6.** 6 bins

### Prices for Steps 1-2.

the second se	
СТ9303.	\$109
СТ9304.	\$103
СТ9305.	\$88
СТ9306.	\$72



**Procedure/Supply Carts — Exterior Accessories** 



### **Product Information**

Description

This nylon-coated wire shelf attaches to the bottom right outside of a cart. Finish is soft white.

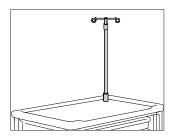
Dimensions	
	<b>∢</b> 15"►

### Specification Information

Step 1. CT756.



CT770. CT793.

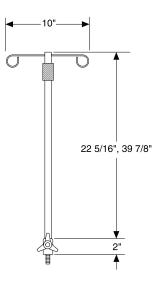


#### Product Information

#### Description

This pole holds IV bags and has a top-mount pole or post-mount pole. The top-mount pole attaches to the right rear corner of a cart top; it is height adjustable. The post-mount pole has a mounting bracket that attaches to the threaded inserts in the posts of an above-cart shelf or above-cart rail; the position of the bracket is height adjustable in 3" intervals. Finish is soft white.

Dimensions



### Specification Information

Step 1. **CT7** 

\_\_\_\_\_

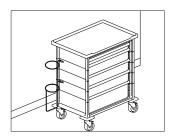
Step 2. Mount Position

- **70.** top-mount position
- **93.** post-mount position

Prices for Steps 1-2.

CT770. CT793. Procedure/Supply Carts – Exterior Accessories \$109 \$141

### Oxygen Tank Holder



### Product Information

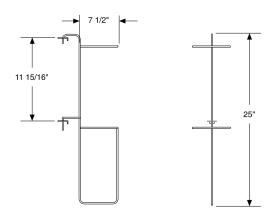
### Description

This powder-coated wire assembly attaches to the left side of a cart and holds an E-size oxygen tank cylinder. Finish is soft white.

### Notes

When holder is specified for 36"-high cart, accessory rail cannot be used on segments 1 or 3; for 42"-high cart, accessory rail cannot be used on segments 2 or 4.

Dimensions

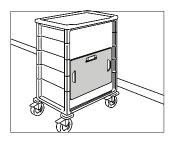


### Specification Information

Step 1. **CT772.** 

### Cardiac Board and Hangers

CT773.



### Product Information

#### Description

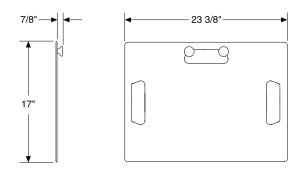
This product attaches to the back of a cart. It has a plastic surface and 3 hand-hold slots. Finish is soft white.

### Notes

When cardiac board is installed on 36"-high cart, back accessory rail cannot be installed.

#### Dimensions



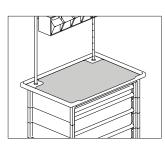


### Specification Information

### Step 1.

CT773.

### Clear Overlay, Single-Wide Cart CT507.



### **Product Information**

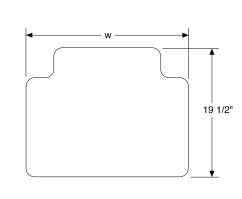
#### Description

This clear, acrylic overlay sits on top of a single-wide cart with a molded, raised edge or a flat top. The overlay protects documents from spills and damage, and protects the cart top from scratches and wear.

### Notes

Overlay cannot be used on cart with above-cart shelf (CT788., CT794.).

#### Dimensions



### Specification Information

Step 1. **CT507.** 

Step 2. Cart Interior Width

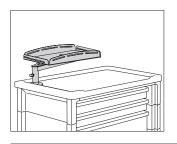
- **20** 20" wide
- **24** 24" wide

#### Prices for Steps 1-2.

СТ507. 20	\$65
24	\$75



### Corner Shelf



### Product Information

#### Description

This shelf attaches to the left rear corner of a cart top. The top pivots 360° on the mounting arm. The mounting arm can be released to swivel 90°. Straps can hold contents stored on the shelf. Finish is soft white.

### Notes

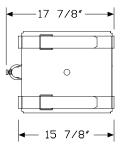
Cannot be field installed on a cart with slide-out shelf.

Above-cart rail and above-cart shelf cannot be installed on same cart with this shelf.

### Dimensions



- Step 1.
- CT761.







#### Procedure/Supply Carts 3"-High Drawer Organizer Kit, 20"-Wide Cart Interior page(s) 41 3"-High Drawer Organizer Kit, 24"-Wide Cart Interior 44 6"-High Drawer Organizer Kit, 20"-Wide Cart Interior 43 6"-High Drawer Organizer Kit, 24"-Wide Cart Interior 45 36" H Procedure Cart for Basic Supply Storage 7 36"H Procedure Cart with Security 8 42"H Procedure Cart with Above-Cart Storage 11 42"H Procedure Cart with Limited Security 10 72"H Clinical Supply Storage Cart 13 Above-Cart Add-On Equipment Rail, Double-Wide Cart 81 Above-Cart Add-On Rail, Single-Wide Cart 79 Above-Cart Add-On Shelf, Single-Wide Cart 77 Above-Cart Equipment Rail, Double-Wide Cart 80 Above-Cart Rail, Single-Wide Cart 78 Above-Cart Shelf, Single-Wide Cart 76 Accessory Rail, Back 83 Accessory Rail, Side 82 Beltline Flip-Up Shelf 75 Breakaway Bar 70 Breakaway Tab 72 Breakaway Tab Holder 71 Cardiac Board and Hangers 99 Cassette 57 Cassette Bin 56 **Cassette** Cover 58 Chart Holder 89 Chest Tube Rack 91 Clear Lid 47 Clear Overlay, Single-Wide Cart 100 Cord Wrap 93 Corner Shelf 101 Curtain 62 Door 59 Double-Wide Cart 23 Drawer 26 Drawer Color Strips 49,48 Drawer/Shelf Divider 46 Drawer with Lockable Lid 29 Electrical Strip, 4 Outlet 84 Flip-Up Shelf 74 Full-Extension Drawer Slides, Single-Wide Cart 50 Glove Box Holder 94 IV Pole 97 Keyboard Shelf 55 Laptop Lock Loop 25 Lock Bar 65,63

Lock Bar Software Kit	69
Locked Drawer with Lid	36
Locked Drawer with Lockable Lid	32
Locking Storage and Technology Cart	18
Oxygen Tank Holder	98
Proximity Access	68,67
Pullout Catheter Rack	54
Rail Clamp	88
Sharps Container Holder	90
Single-Wide Cart	21
Single-Wide Cart, Dual Access	22
Solid Shelf	53
Storage and Technology Cart	16
Subcontainer	39
Subcontainer Divider	42
Supply Basket	85
Suture Basket	86
Tilt-Out Storage Bin	95
Try-A-Cart 20 Series, 36" H Cart Kit	5
Try-A-Cart L-Cart	6
Utility Hook	92
Vacuum Pump Shelf	96
Wall Lock	73
Wastebasket and Holder	87
Wire Shelf	51
Wire Shelf Divider	52

CO231 CO232 CO233 CO234 CO235 CO236 CO238 CO240 CO240 CO369	Subcontainer	page(s) 39
CO378 CO379 CO380	Subcontainer Divider	42
CT136. CT142.	Single-Wide Cart	21
CT142.	Single-Wide Cart, Dual Access	22
CT172.	Single-Wide Cart	21
CT236.	Double-Wide Cart	23
CT242.		
CT272.		
CT336.	Single-Wide Cart	21
CT342.		
CT372.		
CT436.	Double-Wide Cart	23
CT442.		
CT472.		
CT501.	Drawer	26
CT502.	Locked Drawer with Lid	36
CT503.	Drawer with Lockable Lid	29
CT504.	Full-Extension Drawer Slides, Single-Wide Cart	50
CT505.	Locked Drawer with Lockable Lid	32
CT507.	Clear Overlay, Single-Wide Cart	100
CT508.	Clear Lid	47
CT511.	Drawer	26
CT512.	Locked Drawer with Lid	36
CT513.	Drawer with Lockable Lid	29
CT515.	Locked Drawer with Lockable Lid	32
CT521.	Wire Shelf	51
CT522.		
CT523.	Solid Shelf	53
CT525.	Wire Shelf	51
CT526.		
CT527.	Wire Shelf Divider	52
CT542.	Cassette	57
CT542.	Cassette Cover	58
CT543.	Cassette	57
CT543.	Cassette Cover	58
CT548.	Cassette Bin	56

CT550.	Drawer/Shelf Divider	46
CT560.	3"-High Drawer Organizer Kit, 24"-Wide Cart Interior	
CT561.	,	
CT562.		
CT563.		
CT564.		
CT570.	6"-High Drawer Organizer Kit, 24"-Wide Cart Interior	
CT570.	6 -High Drawer Organizer Rit, 24 - Wide Cart Interior	45
CT575.	(" High Drawer Organizer Kit as " Wide Cart Interior	
	6"-High Drawer Organizer Kit, 20"-Wide Cart Interior	43
CT576.	a" Llich Drower Organizar Kit as " Wide Cart Istoriar	
CT580.	3"-High Drawer Organizer Kit, 20"-Wide Cart Interior	41
CT581.		
CT582.		
CT583.		
CT584.		
CT585.		
CT621.	Lock Bar	63
CT623.	Proximity Access	67
CT624.	Proximity Access	68
CT630.	Lock Bar	65
CT631.	Lock Bar Software Kit	69
CT699.	Breakaway Tab Holder	71
CT701.	Breakaway Bar	70
CT703.	Curtain	62
CT705.		
CT707.	Door	59
CT708.	Wall Lock	73
CT709.	Breakaway Tab	72
CT710.	Lock Bar	63
CT713.	Curtain	62
CT714.	Laptop Lock Loop	25
CT715.	Curtain	62
CT717.	Door	59
CT720.	Supply Basket	85
CT722.		-
CT723.	Suture Basket	86
CT726.	Glove Box Holder	94
CT728.	Wastebasket and Holder	87
CT729.	Rail Clamp	88
CT730.	Chart Holder	89
CT734.	Sharps Container Holder	90
CT737.	Chest Tube Rack	90 91
CT738.	Pullout Catheter Rack	•••••
CT750.	Flip-Up Shelf	54
	·······	
CT751.	Beltline Flip-Up Shelf	75
CT756.	Vacuum Pump Shelf	96
CT761.	Corner Shelf	101

CT770.	IV Pole	97
CT772.	Oxygen Tank Holder	98
CT773.	Cardiac Board and Hangers	99
CT776.	Utility Hook	92
CT778.	Electrical Strip, 4 Outlet	84
CT779.	Cord Wrap	93
CT782.	Accessory Rail, Back	83
CT782.	Accessory Rail, Side	82
CT787.	Above-Cart Add-On Equipment Rail, Double-Wide Cart	81
CT788.	Above-Cart Shelf, Single-Wide Cart	76
CT789.	Above-Cart Add-On Shelf, Single-Wide Cart	77
CT790.	Above-Cart Rail, Single-Wide Cart	78
CT791.	Above-Cart Add-On Rail, Single-Wide Cart	79
CT792.	Above-Cart Equipment Rail, Double-Wide Cart	80
CT793.	IV Pole	97
CT794.	Above-Cart Shelf, Single-Wide Cart	76
CT795.	Above-Cart Add-On Shelf, Single-Wide Cart	77
CT796.	Above-Cart Rail, Single-Wide Cart	78
CT797.	Above-Cart Add-On Rail, Single-Wide Cart	79
CT801.	Keyboard Shelf	55
CT990.	Drawer Color Strips	48
CT991.	Drawer Color Strips	49
CT9303	Tilt-Out Storage Bin	95
CT9304		
CT9305		
CT9306		
CTC.	36" H Procedure Cart for Basic Supply Storage	7
CTC.	36"H Procedure Cart with Security	8
CTC.	42"H Procedure Cart with Above-Cart Storage	11
CTC.	42"H Procedure Cart with Limited Security	10
CTC.	72"H Clinical Supply Storage Cart	13
CTC.	Try-A-Cart 20 Series, 36" H Cart Kit	5
CTC.	Try-A-Cart L-Cart	6
CTTL.	Locking Storage and Technology Cart	18
CTT.	Storage and Technology Cart	16

### 20-Day or Less/Assigned Lead-Time Order Information — Healthcare

### 20-Day or Less/Assigned Lead-Time Programs

20-day or less and assigned lead-time products are designed for established Herman Miller dealers with pre-approved credit.

Products are distributed from multiple manufacturing facilities across the United States. All products and options not designated by an Assigned Lead-Time icon  $\boxed{\mathbb{A}}$  will ship in 20 business days or less after being acknowledged by Herman Miller. Products and options designated by an  $\boxed{\mathbb{A}}$  are on the assigned lead-time program and will ship in 20 days, less than 20 days, or more than 20 days from order acknowledgement.

#### **Ordering Procedure**

Please place orders through Order Manager. If this is not available to you, place orders through mail or fax. Verbal purchase orders will not be accepted.

Order Entry fax number: (616) 654 3085.

For more information, contact your Customer Care representative at: (866) 854 3048 EXT 3400

#### **Shipments and Delivery**

Per Herman Miller Terms and Conditions.

#### **Changes and Cancellation**

Per Herman Miller Terms and Conditions.

HermanMiller Healthcare

### Packaging/Keyed-Alike Information – Procedure/Supply Carts

#### Packaging

Packaging varies according to individual product. A surcharge may be added for special packaging requests. Contact Customer Care for specific information.

#### Keyed-Alike Locks

All components with locks may be specified keyed alike. Products with keyed-alike locks will be shipped with lock plugs installed. Procedure/supply carts have Medeco locks.

To order keyed-alike locks:

- 1. Choose keyed-alike product number.
- 2. Specify a key number if desired (01 through 99). If no key number is specified, one will be selected for you.
- 3. Specify the quantity of each kind of component to be keyed-alike.

To remove lock plugs from existing components, loosen the hex nut inside the product and remove the plug.

Customers interested in ordering master keys for procedure/supply carts products should contact their local authorized dealer with a written request.

For more information about our products and services or to see a list of dealers, please visit us at HermanMiller.com or call (800) 851 1196.

© 2018 Herman Miller, Inc., Zeeland, Michigan

<sup>®</sup> HermanMiller, **•**, Action Office, Aeron, Aside, Avive, Canvas Office Landscape, Caper, Celle, Co/Struc, Eames, Embody, Equa 2, Ergon 3, Ethospace, Exclave, Fine-Tune, FlexFront, Formcoat, Ground Cloth, Herman Miller Healthcare, Layout Studio, Maharam, Meridian, Mirra, Passage, Pellicle, Perspectives, PostureFit, Resolve, Sayl, Setu, Thrive, Tu, Y-Tower, and Z-Axis are among the registered trademarks of Herman Miller, Inc., and its owned subsidiaries.

<sup>TM</sup> AireWeave, Bubbletack, Cellular Suspension, Compass, Connect, DOT, Durawrap, Everywhere, Flex-Edge, Hopsak 2, Intent, Iota, Keyless Entry, Latitude, Lyris 2, Motia, Multiscrim, Nelson, Renew, Stackable, Swoop, TriFlex, Twist, and Verus are among the trademarks of Herman Miller, Inc., and its owned subsidiaries.

<sup>S</sup>Chemsurf<sup>®</sup> is a registered trademark of Wilsonart International.

 ${\sf Corian}^{\circledast}$  is a registered trademark of E.I. du Pont de Nemours and Company Corporation.

FLEXNET<sup>™</sup> is a trademark of Milliken & Company.

Floor Saver  $\mathsf{Glide}^{\circledast}$  is a registered trademark of Carpin Manufacturing, Inc.

Geiger® is a registered trademark of Geiger International.

 $\mathsf{Microsoft}^{\texttt{0}}$  and  $\mathsf{Natural}^{\texttt{0}}$  Keyboard are registered trademarks of Microsoft Corporation.

Place Textiles® is a registered trademark of Place Textiles.