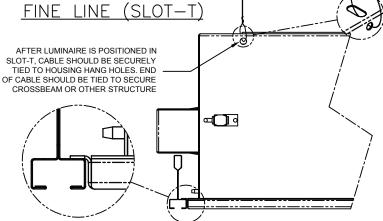
FBX INSTALLATION AND ROW MOUNTING INSTRUCTIONS

SAFETY AND INSTALLATION INSTRUCTIONS

FIXTURES MUST BE INSTALLED BY A QUALIFIED ELECTRICIAN (CHECK WITH LOCAL AND NATIONAL CODES FOR PROPER INSTALLATION). TO PREVENT ELECTRICAL SHOCK, DISCONNECT ELECTRICAL SUPPLY BEFORE INSTALLATION OR SERVICING.

EXPOSED-T BAR (GRID)

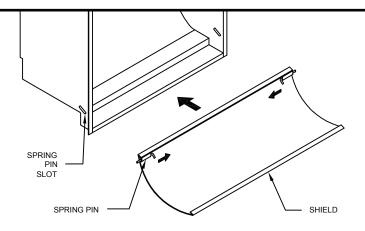
AFTER LUMINAIRE IS POSITIONED IN GRID, CABLE SHOULD BE SECURELY TIED TO HOUSING HANG HOLES. ENDS OF CABLE SHOULD BE TIED TO SECURE CROSSBEAM OR OTHER STRUCTURE.



NOTE:

SEE PAGE 2 FOR ROW MOUNTING DETAIL OF T8 LUMINAIRES.

SHIFLD INSTALLATION AND REMOVAL



TO INSTALL SHIELD:

DEPRESS SPRING PINS AND INSERT SHIELD INTO LUMINAIRE HOUSING. RELEASE SPRING PIN INTO SLOT.

TO REMOVE SHIELD:

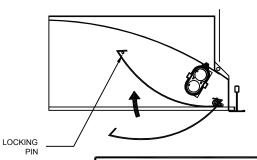
DEPRESS SPRING PINS AND REMOVE SHIELD FROM LUMINAIRE HOUSING.

TO CLOSE SHIELD:

PUSH UP ON SHIELD OVER LOCKING PINS. ALLOW SHIELD TO DROP INTO PLACE.

TO OPEN SHIELD:

PUSH UP ON SHIELD AND RELEASE FROM LOCKING PINS, ALLOW SHIELD TO DROP.



EMERGENCY:

SEE BATTERY MANUFACTURER **INSTRUCTIONS**

EMERGENCY MAXIMUM MOUNTING HEIGHT: 8.00 CONTRACTOR IS RESPONSIBLE FOR ADEQUATELY REINFORCING WALLS AND/OR CEILINGS TO SUPPORT FIXTURE WEIGHT. FOCAL POINT, L.L.C. ACCEPTS NO RESPONSIBILITY FOR INADEQUATELY REINFORCED WALLS AND/OR CEILINGS.

THE INFORMATION CONTAINED IN THIS DRAWING IS THE SOLE PROPERTY OF FOCAL POINT LLC. ANY REPRODUCTION IN PART OR WHOLE WITHOUT THE WRITTEN PERMISSION OF FOCAL POINT LLC IS PROHIBITED.

2016 @ FOCAL POINT LLC



INSTALLATION GUIDE NO.

DWG.

REV. B NO.

FOCAL POINT, L.L.C. 4201 S. PULASKI RD., CHICAGO. IL 60632 PHONE: (773) 247-9494 FAX: (773) 247-8484

