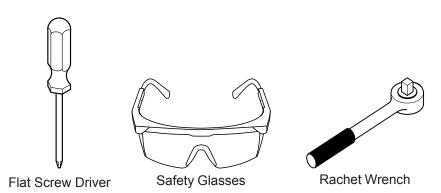


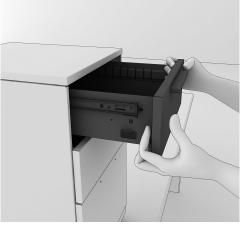
## Tools Required:



## Materials Identification and Segregation:

Where possible, plastic components are marked with ASTM recycling codes. Use these codes to identify material type for recycling. Non marked components should be treated as mixed plastic. Ferrous metals can be identified using a small magnet for recycling. Non-ferrous metals should be separated and recycled separately.

## Steps:



1. Pull the drawer and remove from the slider.

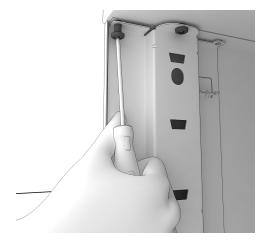
2. Repeat step 1 to remove rest of the drawers.



3. Disengage the slider and remove.

4. Repeat step 3 to remove rest of the sliders.

© 2011 Herman Miller, Inc. Zeeland, Michigan. Printed in the U.S.A. ● **0**, Herman Miller, Meridian are among the registered trademarks of Herman Miller, Inc. Sense, Setu, and Tu are among the trademarks of Herman Miller, Inc.




5. Using a phillip head screw driver remove all screws from body frame.



6. Remove top surface from body frame.



7. Using a phillip head screw driver remove screws from bottom frame.



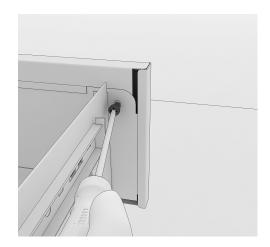
8. Remove the body frame.

© 2011 Herman Miller, Inc. Zeeland, Michigan. Printed in the U.S.A. ⑧ **①**, Herman Miller, Meridian are among the registered trademarks of Herman Miller, Inc. ™ Sense, Setu, and Tu are among the trademarks of Herman Miller, Inc.


Illustrations and specifications are based on the latest product information available at the time of publication. The right is reserved to make changes in design and specifications at any time, without notice, and also to discontinue products.



9. Using a socket wrench remove the glides from base frame.



10. Using phillips head screw driver remove screws from drawer front.



11. Remove the front drawer.



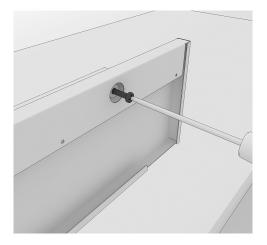
12. Remove the slide frame from drawer.

## HermanMiller


© 2011 Herman Miller, Inc. Zeeland, Michigan. Printed in the U.S.A. ⑧ ●, Herman Miller, Meridian are among the registered trademarks of Herman Miller, Inc. ™ Sense, Setu, and Tu are among the trademarks of Herman Miller, Inc.

Illustrations and specifications are based on the latest product information available at the time of publication. The right is reserved to make changes in design and specifications at any time, without notice, and also to discontinue products.

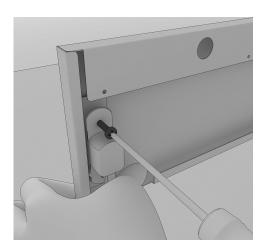
3



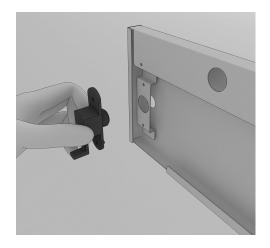
13. Using phillip head screw driver remove 2 screws from back side of front drawer.



14. Remove the handle from front drawer.




15. Using Phillip head screw driver remove 2 screws from lock.



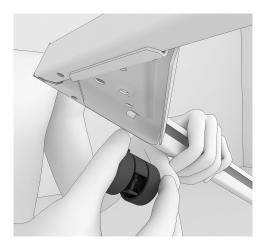
16. Remove the lock from front drawer.

© 2011 Herman Miller, Inc. Zeeland, Michigan. Printed in the U.S.A. ⑧ **①**, Herman Miller, Meridian are among the registered trademarks of Herman Miller, Inc. ™ Sense, Setu, and Tu are among the trademarks of Herman Miller, Inc.

Illustrations and specifications are based on the latest product information available at the time of publication. The right is reserved to make changes in design and specifications at any time, without notice, and also to discontinue products.



17. Using Sledge Hammer hit on the counterweights and break into pieces.



18. Hand pull the caster from base and remove.