Haworth prices in this book will increase on March 1, 2017 by 4%

# Compose® Storage

North America Specification Guide / Price List – June 2015



### **Electronic Update Page – Blank Price List**

- The table below lists all of the updates and addendums added to this price list since the original version was created.
- All **Update** pages will replace the existing pages within the document.
- All New pages will be placed at the back of the document.

Link	Date	Page	Description
Click Here	February 2016	82	<b>Update</b> – Counterweight Option changed to N for no counterweight needed.
Click Here	July 2016	40	Update – Correction to actual widths of storage top.

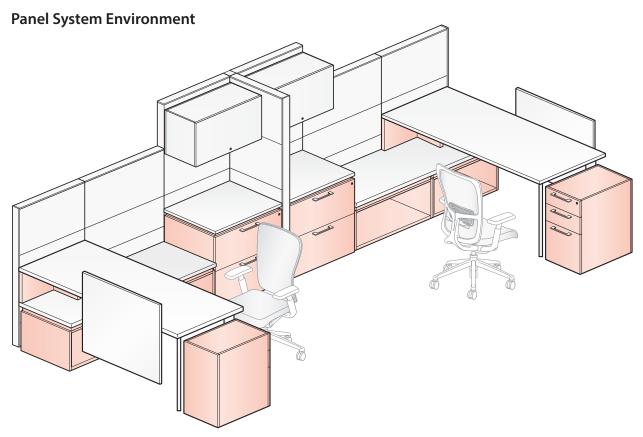


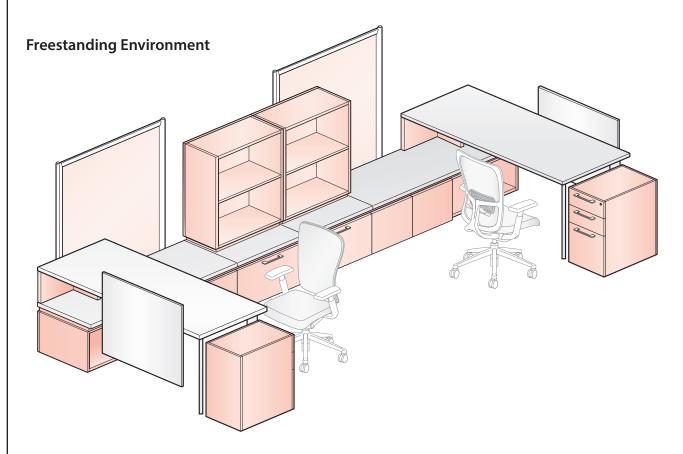
### **Table of Contents**

Introduction	
Introduction to Compose Storage	4
Statement of Line	
Statement of Line: Storage Solutions – Overview	5
Statement of Line: Storage Top – Overview	
Statement of Line: Storage Cushion and Finished Back – Overview	8
Statement of Line: Worksurface Support – Overview	9
Statement of Line: Bracket – Overview	10
Product Details	
Spacer / Storage Top Options	11
Base and Leg Options	12
Unfinished Inset Back / Finished Back	. 13
Drawer Construction Options	. 15
Drawer Pull Options	. 16
Touch Latch Doors	. 17
Lower Storage Unit - Counterweight	. 18
Lock / Quantity and Location	. 19
Wood Grain Direction	. 20
Storage Tops	. 23
Lower Storage – Dimensions.	. 24
Upper Storage – Dimensions	. 26
Full Height Storage – Dimensions	. 27
Spacer – Dimensions	
Storage Capacities / Interior Dimensions – Pedestal and File Drawer Load Capacity	. 29
Storage Capacities / Interior Dimensions – Planning with Shelves / Interior Dimensions	
Storage Height – Application Planning – Planning with / without Spacers	
Storage Depth – Application Planning – Planning with / without Finished Back	
Base / Leg – Application Planning – Dimensions	
Storage Tops – Dimensions	
Worksurface Supports and Bracket – Dimensions	. 41
Product Applications	
Planning With Spacers – Aesthetics	
Planning With Spacers and Adaptable Worksurface Edge Options	
Planning With Individual and Common Storage Tops	
Planning With Continuous Storage Tops	
Planning With Off-Modular Storage Tops / Nested Storage Application	
Planning With A Convergent Worksurface / Slip-Fit Application	
Planning With One-High Worksurface Support End	
Planning With One-High Worksurface Support End / Panel Application	
Planning With One-High Worksurface Support End / Freestanding Application	
Planning With One-High Worksurface Support End	
Planning With Stack-On Storage Units	
Planning With Worksurface Support Brackets In A Panel Application	
Planning With Storage-To-Panel Bracket.	
Planning With Worksurface Support Brackets In A Panel Application	. 69
Technical Specifications	70

### **Introduction to Compose Storage**

Compose Storage is designed to work in a panel application or in a freestanding environment. Compose Storage solutions provide scalability of application and price.





### **Statement of Line: Storage Solutions – Overview**

Compose Storage includes lower storage, upper storage and full height storage solutions for comprehensive planning. Planning heights for lower storage options include one, one and one-half, two and three high elements for standing height applications. Stack-on units provide upper storage and are for use on top of a one, one and one-half high or two high lower storage element. Full height storage elements are freestanding and compliment Compose panel heights.

### **Lower Storage**



One and One-Half High Box/File



Two-High Box/Box/File





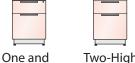




**Pedestals** 



Box/File





Two-High Two-High Box/Box/File File/File

Note

Available with exposed caster base or side panel caster base.

#### **Lateral Files**



One-High



One and One-Half High



Two-High



Three-High

#### **Open Shelf Lateral Files**

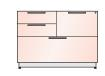


One and One-Half High



Two-High

#### **Combination Units**



Two-High Left Hand



Two-High Right Hand


#### **Storage Units With Doors**



One-High

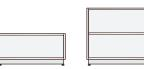


Two-High



Three-High

#### **Storage Units Without Doors**



One-High



Two-High



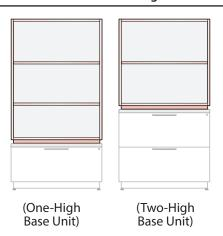
Three-High

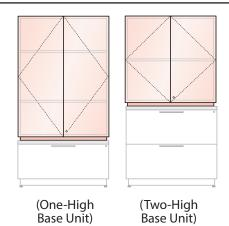
### Statement of Line: Storage Solutions - Overview

### **Stack-on Storage Units**

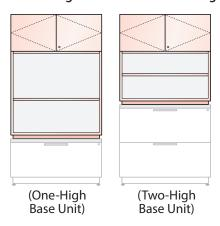
No Doors Stack-on Storage

#### **Full Height Doors Stack-on Storage**

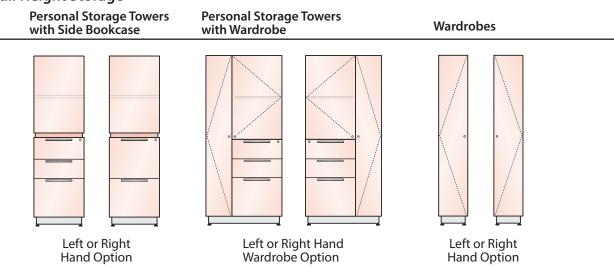




### **Partial Height Doors Stack-on Storage**



### **Full Height Storage**



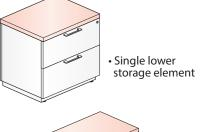
### **Statement of Line: Storage Top – Overview**

### **Storage Tops**

Individual, Common, Continuous and Off-Modular Storage Tops are for use with lower storage elements. Storage tops are available in wood or laminate.

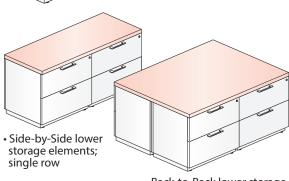
### **Individual Storage Top**

 Individual storage tops are for use with a single pedestal, a single lower storage or combination unit, a single lateral or open shelf lateral file.



### **Common Storage Top**

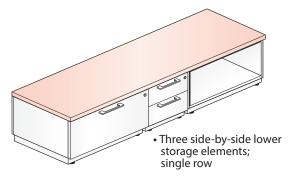
- Common Tops are for use with two side-by-side lower storage or combination units, lateral or open shelf lateral files in a single row or mirrored back-to-back for a double row application.
- Continuous Storage Tops may be used in One-High Worksurface Support End freestanding applications.



 Back-to-Back lower storage elements; double row

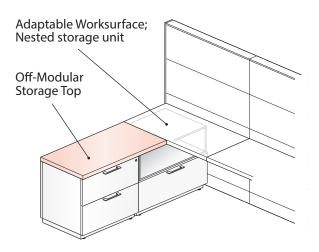
### **Continuous Storage Top**

- Continuous Storage Tops are for use with three side-by-side lower storage elements; inclusive of a pedestal, storage or combination unit, lateral or open shelf lateral file a single row application.
- Continuous Storage Tops may be used in One-High Worksurface Support End freestanding applications.

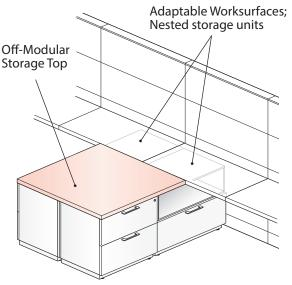


#### Off-Modular Storage Top

Off-Modular storage tops are for use with two side-by-side lower storage or combination units, lateral or open shelf files in a nested storage application or mirrored back-to-back for a double row application.



Side-by-Side nested storage application; Single row



Back-to-Back nested storage application; Double Row

### Statement of Line: Storage Cushion and Finished Back - Overview

### **Storage Cushion**

Storage Cushions are for use with lower storage elements; Pedestals, Storage Units or Combination Units, Lateral or Open Shelf Lateral Files.

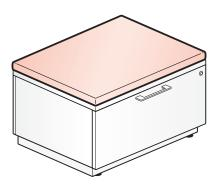
#### **Pedestal Cushion**

• A Storage Top is not required when specifying a File/Storage Unit Cushion.



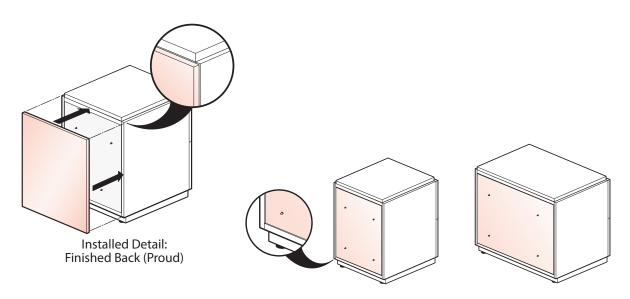
#### File/Storage Unit Cushion

• A Storage Top is required when specifying a File/Storage Unit Cushion.



### **Finished Backs**

Lower storage is standard with an unfinished inset back with the exception of the Mobile Pedestal which includes a finished back. A finished back must be separately specified for lower storage if the back of the case is exposed. Finished backs are dimensioned for single lower storage elements.

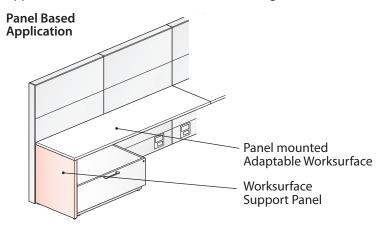


· Proud finished back is separately specified on all individual lower storage elements with the exception of the Mobile Pedestal which includes a finished back.

### **Statement of Line: Worksurface Support – Overview**

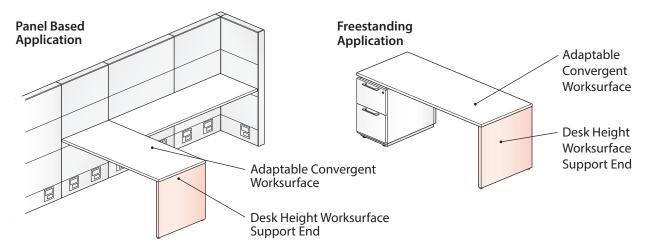
### **Worksurface Support Panel**

A Worksurface Support Panel provides support in a Compose panel mounted Adaptable Worksurface application. Available in wood or laminate. Designed to be used with matching depth worksurface.



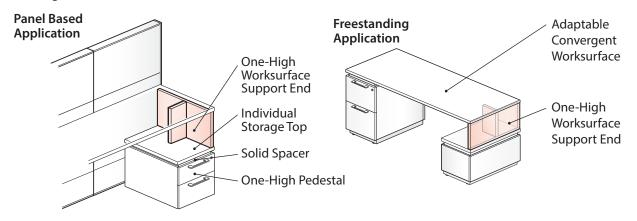
### Desk Height — Worksurface Support End

The desk height Worksurface Support End supports the freestanding end of a convergent worksurface in a panel mounted application or provides support in a freestanding based application. Available in wood or laminate. Designed to be used with matching depth worksurface.



### **One-High Worksurface Support End**

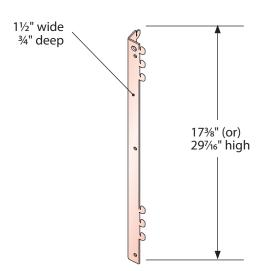
The one-high Worksurface Support End is for use with a one-high Pedestal, Lateral File, Storage Unit With Doors or Storage Unit Without Doors. Available in wood or laminate.



### Statement of Line: Bracket - Overview

### **Storage-to-Panel Bracket**

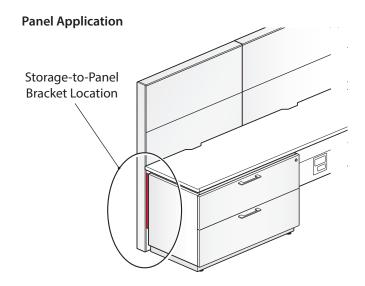
Storage-to-Panel Bracket attaches a storage element to a Compose panel frame. For use with two and three high lower storage and full-height storage elements. Not for use with one-high or one and one-half high storage units. Available in standard and metallic trim colors. Storage-to-Panel Bracket works with finished or proud back.



- · Non-handed design
- · Adaptable worksurface and lower storage elements to be the same nominal depth.

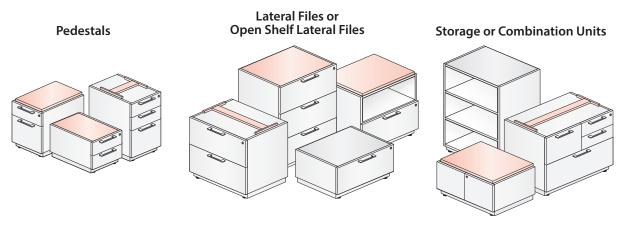
BZBG-0002 for two-high storage

BZBG-0003 for use with three-high and full height storage

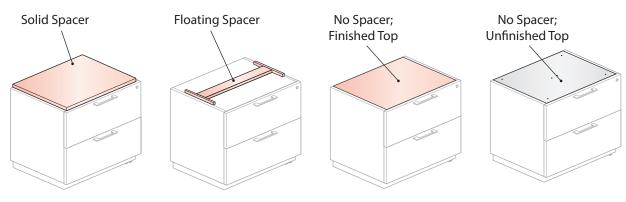


### **Product Features – Spacer / Storage Top Options**

Spacer/Top selection is a functional option required for lower storage elements. Spacer Top Section is independent of base or pull options.



### **Spacer/Top Options**





#### **Solid Spacer**

The top of the solid spacer is unfinished and must be used with an Adaptable Worksurface or a Storage Top. The solid spacer is available with plastic edge trim or wood edge trim.



#### Floating Spacer

The top of the lower storage case is finished with the floating spacer option. The spacer requires a trim finish selection. The floating spacer must be used with an Adaptable Worksurface or a Storage Top.



#### Finished Top (No Spacer)

The top of the lower storage case is finished. Does not require an Adaptable Worksurface or a Storage Top.



### **Unfinished Top (No spacer)**

The top of the lower storage case is unfinished. Requires use with an Adaptable Worksurface or a Storage Top.



- The height of a Two-High lower storage element with a solid or floating spacer is 28" high.
- The height of a Two-High lower storage element without spacer with an unfinished or finished top is 26.9" high.

### **Product Features – Base and Leg Options**

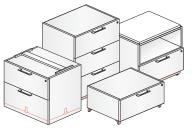
### **Base and Leg Options**

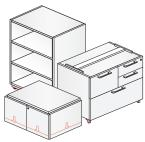
Base/Leg selection is a functional option required for lower and full-height storage elements.

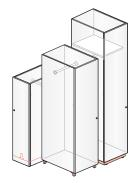


• Base leg selection is independent of Base Top Selection.









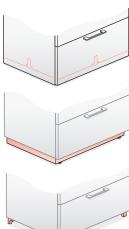
**Pedestals** 

**Lateral Files or Open Shelf Lateral Files** 

Storage or Combination Units

Wardrobes

### **Base / Leg Options**



#### Side Panel Base

The Side Panel Base provides a clean aesthetic; both sides of the storage unit extend to the floor leaving a slight gap below the bottom of the lower storage element.

#### **Plinth Base**

The Plinth Base is recessed on all sides which aesthetically mirrors the location of the solid spacer on the top of the lower storage element.

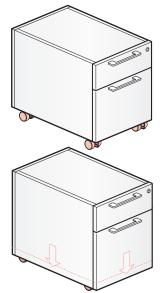
### **Chamfer Leg**

The Chamfer leg provides a light aesthetic with an open space below the bottom of the lower storage element.

### Mobile Pedestal — Base Options

Caster selection is a functional option required for mobile pedestals. Available in two caster options.

• Exposed Caster Base option has locking casters — Side Panel Base does not.



#### **Exposed Caster Base**

The Caster Base Leg provides a light aesthetic with an open space below the bottom of the lower storage element.

#### Side Panel Caster Base

The Side Panel Caster Base provides a clean aesthetic; both sides of the storage unit extend to the floor leaving a slight gap below the bottom of the lower storage element.



• Side Panel Mobile Pedestals line up with stationary storage.

Finished Back (Proud)

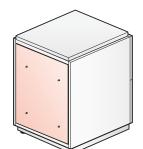
### Product Features - Unfinished Inset Back / Finished Back

Lower storage elements are standard with an unfinished, inset back with one exception; the mobile pedestal is standard with a finished back.

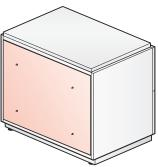
**Pedestals** 

#### **Unfinished – Inset Back**

- Pedestal
- Lateral File
- · Open Shelf Lateral File
- Combination Unit
- · Storage Unit
- · Stack-on Storage
- Wardrobe
- Personal Storage Tower With Wardrobe





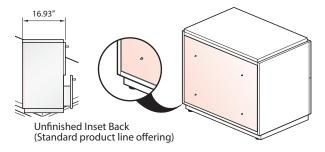


### Finished Back (Separately Specified)

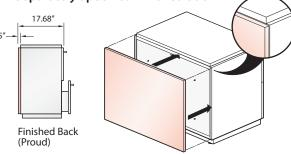
An optional finished back is available as a separately specified component. For use in product applications when the back of the storage element is visually exposed.

Installed Detail:

### **Unfinished Inset Back - Detail**







A separately specified finished back is available for all products except the Mobile Pedestal and the Personal Storage Tower With Side Bookcase.

Note

A finished back is proud to the storage element and adds .75" to the standard unfinished inset back storage depth.

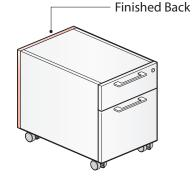
### **Finished Back**

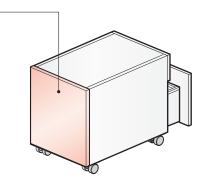
#### **Mobile Pedestal**

 Mobile Pedestal is standard with a finished back.

### Personal Storage Tower With Side Bookcase

 Personal Storage Tower With Side Bookcase is standard with a finished back.



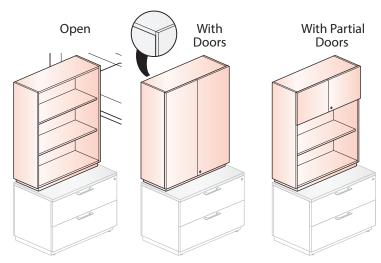


### Product Features – Unfinished Back / Finished Back

Stack-on and Full Height Storage Units are standard with unfinished inset back with one exception, the Personal Storage Tower With Side Bookcase is standard with a finished back.

### Stack-on Storage

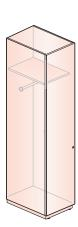
Upper storage units are standard with a unfinished back.



Note

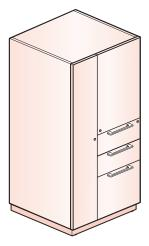
Lower Storage must have finished top when stacking Upper Storage.

### **Full-Height Storage**



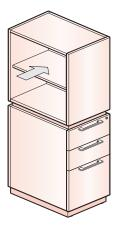
#### Wardrobe

Wardrobe is standard with an unfinished back.



### **Personal Storage Tower** With Wardrobe

Personal Storage Tower with Wardrobe is standard with an unfinished back.



### **Personal Storage Tower** With Side Bookcase

Personal Storage Tower with Side Bookcase is standard with a finished back.



- Finished back adds 3/4" to depth of storage unit.
- All Upper Storage and Full Height Storage Units are standard with unfinished back with the exception of the Personal Storage Tower with Side Bookcase which comes standard with a finished back.

### **Product Features – Drawer Construction Options**

Drawer construction is a functional option required for product specification:

- Pedestal
- Lateral File
- Open Shelf Lateral File
- Combination Unit
- Personal Storage Towers

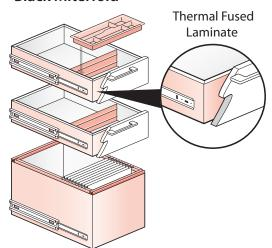
### **Compose Storage Elements With Drawers**

Storage elements with drawers feature choice of drawer body construction, black miterfold or wood.

• Drawer construction option selected will be consistent within any storage unit with drawers.

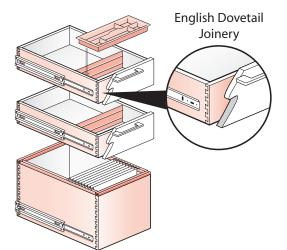
### **Drawer Options**

#### **Black Miterfold**



- Thermal fused laminate on ½" thick particle board. Miterfold construction with dado-set bottom (Black).
- Box Drawer Features:
  - One Pencil Tray, shared. (Black, Polystyrene)
- Drawer Dividers (Black, Polystyrene)
- File Drawer Features:
- Integrated File Frame (Black)
- 15 1/4" File Bar (Legal Width Only)
- 12" File Bar (Letter, Deep Depth Only)

### **Wood Drawer**



- Baltic-Birch ply (1/2" Thick) in English dovetail joinery with dado-set bottom (Clear Finish)
- Box Drawer Features:
  - One Pencil Tray, shared. (Black, Polystyrene)
  - Drawer Dividers (Black, Polystyrene)
- File Drawer Features:
- Integrated File Frame (Black)
- 15 1/4" File Bar (Legal Width Only)
- 12" File Bar (Letter, Deep Depth Only)

File drawers (Pedestal and Lateral) feature an integrated filling frame and may include adjustable file-bar(s) for additional filing configurations. The integrated filing frame allows each file drawer to naturally support front-to-back or side-to-side filing options, including Redweld support in 24" deep units only.

Compose Storage

### **Product Features – Drawer Pull Options**

Storage elements with drawers are available with a choice of pull options. Pulls are not offered for storage units with doors.

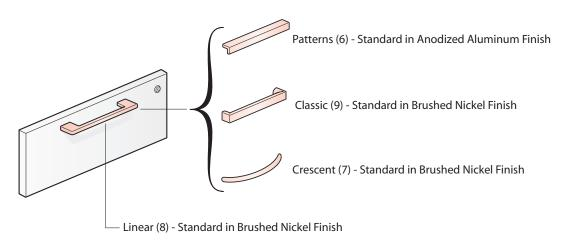
A drawer pull selection is a functional option required for product specification:

- Pedestal
- Lateral File
- Open Shelf Lateral File
- Combination Unit
- Personal Storage Towers

### **Drawer Pull Options**

### **Proud Pull Options**

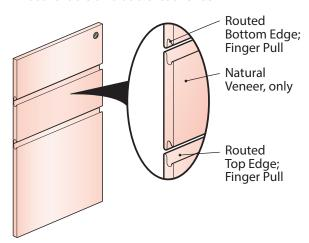
Interchangeable pull options within same type of storage unit; may be field retrofitted.



### **Integrated Pull Options**

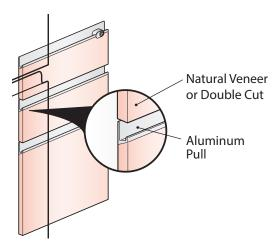
#### Wood J-Pull (F)

- · Horizontally routed across drawer front
- · Not available on Double-Cut veneer



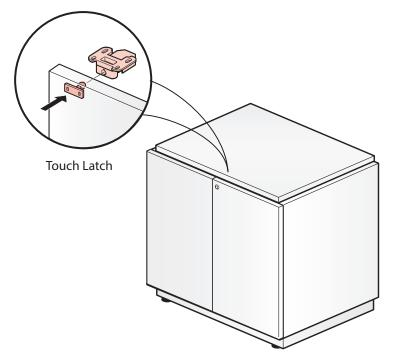
#### Aluminum J-Pull (K)

- Horizontally routed across drawer front
- · Available on Natural and Double-Cut Veneer

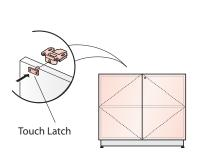


# Product Features – Lower, Upper and Full-Height Storage - Touch Latch Doors

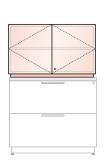
Storage Elements with doors are standard with Touch Latch.




### **Storage Elements Standard with Touch Latches**



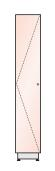
Storage Unit with Doors



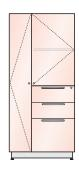
Stack-on Storage Units with Doors



Stack-on Storage Units with Partial Doors



Wardrobes



Personal Storage Towers with Wardrobe

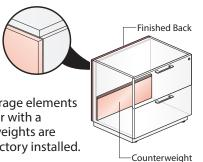
### **Product Features – Lower Storage Unit - Counterweights**

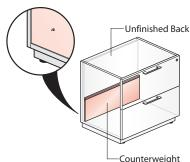
Counterweights are available as a functional option on the following lower storage elements:

- Pedestal
- Lateral Files
- Open Shelf Lateral Files
- Combination Units

### **Lower Storage Elements with Finished and Unfinished Backs**

Counterweights may be used in lower storage elements with the standard inset, unfinished back or with a separately specified finish back. Counterweights are specified as a functional option and are factory installed.

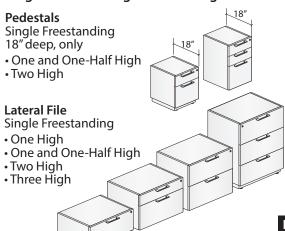






### Do Require Counterweights — Must be specified as a functional option

### **Single Freestanding Lower Storage Elements**



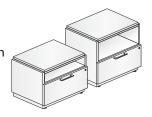
#### **Combination Units** Single Freestanding

• Two High



### **Open Shelf Lateral File**

- Single Freestanding • One and One-Half High
- Two High



Note

Counterweight is required in the above freestanding storage elements with or without a Compose Storage Individual Storage Top.



### **Don't Require Counterweights**

### Single Freestanding Lower Storage Elements

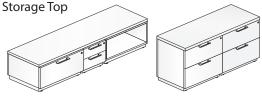
- **Pedestals** • One High; all depths
- One and One-Half High; 24" and 30" Deep
- Two High; 24" and 30" Deep



### **Attached Lower Storage Elements**

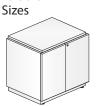
#### **Common or Continuous Storage Top**

Two or More Freestanding Lower Storage Units With A Separately Specified Common or Continuous



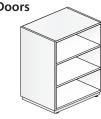
#### Storage Unit With Doors

All Sizes



#### Storage Unit Without Doors

All Sizes



### **Panel Mounted Elements**

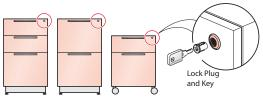
Panel mounted application when Lower Storage is attached to an Adaptable Worksurface.



### **Product Features – Lock / Quantity and Location**

Compose Storage features lower and upper storage elements standard with lock plug and key. Upper Storage and Full height drawers are standard with lock plug and key doors available in a choice of non-locking or locking. Locking elements are standard with random key numbers per each element. Keyed-alike is available, specify as needed.

### **Lower Storage**



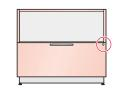
#### **Pedestals**

- Standard with one lock plug and key with each pedestal
- One-High
- One and Half-High
- Two-High



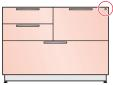
#### **Lateral Files**

- Standard with one lock plug and key with each lateral file
- One-High
- -Two-High
- Three-High

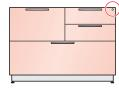


#### **Open Shelf Lateral File**

 Standard with lock one lock plug and key with each Open Shelf Lateral File (Two-High, only)



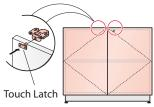
Left-Hand



Right-Hand

### **Combination Unit**

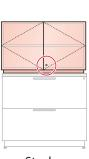
 Standard with lock one lock plug and key with each Combination Unit (Two-High, only)



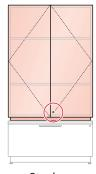
Storage Unit With Doors

- Standard with touch-latch
- One-High
- Two-High
- Three-High


### **Upper Storage**



Stack-on With Doors



Stack-on With Doors

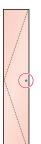


Stack-on With Partial Doors

#### Stack-on Storage

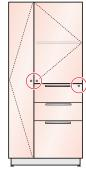
- Optional with one lock plug and key with each Stack-On unit with Doors or Partial Doors
- Standard with Touch-Latch

### Full Height Storage



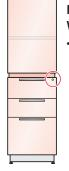
#### Wardrobe

- Optional with one lock plug and key
- Doors standard with Touch-Latch



### Personal Storage Tower With Wardrobe

- Touch-latch doors on wardrobe and storage.
- Touch latch doors on the wardrobe and storage; both locking or both non-locking.
- Drawers standard with single lock.



### Personal Storage With Side Bookcase

 Standard with one lock plug and key.

### **Product Features – Wood Grain Direction – Natural Veneer**

Compose Storage is available in natural veneer or double-cut veneer. Refer to the illustrations below for wood grain direction for lower, upper and full height storage elements per each vertical and horizontal surface.

#### **Natural Veneer Wood Grain Direction**

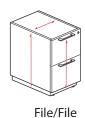
#### **Pedestals**

With finished top option



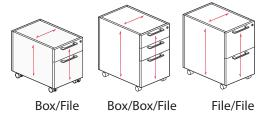
Box/File





### **Mobile Pedestals**

• Mobile pedestal standard with finished top

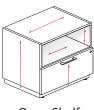


### **Files and Storage Units**

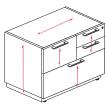
With finished top option



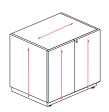
Lateral File



Open Shelf Lateral File



Combination File



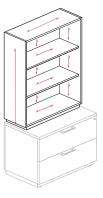
Storage Unit With Doors



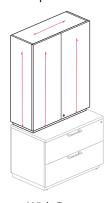
Storage Unit Without Doors

### Stack-On Storage

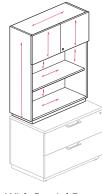
Standard with finished top



Open




With Doors



With Partial Doors

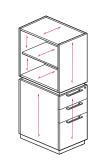
### Indicates Wood **Grain Direction**

### **Full Height Storage**



Personal Storage

**Tower WIth Wardrobe** 



Personal Storage Tower With Side Bookcase

### Product Features – Wood Grain Direction – Double Cut Veneer

Compose Storage is available in natural veneer or double cut-veneer. Refer to the illustrations below for wood grain direction for lower, upper and full height storage elements per each vertical and horizontal surface.

#### **Double-Cut Veneer Wood Grain Direction**

#### **Pedestals**

With finished top option





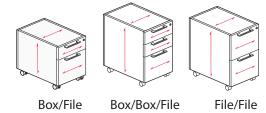
Box/File

Box/Box/File

File/File

### **Mobile Pedestals**

• Mobile pedestal standard with finished top



### Files and Storage Units

• With finished top option



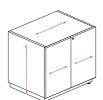
Lateral File



Open Shelf Lateral File



Combination File



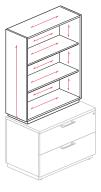
Storage Unit With Doors



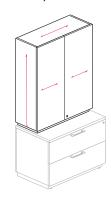
Storage Unit Without Doors

### Stack-On Storage

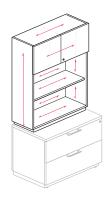
• Standard with finished top



Open



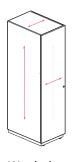
With Doors



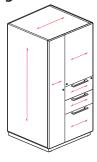
With Partial Doors

Indicates Wood Grain Direction

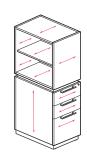
### **Full Height Storage**



Wardrobe



Personal Storage Tower With Wardrobe



Personal Storage With Side Bookcase

### **Product Features – Storage Tops and Panels – Wood Grain Direction**

Compose Storage is available in natural veneer or double-cut veneer. Refer to the illustrations below for wood grain direction on components.

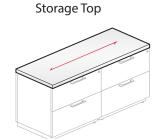
Natural Veneer And Double Cut Wood Grain Direction

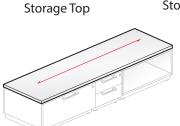
Common

Indicates Wood Grain Direction

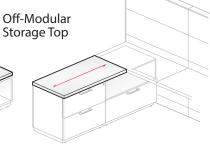


**Storage Worktops** 



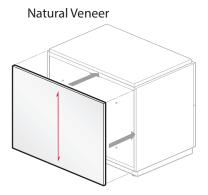


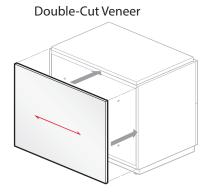
Continuous



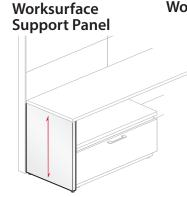
Note Front to back wood grain direction option available on certain width Worktops (See Price List).

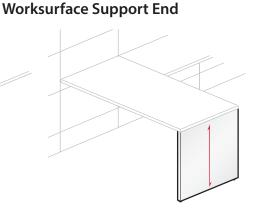
### **Finished Back**



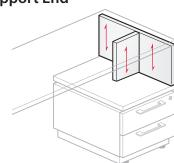


Note Wood Grain direction is the same for all Finished Back Heights.









### **Product Features – Storage Tops**

Compose Storage Individual, Common, Continuous and Off-Modular Storage Tops are available in laminate, natural veneer and double cut veneer surfaces.

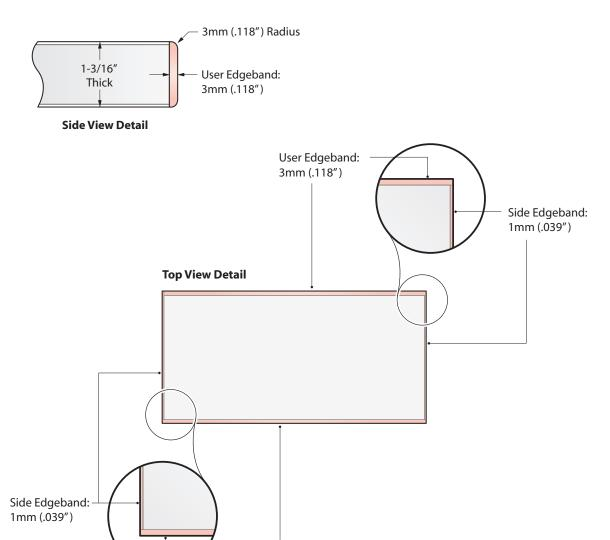
• 1¾6" Standard Core: Engineered composite panel made with 100% recycled and/or recovered wood fiber bonded with resin, Worksurfaces with this core are compliant with GREENGUARD™ and ANSI/BIFMA standards for low emitting products.

### Storage Top – Edge Detail

Laminate Surface Storage Top (L) 13/16" thick; Standard with Edgeband Wood Veneer Surface Storage Top (W) 13/16" thick; Standard with Edgeband

Front & back: 3mm edgebandSides: 1mm edgeband

**Top View Detail** 



User Edgeband: 3mm (.118")

### **Lower Storage – Dimensions**

The optional spacer for lower storage impacts the height of the storage element. The spacer – no spacer option effects the relationship of attached components (i.e. Adaptable worksurfaces and worksurface supports, etc.). Refer to the chart below for dimensions. Nominal dimensions are reflected in catalog logic. Actual dimensions are referenced for product application planning purposes.

All lower storage element are standard with an unfinished inset back, with the exception of the Mobile Pedestal which is standard with a finished back and top.

If a finished back is required it must be separately specified and will add 3/4" to the depth of the lower storage element.

#### **Lower Storage** Depth - Standard Height Height Without With With Unfinished **Pedestal** Spacer Spacer Width Inset Back **Nominal Dimensions** One High: 15" 16' 16" 18" / 24" One & One Height With 21" 22' 16" 18" / 24" Half High: Two High: 27" 28' 16" 18" / 24" / 30" Box/Box/File File/File Box/File **Actual Dimension** Box/Box 15.5" One High 14.8' 16' 16.93" / 22.93" One & One 20.9' 22' 15.5" 16.93" / 22.93" Half High: Two High: 26.9" 16.93" / 22.93" / 28.93" One and One-High Two-High Two-High One-Half Depth -High Standard With **Mobile Pedestal** Height Width Finished Back Exposed Caster Base — Nominal Dimensions Box/Box/File File/File One & One 20" 16' 18" / 24" Box/File Half High: Two High: 26" 16' 18" / 24" **Exposed Caster Base -**- Actual Dimension One & One 20.2" 15.5" 17.68" / 23.68" Half High: Two High: 26.2" 15.5 17.68" / 23.68" One & One Two-High Two-High Half-High Width Depth Box/Box/File File/File Side Panel Caster Base — Nominal Dimensions Box/File One & One 21" 18" / 24" Half High: Two High: Height 27" 16" 18" / 24" Side Panel Caster Base — Actual Dimension One & One 20.9' 15.5" 17.68" / 23.68' Half High: One & One Two-High Two-High Two High: 26.9" 15.5" 17.68" / 23.68" Half-High Height Height With Depth - Standard With Unfinished Without **Lateral File** Width Spacer Inset Back Spacer **Nominal Dimensions** Depth 30" / 36' 18" / 24" One High: 15' 16" One & One 22" 30" / 36' 21" 18" / 24" Half High: Height With Height Withou Two High: 30" / 36" 27" 28" 18" / 24" Three High: 39' 40' 30" / 36 18" / 24' **Actual Dimension** 29.875 One High: 16" 16.93" / 22.93" 14.8" One & One 29.875" 35.875" 20.9" 22" 16.93" / 22.93" Half High: 29.875" Two High: 26.9" 28' 16.93" / 22.93" 35.875" One & One One-High Two-High Three-High 29.875

Three High:

38.9"

40.1

16.93" / 22.93"

Half-High

### **Lower Storage – Dimensions**

#### **Lower Storage** Depth - Standard Height Height Without With With Unfinished **Open Shelf Lateral File** Spacer Spacer Width Inset Back **Nominal Dimensions** One & One 21" 22" 18" / 24" 30" / 36' Half High: Two High: 27" 28" 30" / 36" 18" / 24" Height With Height Withou Space **Actual Dimension** One & One 29.88 16.93" 20.9' 22' Half High: 35.88 22.93" 29.88" 35.88" 16.93" 22.93" Two High: 26.9" 28' One & One Two-High Half-High Height Depth - Standard Height Without With With Unfinished Storage Unit with Doors Width Inset Back Spacer Spacer **Nominal Dimensions** One High: 15" 16" 30" / 36" 18" / 24" 18" / 24" Two High: 27' 28' 30" / 36' Three High: 39" 40" 30" / 36' 18" / 24" Height Without **Actual Dimension** 29.88" 16.93" One High: 14.8' 16" 35.88" 22.93" 29.88" 16.93" Two High: 26.9 28' 35.88" 22.93" 29.88" 16.93" Three High: 38.9 40.1" 22.93" One-High Two-High Three-High Height Height Depth - Standard With With Unfinished **Storage Unit without Doors** Spacer Spacer Width Inset Back **Nominal Dimensions** Width One High: 16" 30" / 36' 18" / 24" 15' Two High: 27" 28" 30" / 36' 18" / 24" Height With Three High: 40" 30" / 36' 18" / 24" Height Without Spacer **Actual Dimension** One High: 14.8" 16" 16" / 22" 35.88" 29.88" 16" / 22" Two High: 26.9 28" 35.88" 29.88" Three High: 38.9" 40.1" 16" / 22" Note Dimensions same as unit w/doors minus 3/4" off depth. One-High Two-High Three-High Height Height Depth - Standard With With Unfinished Without **Combination File** Width Inset Back Spacer Spacer **Nominal Dimensions** Two High: 18" / 24" **Actual Dimension** Height With 16.93" 22.93" Height Without Two High: 35.88" Left Hand Right Hand

If a finished back is required it must be separately specified and will add 3/1" to the depth of Note the lower storage element.

Two-High

Two-High

### **Upper Storage – Dimensions**

Stack On Storage units are for use with one, one and one-half or two high lower storage elements. The Stack On storage unit and lower storage element must be the same width in a freestanding application.

Select height combinations of lower and upper storage elements compl iment Compose panel heights.

Stack On Storage units are standard with a inset, unfinished back.

Note

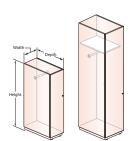
If a finished back is required it must be separately specified and will add 3/4" to the depth of the Stack On storage element.

Stack On Storage	Unit		Height	Width	Depth - Standard With Unfinished Inset Back		
Depth	With Doors	Nominal Dimensions					
Width		With Full Height Doors	(1H)19", 27", 35", 43", (2H) 31", 39", 47", 55"	30", 36"	15"		
Height		With Partial Doors	(1H) 35", 43" (2H) 47", 55"	30", 36"	15"		
		Without Doors	(1H)19", 27", 35", 43", (2H) 31", 39", 47", 55"	30", 36"	15"		
		Actual Dimensio	on				
	•	With Full Height Doors	(1H)19.7", 27.7", 35.7", 43.7", (2H) 31.7", 39.7", 47.7", 55.7"	29.88", 35.88"	14.3"		
	Wed D at 1D	With Partial Doors	(1H) 35.7", 43.7" (2H) 47.7", 55.7"	29.88", 35.88"	14.3 "		
Width	With Partial Doors	Without Doors	(1H)19.7", 27.7", 35.7", 43.7", (2H) 31.7", 39.7", 47.7", 55.7"	29.88", 35.88"	13.3"		
Height							
Depth	Without Doors						

### **Full Height Storage – Dimensions**

### Wardrobe

Wardrobes heights compliments Compose panel heights. Standard with an inset, unfinished back.





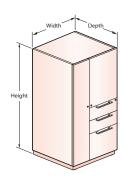
	Height	Width	Depth - Standard With Unfinished Inset Back
Nominal Dimensions	49", 57", 65", 73"	12", 18"	18", 24", 30"
Actual Dimensions	49", 57", 65", 73"	11.88", 17.88"	16.9", 22.9", 28.9"

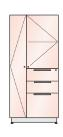
Note

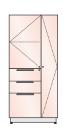
If a finished back is required it must be separately specified and will add 3/4" to the depth of the full height storage element.

### **Personal Storage Tower With Wardrobe**

Personal Storage Tower with Wardrobe heights compliment Compose panel heights. Standard with an inset, unfinished back.







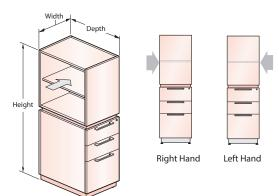
	Height	Width	Depth - Standard With Unfinished Inset Back
Nominal Dimensions	49", 57", 65", 73"	24"	18", 24"
Actual Dimensions	49", 57", 65", 73"	23.88"	16.9", 22.9"

Note

If a finished back is required it must be separately specified and will add  $\frac{3}{4}$ " to the depth of the full height storage element.

### Personal Storage Tower With Side Bookcase

Personal Storage Tower with Side Bookcase heights compliment Compose panel heights. Standard with a finished back.



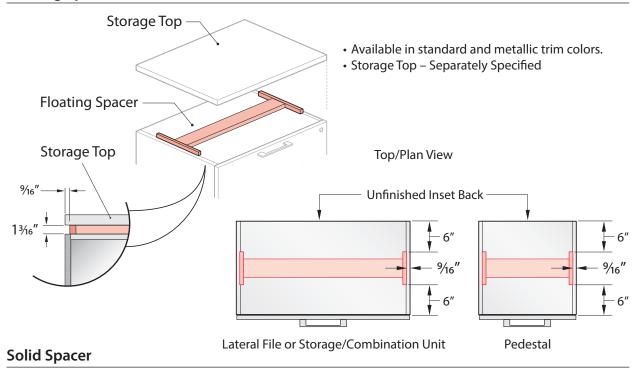
	Height	Width	Depth - Standard With Unfinished Inset Back		
Nominal Dimensions	49", 57", 65", 73"	16"	18", 24", 30"		
Actual Dimensions	49", 57", 65", 73"	15.5"	17.68", 23.68", 29.68"		

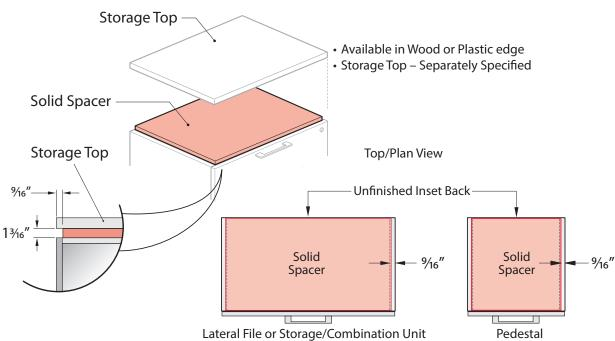
### **Spacer – Dimensions**

Lower storage elements feature two spacer options; solid or floating. Spacer options are selected for functional and aesthetic purposes. Spacer options are available for all lower storage elements with the exception of the mobile pedestal.

- Spacers are 13/16" high
- Spacer styles are not interchangeable for a field retrofit application

### **Floating Spacer**





Note Flush to back and front of the case top.

To meet multiple design needs either spacer or no-spacer option may be specified with any base/leg option.

### **Storage Capacities / Interior Dimensions**

### Pedestal and Lateral Files — Filing Configurations and Capacity

#### **Front To Back Filing**

#### Side To Side Filing

#### **Combination Filling**

#### Pedestal File Drawers — 16" Width

18" Depth Pedestal File (16.93" Actual Depth)



12" Front-To-Back Letter Filing



•12" Side-To-Side Letter Filina



24" Depth Pedestal File (22.93" Actual Depth)



• 15 3/16" Front-To-**Back Letter Filing** 



12" Side-To-Side Legal Filing



- •12" Side-To-Side Legal Filing
- 2 3/16" Front-To-**Back Letter Filing**

### Lateral File Drawers — 30" Width

18" Depth Lateral File (16.93" Actual Depth)



- •12" Front-To-Back Letter Filing
- 12" Front-To-Back Letter Filing

• 15 3/16" Front-To-

15 3/16" Front-To-

**Back Letter Filing** 

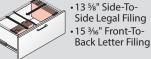
**Back Letter Filing** 



- 25 %" Side-To-Side Letter Filing
- 10 7/6" Side-To-Side Letter Filing 12" Front-To-Back Legal Filing



• 25 %" Side-To-Side Legal Filing





#### Lateral File Drawers — 36" Width

18" Depth Lateral File (16.93" Actual Depth)



- 12" Front-To-Back Legal Filing
- 12" Front-To-Back Legal Filing




•31 %" Side-To-Side Letter Filing



- 16 1/6" Side-To-Side Letter Filing
- 12" Front-To-Back Legal Filing

24" Depth Lateral File (22.93" Actual Depth)







•31 %" Side-To-Side Legal Filing



#### **Drawer Dimensions and Load Capacities**

Drawer Drawer Drawer								
	Drawer Height	Drawer Depth	Drawer Width	<b>Bottom Load</b>	Slide Load			
16" Wide Pedestal Drawers	5							
18" Deep Pedestal Box Drawer	4"	13"	13"	16 lbs.	100 lbs.			
18" Deep Pedestal File Drawer	9 %"	13"	13"	32 lbs.	100 lbs.			
24" Deep Pedestal Box Drawer	4"	16 3/16"	13"	22 lbs.	100 lbs.			
24" Deep Pedestal File Drawer	9 %"	16 ³⁄16"	13"	45 lbs.	100 lbs.			
30" Wide Lateral File Draw	ers							
18" Deep Lateral File Drawer	9 %"	13"	26 %"	71 lbs.	200 lbs.			
24" Deep Lateral File Drawer	9 %"	16 ³⁄16"	26 %"	71 lbs.	200 lbs.			
36" Wide Lateral File Drawers								
18" Deep Lateral File Drawer	9 %"	13"	32 %"	87 lbs.	200 lbs.			
24" Deep Lateral File Drawer	9 %"	16 ³⁄16"	32 5%"	87 lbs.	200 lbs.			

Note Drawer load ratings are based on BIFMA load requirement of 0.017 lbs per cubic inch of drawer volume.

### **Storage Capacities / Interior Dimensions – Lower Storage**

### **Open Shelf Lateral File**

(18" D File)

(24" D File)

#### **Interior Dimensions**

Shelf

Quantity Interior

Height

Interior Width

Interior

Depth

ONE AND ONE-HALF HIGH

1 Fixed

1 Fixed

1 Fixed

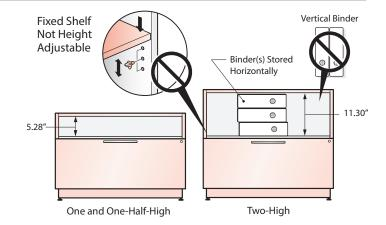
1 1.30"

(30" W File)
28.38"
28.38"
(36" W File)
34.38"

34.38"

15.33"

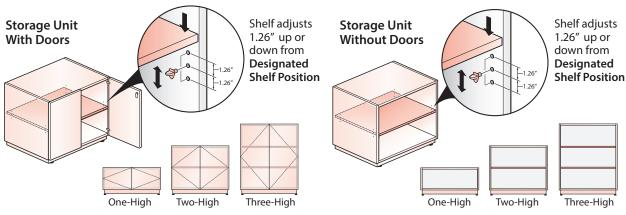
21.32"



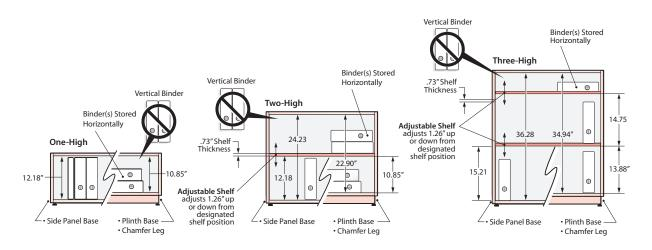
### Storage Unit — With Door and Without Doors

15.33"

21.32"

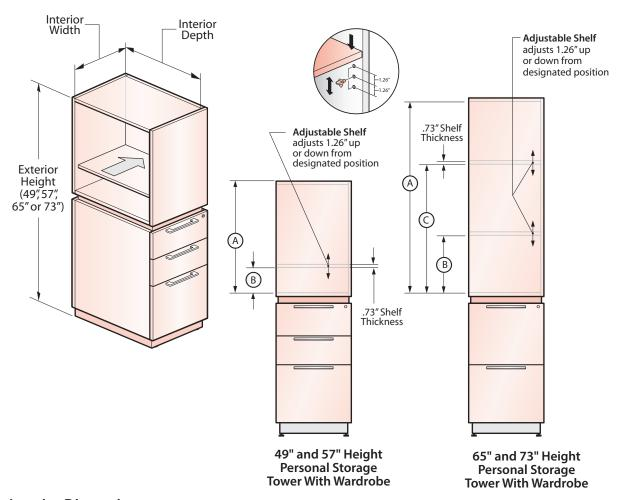


Interior Dimen	sions	ONE-HIGH	TWO-HIGH	THREE-HIGH
Shelf Quantity		0	1 Adjustable	2 Adjustable
Shelf Thickness		.73"	.73"	.73"
Interior Height	(Side Panel Base) (Plinth Base or Chamfer Leg)	12.18" 10.85"	24.23" 22.90"	36.28" 34.94"
Interior Width	(30" W Unit) (36" W Unit)	28.38" 34.38"	28.38" 34.38"	28.38" 34.38"
Interior Depth	(18" D Unit) (24" D Unit)	15.33" 21.32"	15.33" 21.32"	15.33" 21.32"



### **Storage Capacities / Interior Dimensions – Full Height Storage**

### **Personal Storage Tower With Side Bookcase**



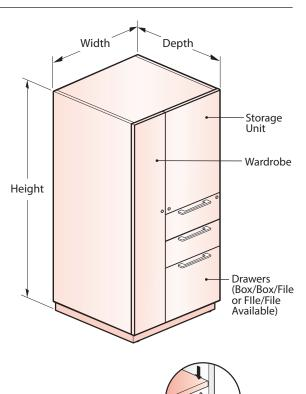
### **Interior Dimensions**

Nominal Exterior Height	49" H 57" H			65" H	73" H	
Bookcase Shelf Quantity		1 Adjustable	1 Adjustable	2 Adjustable	2 Adjustable	
Bookcase Interior Height	A 19.16"		27.16"	35.16"	43.16"	
Bookcase	B	5.21"	13.21"	5.21"	13.21	
Designated Shelf Position	©	N/A	N/A	19.96"	27.96"	
Shelf Thickness		.73"	.73"	.73"	.73"	
Bookcase Interior Width	(15.5" W Unit)	14.71"	14.71"	14.71"	14.71"	
Bookcase Interior Depth	(18" D Unit) (24" D Unit) (30" D Unit)	16.22" 22.22" 28.22"	16.22" 22.22" 28.22"	16.22" 22.22" 28.22"	16.22" 22.22" 28.22"	

### **Storage Capacities / Interior Dimensions – Full Height Storage**

### **Personal Storage Tower With Wardrobe**

Interior Din Nominal Exterior Height	nensions	<b>4</b> 9"	57"	65"	73"
Storage Unit Interior Height	A	21.50"	29.50"	37.50"	45.50"
Storage Unit Shelf Quantity		1 Adjustable	1 Adjustable	2 Adjustable	2 Adjustable
Storage Unit Designated Shelf Position	B C	6.24" N/A	14.24" N/A	6.24" 22.24"	14.24" 30.24"
Shelf Thickness		.73"	.73"	.73"	.73"
Storage Unit Interior Width	(24" D Unit)	14.04"	14.04"	14.04"	14.04"
Wardrobe Interior Depth	(18" D Unit) (24" D Unit) (30" D Unit)	14.93" 20.93" 26.93"	14.93" 20.93" 26.93"	14.93" 20.93" 26.93"	14.93" 20.93" 26.93"
Wardrobe Interior Height	(Side Panel Base Option) (Plinth Base/ Chamfer Leg Option)	46.47" 45.13"	54.47" 53.13"	62.47" 61.13"	70.47" 69.13"
Wardrobe Shelf Quantity	Leg Option)	0	0	0	1 Fixed
Wardrobe Designated	(Side Panel Base Option)	N/A	N/A	N/A	46.47"
Shelf (E) Position	(Plinth Base/ Chamfer Leg Option)	N/A	N/A	N/A	45.13"
Wardrobe Interio Shelf Height	r F	N/A	N/A	N/A	14.54"
Wardrobe Shelf Thickness		N/A	N/A	N/A	.73"
Wardrobe Interior Width	(24" D Unit)	7.65"	7.65"	7.65"	7.65"
Wardrobe Interior Depth	(18" D Unit) (24" D Unit) (30" D Unit)	14.93" 20.93" 26.93"	14.93" 20.93" 26.93"	14.93" 20.93" 26.93"	14.93" 20.93" 26.93"

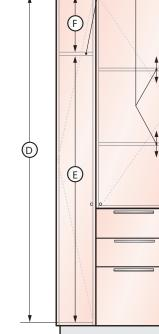


Adjustable Shelf —

.73" Shelf Thickness

B

adjusts 1.26" up or down from designated position



**Fixed Shelf** 

Adjustable Shelf — adjusts 1.26" up or down from designated position

49", 57" and 65" Height Personal Storage Tower With Wardrobe

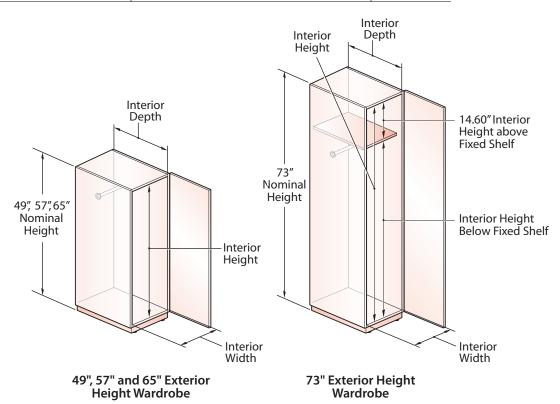
73" Height Personal Storage Tower With Wardrobe

### **Storage Capacities / Interior Dimensions – Full Height Storage**

### Wardrobes

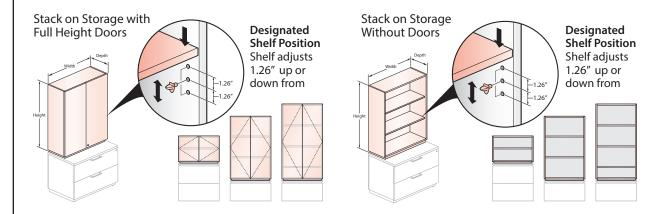
### **Interior Dimensions**

Nominal Exterior Height		49"	57"	65"	73"
Wardrobe Shelf Quantity		0	0	0	1 Fixed
Wardrobe	(Side Panel Base Option)	46.46"	54.46"	62.46"	69.73"
Interior Height	(Plinth Base/ Chamfer Leg Option)	45.13"	53.13"	61.13"	68.4"
Wardrobe	(Side Panel Base Option)	N/A	N/A	N/A	55.13"
Interior Height Below Fixed Shelf	(Plinth Base/ Chamfer Leg Option)	N/A	N/A	N/A	53.80"
Wardrobe	(Side Panel Base Option)	N/A	N/A	N/A	14.60"
Interior Height Above Fixed Shelf	(Plinth Base/ Chamfer Leg Option)	N/A	N/A	N/A	14.60"
Wardrobe	(12" W Unit)	11.87"	11.87"	11.87"	11.87"
Interior Width	(18" W Unit)	17.87"	17.87"	17.87"	17.87"
	(18" D Unit)	14.94"	14.94"	14.94"	14.94"
Wardrobe Interior Depth	(24" D Unit)	20.94"	20.94"	20.94"	20.94"
	(30" D Unit)	26.94"	26.94"	26.94"	26.94"



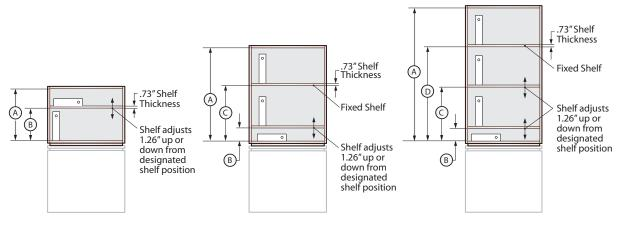
### **Storage Capacities / Interior Dimensions – Upper Storage**

### Stack On Storage Units — With Full Height Doors and Without Doors



### **Interior Dimensions**

Nominal Exterior Height		19"	27"	31"	35"	39"	43"	47"	55"
Shelf Quantity		1 Adjustable	1 Adjustable	1 Adjustable	1 Adjustable 1 Fixed	1 Adjustable 1 Fixed	1 Adjustable 1 Fixed	1 Adjustable 1 Fixed	2 Adjustable 1 Fixed
Interior Height Actual	A	17.54"	25.54"	29.54"	33.54"	37.54"	41.54"	45.54"	53.54"
	В	8.39"	12.39"	14.39"	3.59"	8.00"	11.60"	11.60"	8.39"
Designated Shelf Position	©	N/A	N/A	N/A	18.39"	22.76"	26.39"	30.39"	23.15"
	D	N/A	N/A	N/A	N/A	N/A	N/A	N/A	38.39"
Shelf Thickness		.73"	.73"	.73"	.73"	.73"	.73"	.73"	.73"
Interior Width	(30" W Unit) (36" W Unit)	28.39" 34.39"	28.39" 34.39"	28.39" 34.39"	28.39" 34.39"	28.39" 34.39"	28.39" 34.39"	28.39" 34.39"	28.39" 34.39"
Interior Depth With or Without Doors	(15" D Unit)	12.26"	12.26"	12.26"	12.26"	12.26"	12.26"	12.26"	12.26"



19", 27" and 31" Height Stack On Storage 35", 39", 43" and 47" Height Stack On Storage 55" Height Stack On Storage

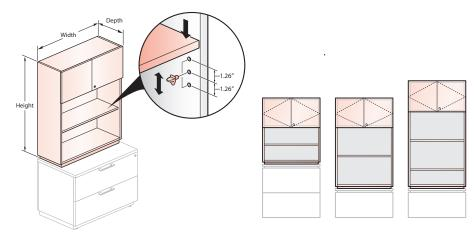
Note

Standard height binder is shown.

### **Storage Capacities / Interior Dimensions – Upper Storage**

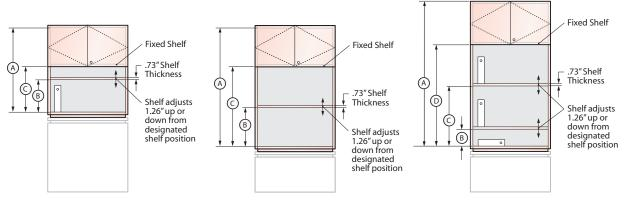
### Stack On Storage Units — With Partial Doors On Top





### **Interior Dimensions**

Nominal Exterior Height		35"	43"	47"	55"
Shelf Quantity		1 Adjustable 1 Fixed	1 Adjustable 1 Fixed	1 Adjustable 1 Fixed	2 Adjustable 1 Fixed
Interior Height Actual	A	33.54"	41.54"	45.54"	53.54"
Designated Shelf Position	B	3.59"	11.60"	11.60"	8.39"
	C	18.39"	26.39"	30.39"	23.15"
	D	N/A	N/A	N/A	38.39"
Shelf Thickness		.73"	.73"	.73"	.73"
Interior Width	(30" W Unit)	28.39"	28.39"	28.39"	28.39"
	(36" W Unit)	34.39"	34.39"	34.39"	34.39"
Interior Depth With Full Height Doors	(15" D Unit)	12.26"	12.26"	12.26"	12.26"



35", 43" and 47" Height Stack On Storage with Partial Doors

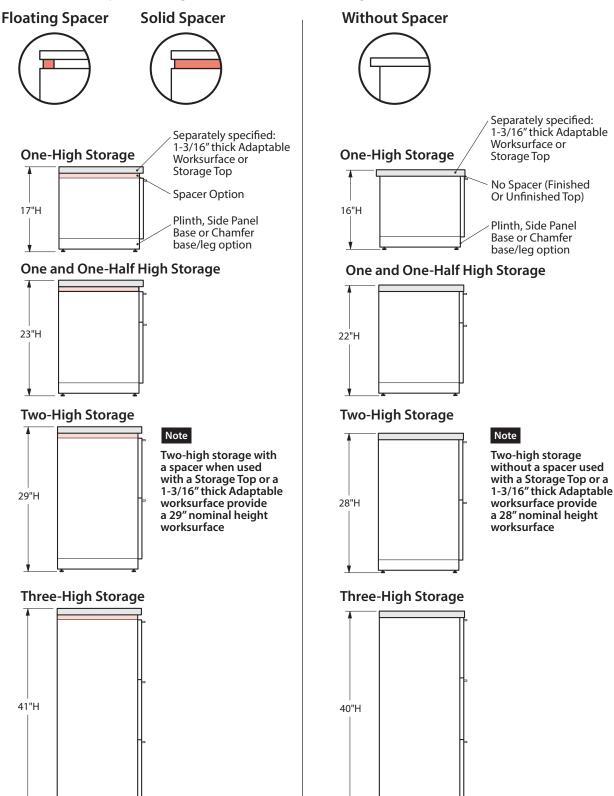
55" Height Stack On Storage with Partial Doors

Note

Standard height binder is shown.

## Storage Height – Application Planning – Planning With / Without Spacers

Lower storage elements are available with or without a spacer. A storage element without a spacer is available with a finished or unfinished top. The spacer or no-spacer option impacts the overall height of a lower storage element this also impacts the height of a worksurface and the height of stack-on combinations.





To meet multiple design needs either spacer and the no spacer option may be specified with any base/leg option.

# Storage Depth – Application Planning – Planning With / Without Finished Back

#### **Separately Specified Finished Backs For Lower Storage Units**

Lower storage elements are standard with an unfinished, inset back. The one exception is the Mobile Pedestal which includes a finished back. A finished back must be separately specified for one, one and one-half, two or three-high lower storage elements if the back of the unit is exposed. Finished backs are field installed and are proud of the storage case. A finished back adds 3/4" depth to the storage element.

#### **Finished Back**

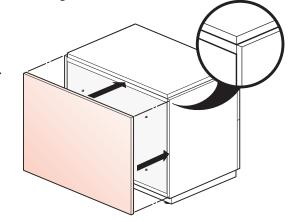
- Adds 3/4" to the depth of the lower storage element
- Lower storage elements are pre-drilled to accept aligner pins included with the finished back for field installation.

#### Note

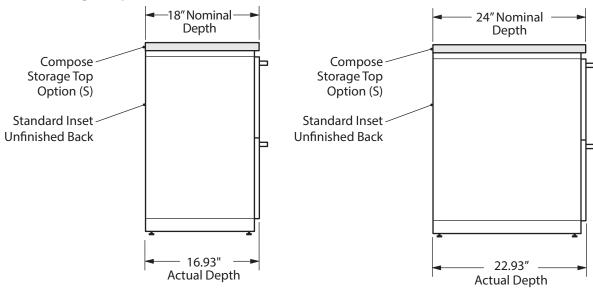
Finished Back specification requires a functional option:

E Side Panel Base

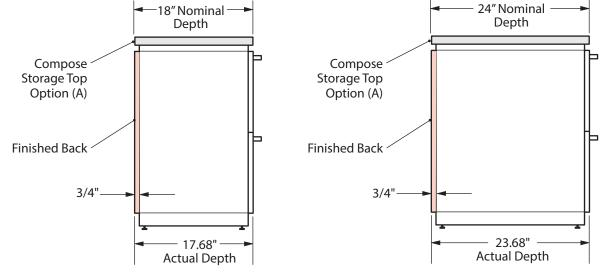
M Legs / Plinth Base



#### Lower Storage Depth — Standard With Inset Unfinished Back



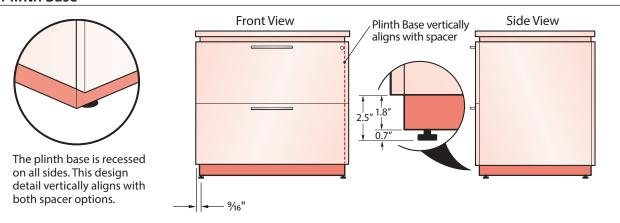
#### Proud Finished Back Depth — Separately Specified



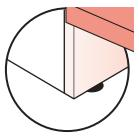
# Base / Leg - Application Planning - Dimensions

- Compose Storage features three base/leg options; plinth base, side panel base or chamfer leg.
- Base/Leg options are selected for functional and aesthetic purposes.
- Base/Leg options are available for all storage elements with the exception of the mobile pedestal.
- All lower storage base/leg options include height adjustable glides.
- The Plinth Base glides have a 1" height adjustment range.
- The Side Panel Base glides have a 2" height adjustment range.
- The Chamfer Leg glides have a 1" height adjustment range.

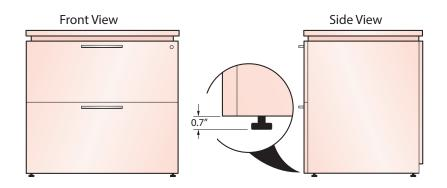
#### **Plinth Base**



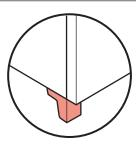
#### **Side Panel Base**



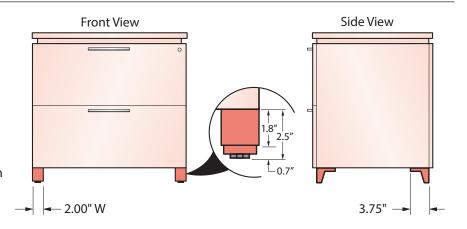
The Side Panel Base provides a clean aesthetic. The storage unit sides and drawer front extend to the floor leaving a slight gap below the bottom of the lower storage unit.



#### **Chamfer Leg**



The Chamfer leg provides a light aesthetic with an open space below the bottom of the lower storage unit.

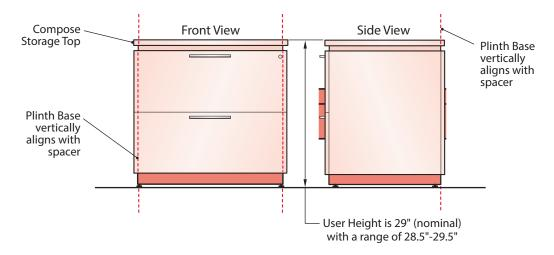




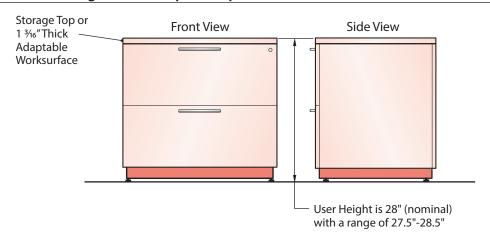
To meet multiple design needs either spacer and the no spacer option may be specified with any base/leg option.

# **Base / Leg – Application Planning**

#### **Plinth Base Storage With Spacer Options**



#### **Plinth Base Storage Without Spacer Options**



- The plinth base is recessed on all sides. This design detail vertically aligns with both spacer options.
- The plinth base storage glides provide a 1" height adjustment range.
- Plinth Base available with wood or plastic edge.

#### Plinth Base Detail — Top/Plan View

# Pedestal Unfinished Inset Back Unfinished Inset Back Plinth Base 9/16" Proud Drawer Front Pile or Storage/Combination Unit Unfinished Inset Back Unfinished Inset Back Plinth Base Proud Drawer Front Proud Drawer Front

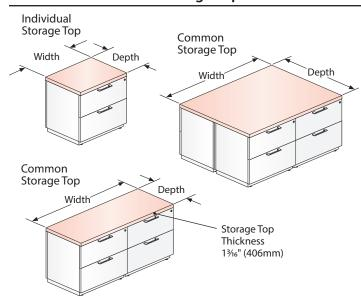


• To meet multiple design needs a spacer or no spacer option may be specified with any base/leg option.

# **Storage Tops – Dimensions**



#### **Individual / Common Storage Top**

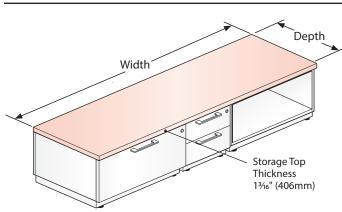


Note All storage units must have same back option.

#### NOMINAL VS. (ACTUAL) DIMENSIONS

DEPTH (A) Proud Finished Back	DEPTH (S) Inset Unfinished Back	WIDTH
18" = (17.68")	18" = (16.93")	16" = (15.97")
		30" = (29.88")
		36" = (35.88")
		60" = (59.75")
		66" = (65.75")
		72" = (71.75")
24" = (23.68")	24" = (22.93")	16" = (15.97")
		30" = (29.88")
		36" = (35.88")
		60" = (59.75")
		66" = (65.75")
		72" = (71.75")
30" = (29.68")	30" = (28.93")	16" = (15.68")
36" = (35.36")	36" = (33.86")	30" = (29.88")
		36" = (35.88")
		60" = (59.75")
		66" = (65.75")
		72" = (71.75")
48" = (47.36")	48" = (45.86")	30" = (29.88")
		36" = (35.88")
		60" = (59.75")
		66" = (65.75")
		72" = (71.75")

#### **Continuous Storage Top**

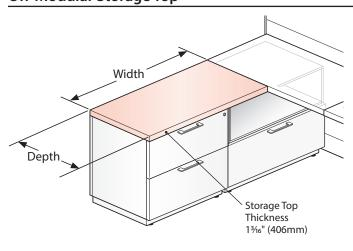


Note All storage units must have same back option.

#### NOMINAL VS. (ACTUAL) DIMENSIONS

DEPTH (A) Proud Finished Back	DEPTH (S) Inset Unfinished Back	WIDTH
18" = (17.68")	18" = (16.93")	62" = (60.88")
		68" = (66.88")
		76" = (75.25")
		88" = (87.25")
		90" = (89.63")
		96" = (95.63")
		102" = (71.68")
		108" = (107.63")
24" = (23.68")	24" = (22.93")	62" = (60.88")
		68" = (66.88")
		76" = (75.25")
		88" = (87.25")
		90" = (89.63")
		96" = (95.63")
		102" = (101.63")
		108" = (107.63")

#### **Off-Modular Storage Top**

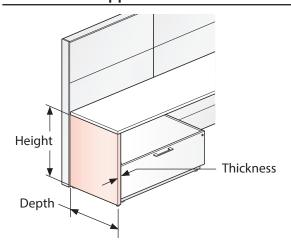


#### NOMINAL VS. (ACTUAL) DIMENSIONS

DEPTH (A) Proud Finished Back	DEPTH (S) Inset Unfinished Back	WIDTH
18" = (17.68")	18" = (16.93")	30" = (30.1")
		36" = (36.1")
		42" = (42.1")
		48" = (48.1")
		54" = (54.1")
24" = (23.68")	24" = (22.93")	30" = (30.1")
		36" = (36.1")
		42" = (42.1")
		48" = (48.1")
		54" = (54.1")
36" = (35.36")	36" = (33.86")	30" = (30.1")
		36" = (36.1")
		42" = (42.1")
		48" = (48.1")
		54" = (54.1")
48" = (47.36")	48" = (45.86")	30" = (30.1")
		36" = (36.1")
		42" = (42.1")
		48" = (48.1")
		54" = (54.1")

# **Worksurface Supports and Bracket – Dimensions**

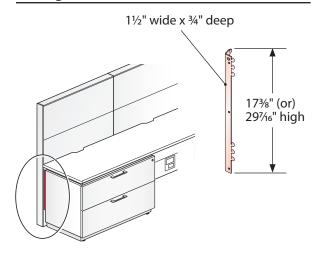
#### **Worksurface Support Panel**



#### NOMINAL VS. (ACTUAL) DIMENSIONS

HEIGHT	LOWER STORAGE ALIGNMENT	THICKNESS	DEPTH
26.5"	With No Spacer	1.5"	18" (17.68")
			24" (23.68")
			30" (29.68")
27.5"	With Spacer	1.5"	18" (17.68")
			24" (23.68")
			30" (29.68")

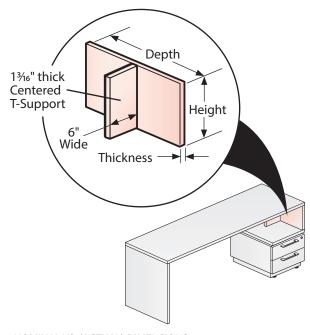
#### **Storage-to-Panel Bracket**



BZBG-0002 for two-high storage
BZBG-0003 for use with three-high

and full height storage

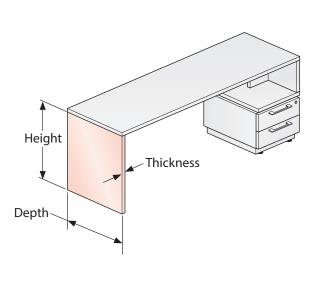
#### **One-High Worksurface Support End**



#### NOMINAL VS. (ACTUAL) DIMENSIONS

HEIGHT	LOWER STORAGE ALIGNMENT	THICKNESS	DEPTH
11"	With No Spacer	13/16"	18" (17.68")
			24" (23.68")
			30" (29.68")
			36" (35.68")
12"	With Spacer	13/16"	18" (17.68")
			24" (23.68")
			30" (29.68")
			36" (35.68")

## **Desk Height Worksurface Support End**



#### NOMINAL VS. (ACTUAL) DIMENSIONS

HEIGHT	ALIGNMENT	THICKNESS	DEPTH
26.5"	With No Spacer	1.5"	24" (23.68")
			30" (29.68")
			36" (35.68")
27.5"	With Spacer	1.5"	24" (23.68")
			30" (29.68")
			36" (35.68")

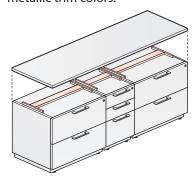
# **Planning With Spacers – Aesthetics**

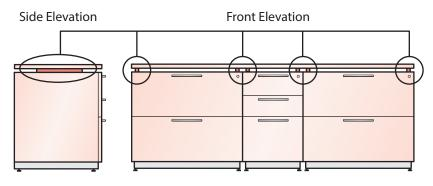
The floating and solid spacers are 1% high. Both spacer option provides the same user height storage top or worksurface above a lower storage element with spacer. While the height is the same the solid and floating spacer provide a different design detail. The aesthetic differences become apparent in a in-line storage application.

#### **Floating Spacer**

The design intent of the floating spacer is to be invisible from the front and back of the lower storage element. This creates a clean aesthetic between storage elements in an in-line application. The storage top has the appearance of floating above the lower storage elements.

 Available in standard and metallic trim colors.



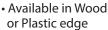


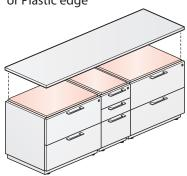
#### **Side Elevation**

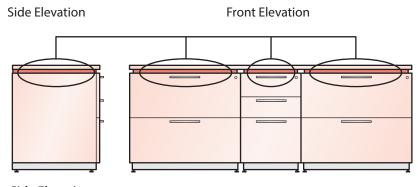
Spacer is recessed 6" from the front and back side of 18", 24" and 30" deep storage elements; this spacer creates an open space between storage element and storage top.

#### **Solid Spacer**

The design intent of the solid spacer is to be visible from all sides of the lower storage element. This creates a solid aesthetic with open spaces between each solid spacer in an in-line storage application. The solid spacer creates a weighted solid aesthetic.







#### Side Elevation

Solid Spacer is flush to the back and front of the storage and recessed %" from each side.

Note

The plinth base option creates a similar aesthetic as the solid spacer at the base of the in-line lower storage elements.



To meet multiple design needs either spacer and the no spacer option may be specified with any base/leg option.

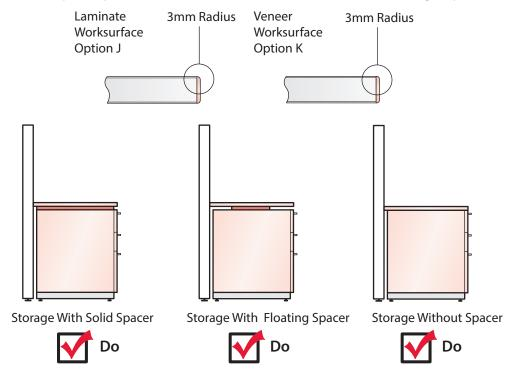
# Planning With Spacers and Adaptable Worksurface Edge Options

Lower storage elements are intended for use with Edgeband, Cascade and Knife edge Adaptable Worksurface options. The aesthetic relationship between the adaptable worksurface edge option and the lower storage spacer option determines the application feasibility.

#### **Edgeband**

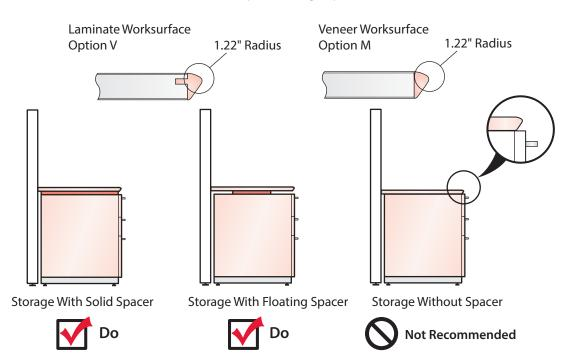
#### 1-3/16" Thick - Adaptable Worksurfaces: Edge Options

Adaptable Worksurface Edgeband option is for use with the both spacer options; solid and floating. May also be used with the no spacer option which is standard with a finished or unfinished storage top.



#### Cascade

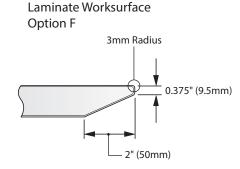
Adaptable Worksurface Cascade option is for use with the both spacer options; solid and floating. For aesthetic reasons it is not recommended for use with the no spacer storage option.

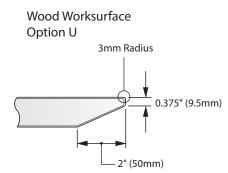


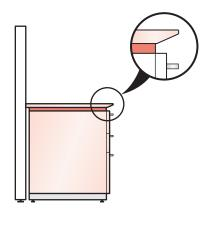
# **Planning With Spacers and Adaptable Worksurface Edge Options**

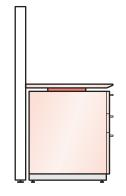
Adaptable Worksurface Knife option is for use with the floating spacer option, only. For aesthetic reasons it is not recommended for use with the solid spacer option or the no spacer option.

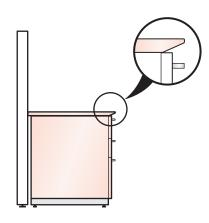
#### **Knife**











Storage With Solid Spacer











**Not Recommended** 

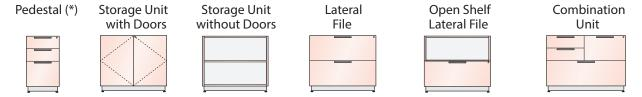


- The product relationship between the adaptable worksurface edge option and the spacer option are the same for a Compose panel or freestanding product application.
- Compose Storage is not intended for use with T-Mold worksurface edge option.
- · Compose Storage Tops are standard with Edgeband trim; 3mm on the front and back side with 1mm on the sides.

# **Planning With Individual and Common Storage Tops**

Individual / Common Storage Tops are for use with lower storage elements. Individual Storage Tops are dimensioned to accommodate a single lower storage element. Common Storage Tops are dimensioned to accommodate two side-by-side lower storage elements; 30" and/or 36" widths. Side-by-side applications may be mirrored for a double row application.

#### Lower Storage Elements For Use With An Individual/Common Storage Tops:

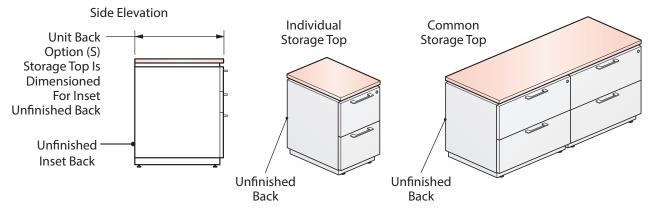


(\*) Exception: Pedestal is for use with an Individual Storage Top only; not for use with a Common Storage Top.

#### **Individual / Common Storage Top Applications**

#### **Lower Storage Elements With Unfinished Inset Back**

• Specify Storage Top option "S" for use with inset unfinished storage back.

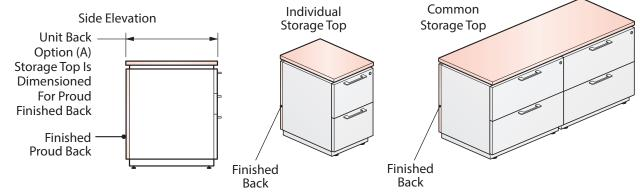


Note

For dimensional alignment between the Common Storage Top and lower storage elements all storage elements must have the same back option; standard inset unfinished back or separately specified finished back.

#### **Lower Storage Elements With Proud Finished Back**

• Specify Storage Top option "A" for use with proud finished storage back.





- All lower storage elements in a Common Storage Top application must have a spacer or all must be without spacer.
- Lower storage elements require separately specified finished backs when exposed.
- Lower storage elements do not require a counterweight when used with a Common Storage Top.
- · Counterweights are required in a single freestanding storage element with or without an Individual Storage Top:
  - Two-high; 18" deep box/box/file or file/file single pedestal (counterweight not required for 24" or 30" deep pedestal)
  - One, two or three-high lateral file or a two-high open shelf lateral file
  - Two-high; combination unit
- Storage Tops are not dimensioned for use with X or V Series storage.

## **Planning With Common Storage Tops**

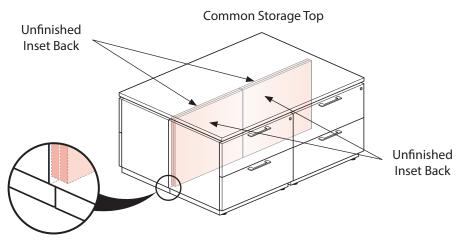
For dimensional alignment between the Common Storage Top and the lower storage elements all storage elements must have the same back option; standard inset, unfinished back or separately specified finished back.

#### Common Storage Top With Back-To-Back Lower Storage Elements

#### **Lower Storage Elements With Unfinished Inset Back**

Each lower storage element in the application below has a standard inset unfinished back.

• Specify Storage Top option "S" for use with inset unfinished storage back.



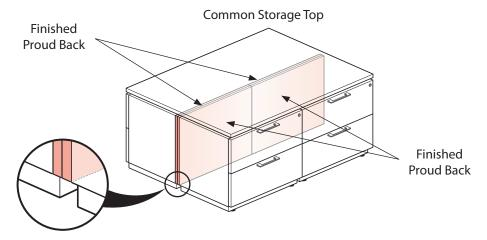
Note

For dimensional alignment between the Common Storage Top and lower storage elements all storage elements must have the same back option; standard inset unfinished back or separately specified finished back.

#### **Lower Storage Elements With Proud Finished Back**

Each lower storage element in the application below has a separately specified proud finished back.

• Specify Storage Top option "A" for use with proud finished storage back.



Note

- Finished Backs allow for ease of reconfiguration
- Use of Proud Finished Back will add 11/2" to the footprint depth of back to back lower storage.

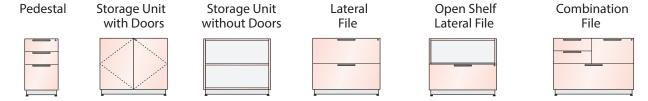


- All lower storage elements in a Common Storage Top application must have a spacer or all must be without spacer.
- Lower storage elements require separately specified finished backs when exposed.
- · Lower storage elements do not require a counterweight when used with a Common Storage Top
- Counterweights are required in a single freestanding storage element with or without an Individual Storage Top:
- -Two-high; 18" deep box/box/file or file/file single pedestal (counterweight not required for 24" or 30" deep pedestal)
- One, two or three-high lateral file or a two-high open shelf lateral file
- Two-high; combination unit
- Storage Tops are not dimensioned for use with X or V Series storage.

# **Planning With Continuous Storage Tops**

Continuous Storage Tops are for use with lower storage elements. Dimensioned to accommodate three side-by-side lower storage elements (any combination of pedestals and laterals).

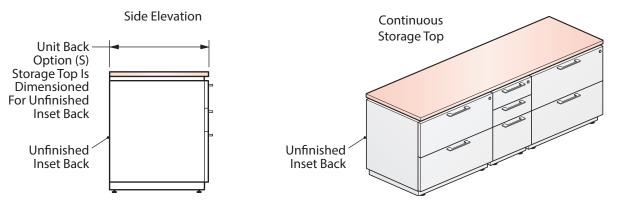
#### Lower Storage elements for use with a Continuous Storage Top



#### Continuous Storage Top With Side-By-Side Lower Storage Elements

#### Lower storage elements with Unfinished Inset Back

• Specify Storage Top option "S" for use with inset unfinished storage back.



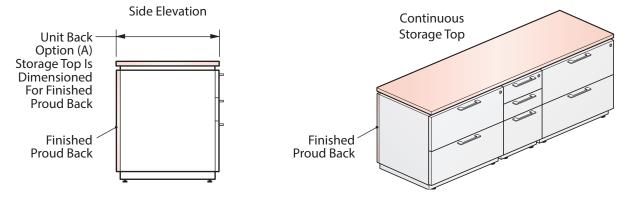
Note

For dimensional alignment in a Continuous Storage Top application:

- All lower storage elements must have the same back option; standard inset unfinished back or separately specified finished back.
- Three lower storage elements is the maximum number allowed.

#### **Lower Storage Elements With Proud Finished Back**

• Specify Storage Top option "A" for use with proud finished storage back.





- All lower storage elements in a Continuous Storage Top application must have a spacer or all must be without spacer.
- Lower storage elements require separately specified finished backs when exposed.
- Lower storage elements do not require a counterweight when used with a Continuous Storage Top
- Counterweights are required in a single freestanding storage element with or without an Individual Storage Top:
  - Two-high; 18" deep box/box/file or file/file single pedestal (counterweight not required for 24" or 30" deep pedestal)
  - One, two or three-high lateral file or a two-high open shelf lateral file
  - Two-high; combination unit
- Storage Tops are not dimensioned for use with X or V Series storage.

# Planning With Off-Modular Storage Tops / Nested Storage Application

Off-Modular Storage Tops are for use with lower storage elements. A nested storage product application allows a portion of the lower storage element to be nested beneath a perpendicular worktop. An off-Modular Storage Top spans the exposed portion of the nested storage element and the adjacent storage element(s).

Storage Unit with Doors







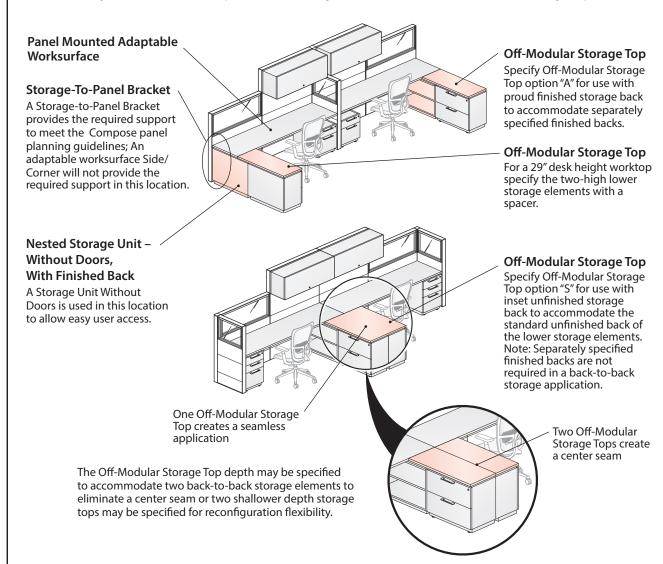
Open Shelf

Combination File



#### Lower Storage elements for use in a desk height nested storage application:

- For a 29" desk height worktop specify the two-high lower storage elements with spacers. A floating spacer is recommended for aesthetic reasons. A solid spacer may be used; the solid spacer will emphasize the vertical line between the side-by-side lower storage elements. The same spacer option must be specified for both side-by-side or back-to-back storage elements.
- Lower storage elements require separately specified finished backs when exposed.
- Lower storage elements do not require a counterweight when used with an Off-Modular Storage Top





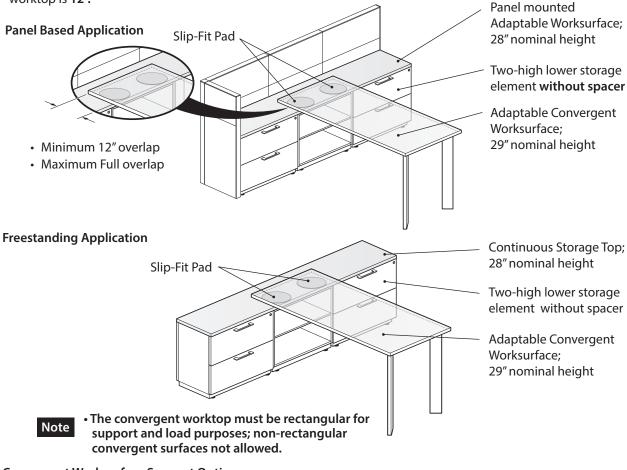
· Compose Storage Tops are standard with Edgeband trim; 3mm on the front and back side with 1mm on the sides.

# Planning With A Convergent Worksurface / Slip-Fit Application

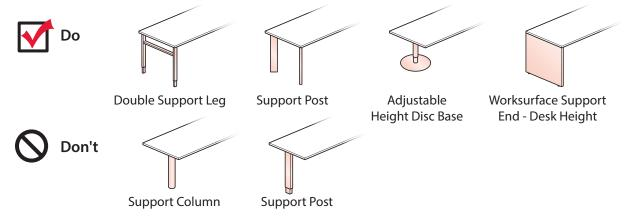
A slip-fit planning application consists of two staggered height worktops. The lower worktop is typically rectangular in shape. The higher worktop an adaptable rectangular convergent worksurface. The height difference allows one end of the convergent worksurface to slip over the lower rectangular worktop creating a slip-fit application.

#### Application Guidelines For A Standard 29" Desk Height Application

- The storage element beneath the lower worktop is specified with a standard finished or unfinished storage top; no spacer.
- The higher adaptable Convergent Worksurface requires a slip-fit pad on one end and floor support on the opposite end.
- The floor support may not be a single leg/or post for support and load purposes.
- For support and load purposes the minimum overlap between the Convergent Worksurface and the lower worktop is 12".



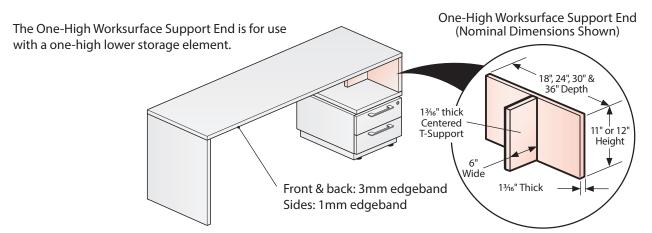
#### **Convergent Worksurface Support Options**



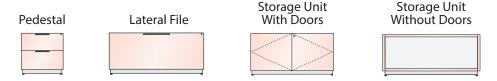
Tips

A separately specified worksurface reinforcement channel is recommended for 50" worksurface spans that are heavily loaded and/or not supported by mid-span cantilever or worksurface support panel/end.

# Planning With One-High Worksurface Support End

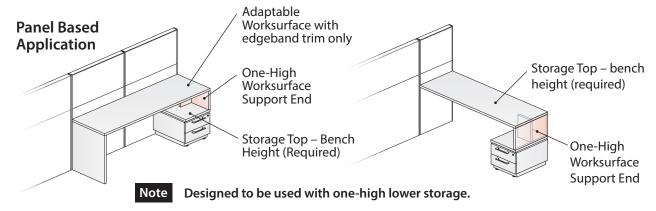


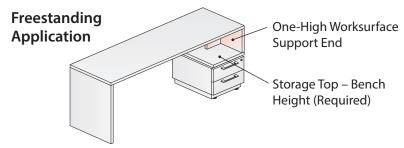
#### One-high lower storage elements for use with a One-High Worksurface Support End include:



#### **General Application Guidelines for Panel and Freestanding applications:**

- The One-High Worksurface Support End is used with a **one-high lower storage element** and a Storage Top. The separately specified storage top is required and attaches to the one-high lower storage element creating a bench height surface.
- The bottom of the One-High Worksurface Support End attaches to the bench height Storage Top.
- The top of the One-High Worksurface Support End attaches to the desk height Adaptable Worksurface with L-brackets; requires field drilling.
- The One-High Worksurface Support End is for use with Adaptable Worksurfaces with edgeband trim only for dimensional alignment.
- A spacer is optional for the one-high lower storage element.
- When used in a panel application the One-High Worksurface Support End does not attach into the Compose panel slots.
- The One-High Worksurface Support End includes attachment material/hardware.



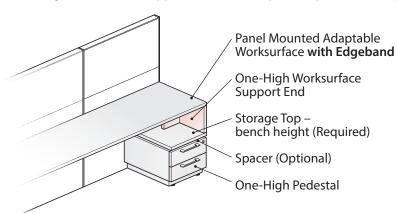


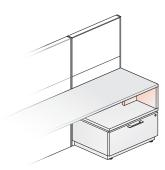
# Planning With One-High Worksurface Support End / Compose Panel Application

The One-High Worksurface Support End does not attach to the Compose panel. In an End-of-Run condition the One-High Worksurface Support End does not provide panel floor support. Refer to the Compose Panel Support and Load guidelines for required planning information.

#### **End-Of-Run Application**

One-High Worksurface Support End does not provide panel floor support.





One-High Worksurface Support End may also be used with a onehigh lateral file and/or a storage unit with or without doors.

The One-High Worksurface Support End is available in two heights; 11" and 12" high. **Planning models shown below:** 

- For a 29" desk height worksurface application the one-high lower storage element requires a separately specified Storage Top above the lower storage element:
  - Specify 11" high One-High WS Support End for lower storage element with a spacer
  - Specify 12" high One-High WS Support End for lower storage element with a finished or unfinished top (no spacer)
- For a 28" desk height worksurface application the one-high lower storage element requires a separately specified Storage Top above the lower storage element:
  - Specify 11" high One-High WS Support End and lower storage element with a finished or unfinished top (no spacer)

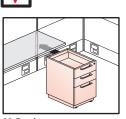


- One-High Worksurface Support End does not attach into the Compose panel frame mounting slots.
- The Adaptable Worksurface Side/Corner Bracket is not for use with the bench height storage top or the desk height adaptable worksurface in a One-High Worksurface Support End application.
- Lower storage element does not require a counterweight when used with One-high Worksurface Support End.
- Storage Tops are standard with edgeband, only.

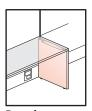
#### **Compose Panel Floor Support**

Compose Storage One-High Worksurface Support End does not provide panel floor support. Refer to the Compose Panel Support and Load Guidelines for application details for balanced and unbalanced panel conditions.

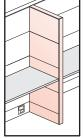
#### **Group A: Panel Floor Support**



X Series Attached Pedestal with Pedestal-to-Panel Bracket



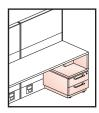
Panel



**Return Panel** 



Does not provide panel floor support



One-High worksurface Support End does not provide panel floor support.



The One-High Worksurface Support End is not for use with X or V Series storage.

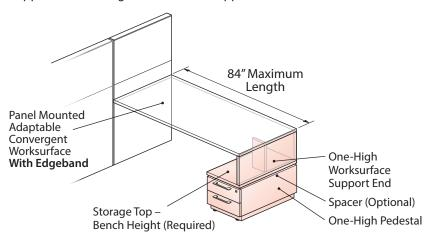
# Planning With One-High Worksurface Support End / Compose Panel Application

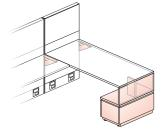
The One-High Worksurface Support End used in a convergent worksurface application provides **Group B Panel Floor Support**. Refer to the Compose Panel Support and Load guidelines for planning information.

•The convergent worksurface may not exceed the maximum length of 84".

### **Convergent Worksurface Application**

• One-High Worksurface Support End provides panel floor support in a convergent worksurface application.





One-High Worksurface Support End may also be used with a onehigh lateral file and/or a storage unit with or without doors.



Length: 16", 24", 32", 39", 47" and 54"

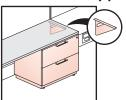
# Reinforcement Channel

Separately specified worksurface reinforcement channels provide additional support for worksurfaces with 50" (1270mm) spans that are heavily loaded and not supported by mid-span cantilevers or worksurface support panels.

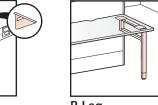
# The One-High Worksurface Support End is available in two heights; 11" and 12" high Planning models shown below:

- For a 29" desk height worksurface application the one-high lower storage element requires a separately specified storage top:
- Specify 11" High One-High WS Support End for lower storage element with a spacer.
- Specify 12" High One-High WS Support End for lower storage element with a finished or unfinished top (no spacer)
- For a 28" desk height worksurface application the one-high lower storage element requires a separately specified Storage Top:
- Specify 11" high One-High WS Support End and lower storage element with a finished or unfinished top (no spacer)

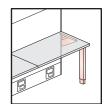
## Compose Panel System – Group B Panel Floor Support



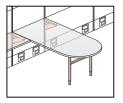
X Series Attached Lateral File with Cantilever



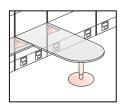
P-Leg



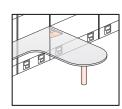
Support Post With Cantilever



Double Support Leg With Cantilevers

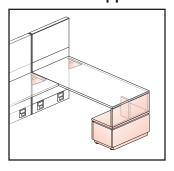


Adjustable Height Disc Base with Cantilevers



Adjustable Height Disc Support Column

# New Option For Group B - Panel Floor Support



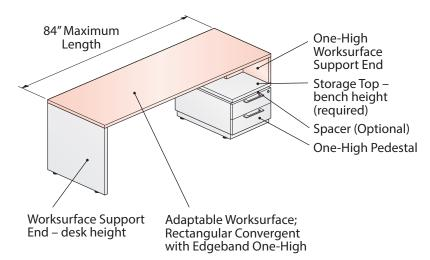
One-High Worksurface Support End with Compose Storage Element and Cantilevers



The One-High Worksurface Support End is not for use with X or V Series storage.

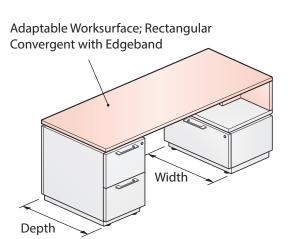
# Planning with One-High Worksurface Support End / Freestanding Application

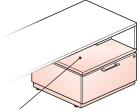
The One-High Worksurface Support End may be used in a freestanding application. The convergent worksurface may not exceed the maximum length of 84".





- One-high lower storage element requires a separately specified finished back when exposed.
- Lower storage element does not require a counterweight when used with One-high Worksurface Support End.
- Storage Tops are standard with edgeband only.





Storage Top – bench height (required)

One-High Worksurface Support End may also be used with a onehigh lateral file and/or a storage unit with or without doors.



Length: 16", 24", 32", 39", 47" and 54"

#### **Reinforcement Channel**

Separately specified worksurface reinforcement channels provide additional support for worksurfaces with 50" (1270mm) spans that are heavily loaded and not supported by mid-span cantilevers or worksurface support panels.

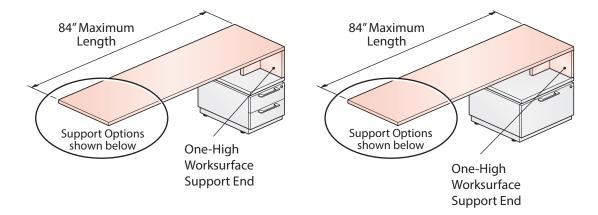
Two storage elements may be used to support an Adaptable Convergent Worksurface with edgeband trim. Both storage units may have the same nominal width / or depth (or) one storage unit's nominal depth may be the same as the other storage unit's nominal width.



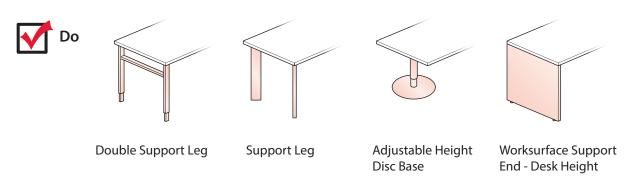
- The One-High Worksurface Support End is available in two heights: 11" and 12" high.
  - See below for planning models:
- For a 29" desk height worksurface application the one-high lower storage element requires a separately specified Storage Top for use above the lower storage element:
  - Specify 11"high One-High WS Support End for lower storage element with a spacer
  - Specify 12" high One-High WS Support End for lower storage element with a finished or unfinished top (no spacer)
- For a 28" desk height worksurface application / one-high lower storage element requires a separately specified Storage Top for use above the lower storage element:
  - Specify 11" high One-High WS Support End and lower storage element with a finished or unfinished top (no spacer)

# Planning With One-High Worksurface Support End / Freestanding Application

A One-High Worksurface Support End supports one end of the Adaptable Convergent Worksurface (with edge band trim), the opposite end may be supported by any of the support options shown below.

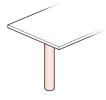


#### **Support Options**





# Don't Not for use in a freestanding application



Support Column



The One-High Worksurface Support End is available in two heights: 11" and 12" high.

- See below for planning models:
- For a 29" desk height worksurface application the one-high lower storage element requires a separately specified Storage Top above the lower storage element:
  - Specify 11"high One-High WS Support End for lower storage element with a spacer
  - Specify 12" high One-High WS Support End for lower storage element with a finished or unfinished top (no spacer)
- For a 28" desk height worksurface application / one-high lower storage element requires a separately specified Storage Top above the lower storage element:
  - Specify 11" high One-High WS Support End and lower storage element with a finished or unfinished top (no spacer)

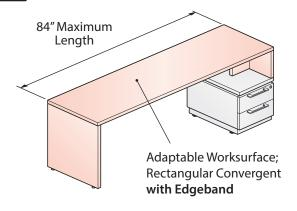
# Planning With One-High Worksurface Support End

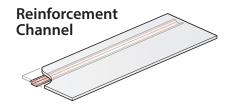
The One-High Worksurface Support End is for use with rectilinear worksurface shapes, only. It is not for use with non-rectilinear worksurface shapes such as the Bent, all corner worksurfaces including 90 degree Wrap-Around Extended, Corner 90 degree Wrap-Around Transitional for support and load reasons in freestanding applications.



Do

The One-High Worksurface Support End is for use with rectilinear worksurface shapes, only.



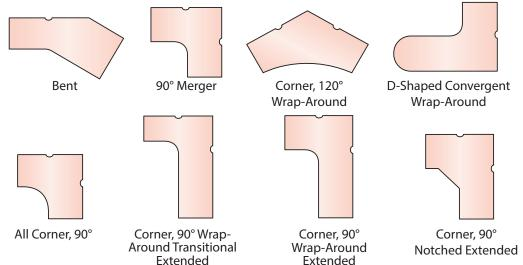


Length: 16", 24", 32", 39", 47" and 54"

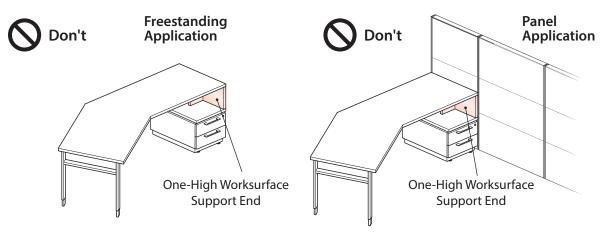
Separately specified worksurface reinforcement channels provide additional support for worksurfaces with 50" (1270mm) spans that are heavily loaded and not supported by mid-span cantilevers or worksurface support panels.



Non-rectilinear worksurfaces are not for use in a One-High Worksurface Support End freestanding applications.



#### **Non-Rectilinear Worksurface Application**

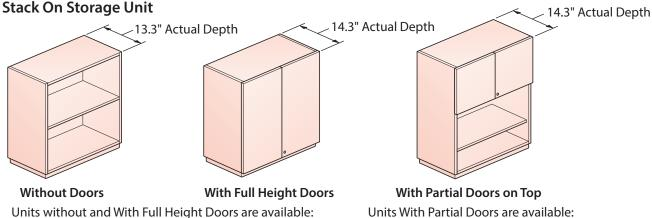


Note

One-High Worksurface Support End does not provide panel support. Compose panel attachment brackets do not work in conjunction with the One-High Worksurface Support End.

# **Planning With Stack-On Storage Units**

Stack-On Storage Units provide vertical upper storage. May be used in a panel or non-panel based application. Available 30" and 36" wide and are standard with an unfinished inset back.

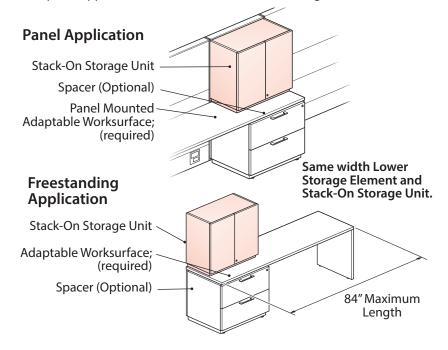


19", 27", 31", 35", 39", 43", 47", 55" high

Units With Partial Doors are available: 35", 43", 47", 55" high

#### **Application Guidelines for Stack-On Storage Units**

- Stack-On Storage Units are for use with one-high, one and one-half high and two-high lower storage elements. Not for use with three-high lower storage elements.
- A Lower Storage element provides foundation support for the Stack-On Storage Unit. Lower storage width must be the same or greater than the and Stack-On Storage Unit.
- The Stack-On Storage Unit may not be installed directly on top of the lower storage unit; requires a separately specified Storage Top or an Adaptable Worksurface.
- The Stack-On Storage Unit includes attachment material for attaching to Storage top or Adaptable Worksurface.
- A spacer is optional for the lower storage element; counterweight is not required.
- The bottom of the Stack-On Storage Unit attaches to the Storage Top or adaptable worksurface; field drilling not required.
- In a panel application the back of the Stack-On Storage Unit does not attach to the Compose panel.



#### **Reinforcement Channel**



Length: 16", 24", 32", 39", 47" and 54"

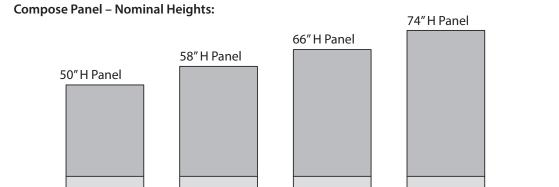
Separately specified worksurface reinforcement channels provide additional support for worksurfaces with 50" (1270mm) spans that are heavily loaded and not supported by midspan cantilevers or worksurface support panels.



- The Stack-On Storage Unit is standard with an unfinished inset back. Optional finished back must be specified separately if required for aesthetic reasons. Finished Back adds ¾" to depth of unit.
- Stack-On Storage Units are not dimensioned for use with X or V Series storage.
  - In a panel mounted application the depth of the lower storage element may be a maximum 6" shallower than the of the adaptable worksurface depth.

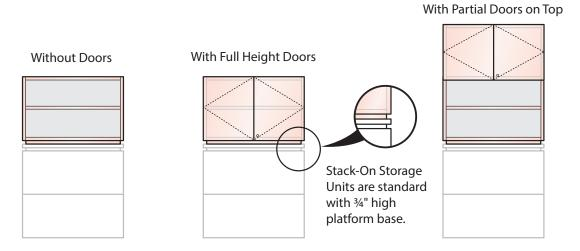
# **Planning With Stack-On Storage Units**

Stack-On Storage Unit heights are designed to compliment select Compose panel heights. Applicable panel heights include 50", 58", 66" and 74".



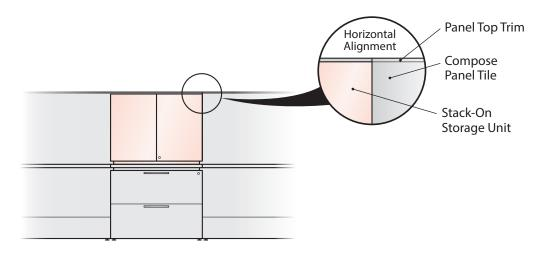
#### **Stack On Storage Units**

Stack-On Storage Unit is standard with platform base; not height adjustable.



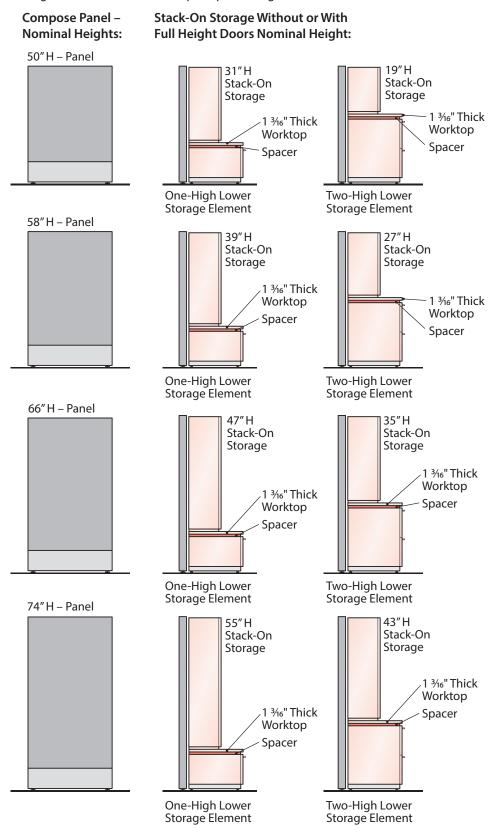
#### **Horizontal Alignment**

Positioning the Stack-On Storage Unit with the recommended one- or two-high lower storage element allows for horizontal alignment between the Compose panel and the Stack-On Storage Unit.



# Planning With Stack-On Storage Unit – With or Without Full Height Doors

See below for Stack-On Storage Unit heights with the recommended one- or two-high lower storage element for horizontal alignment between the Compose panel height.

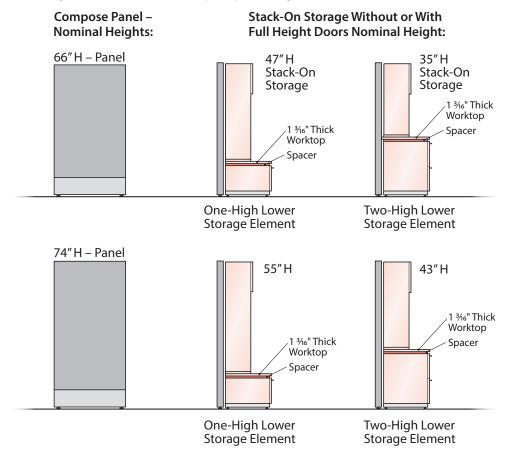


Note

 One and One-Half High Lower Storage used with Stack-On Upper Storage will not align with Compose Panel heights.

# Planning With Stack-On Storage Unit – With Partial Doors on Top

See below for Stack-On Storage Unit heights with the recommended one- or two-high lower storage element for horizontal alignment between the Compose panel height.



Note

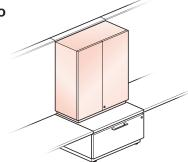
<sup>•</sup> One and One-Half High Lower Storage used with Stack-On Upper Storage will not align with Compose Panel heights.

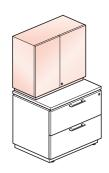
# **Planning With Stack-On Storage Units**

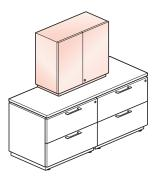
See below for examples of acceptable and unacceptable Stack-On Storage Unit applications.



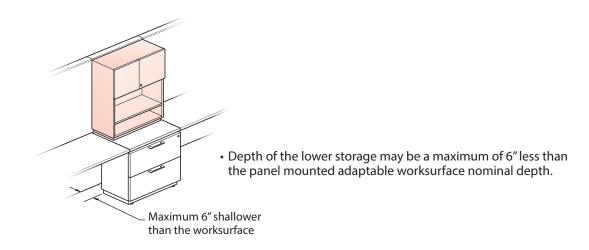
Do

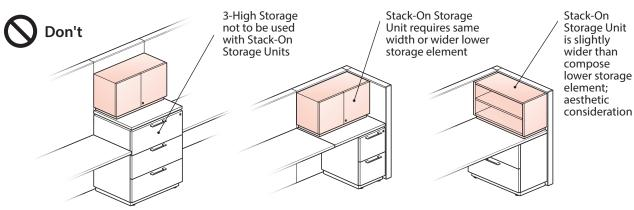






- Stack-On Storage Units are for use with one-high, one and one-half high or two-high lower storage elements.
- Lower storage element must be the same width or wider than as the Stack-On Storage Unit.





- Stack-On Storage Unit is not for use on three-high lower storage element.
- Width of Stack-On Storage Unit exceeds width of Lower Storage Unit.
- Lateral Storage dimensional logic does not match dimensional logic of worksurface.



 One and One-Half High Lower Storage used with Stack-On Upper Storage will not align with Compose Panel heights.



- Stack-On Storage Units are not dimensioned for use with X or V Series storage.
- In a panel mounted application the depth of the lower storage element may be a maximum 6" shallower than the of the adaptable worksurface depth.

# Planning With Worksurface Support Brackets In A Panel Application

Worksurface support must be separately specified in a Compose Storage application. Refer to the adaptable worksurface and Compose panel planning guidelines for required support. Exception to this rule is the Compose Pedestal-to-Panel bracket which is not for use with Compose Storage elements.

#### Lower Storage elements for use with adaptable worksurface support brackets:

**Pedestal** 



Storage Unit with Doors



Storage Unit without Doors



Open Shelf Lateral File

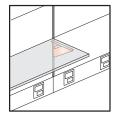






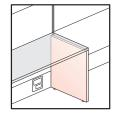


Use Adaptable support brackets in a Compose Storage application. Refer to the worksurface planning section in the Compose Specification Guide for application guidelines.



#### **Standard Cantilever Bracket**

- · Right, left or pair
- 16" depth for use on 18", 24" and 30" depth worksurfaces



#### **Worksurface Support Panel**

- 11/2" thick
- Non-handed
- Right, left or shared applications
- Provides full support for one end of equal depth worksurfaces (may specify 6" shorter than worksurface depth)
- Specify for applications with overhead storage and worksurfaces
- · Specify to match worksurface edge option
- Height adjustment of 2½" (29"-311/2")



#### Standard Link Cantilever Bracket

- Right, left or pair
- Includes Cantilever(s) and Angle Bracket(s) for use on Conference End and Key End worksurfaces



#### Side/Corner Bracket

- · Attached into front or back of worksurface
- Right or left

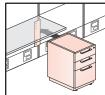
## Side Bracket for Knife Edge

- Attached to front of worksurface
- · Right or left



Don't

The pedestal-to-Panel Bracket is not for use with Compose Storage elements.

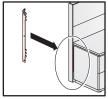


**Pedestal -To-Panel Bracket** 



Do

Use the Storage-to-Panel Bracket with 2-high, 3-high or full height Storage elements.



#### Storage-to-Panel Bracket

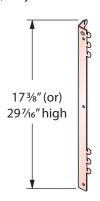
Note • Not for use with one-high one and one-half high lower storage elements.

The Storage-to-Panel Bracket is available in two heights; 17 %" or 29%" high x 1%" wide, x 3%" deep. The 17-3%" height is for use with a two-high lower storage element and the 29%" height is for use with a three-high lower storage element and/or full height storage. The separately specified bracket is for use with Compose Storage and Compose Full Panel Frames, only. Available in standard and metallic paint colors.

**BZBG-0002** for two-high storage

#### BZBG-0003

for use with three-high and full height storage

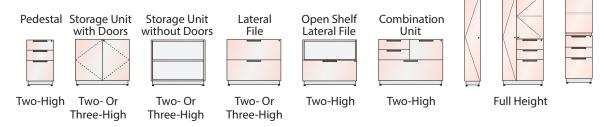


Note

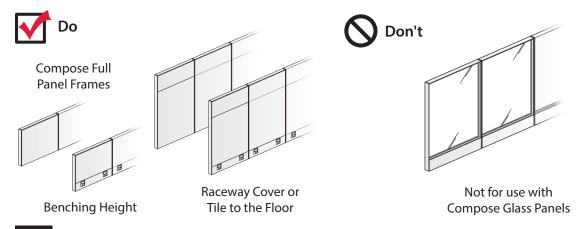
- Bracket is non-handed for maximum flexibility.
- For use with standard unfinished inset storage back or a separate specified finished back.
- Not for use with one-high or one and one-half lower storage.

#### Compose Storage elements for use with a Storage-to-Panel Bracket:

Wardrobe and Personal Storage Towers

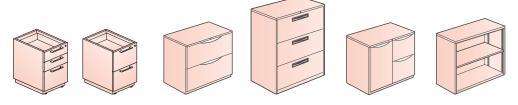


The Storage-to-Panel Bracket is for use with a Compose Full Panel Frame. It is not for use with Compose Glass Panels, X or V Series Storage including X Series Active Storage.



• The 297/16" high bracket (BZBG-0003) is not for use with Compose Benching height panel.

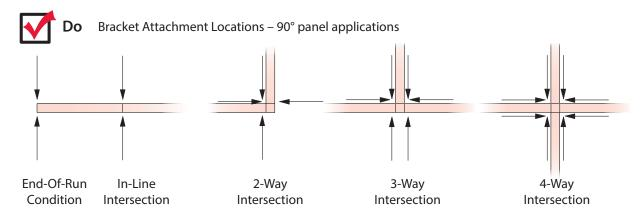




#### **General Application Guidelines:**

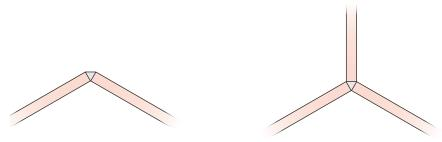
- The Storage-to-Panel Bracket is used with two-high, three-high, and full height storage elements to provide Group A Panel Floor Support.
- The Storage-to-Panel Bracket is field drilled into the back of the storage element and attaches into the component mounting slots of the Compose full panel frame; Compose panel may have base raceway or tile to the floor.
- Designed for use with Adaptable worksurfaces with edgeband or cascade trim; not for use with T-mold or Knife edge worksurfaces.
- Adaptable Worksurface and the lower storage element must be the same nominal depth when back of storage is parallel to the Compose panel.
- For use with all leg/base options; chamfer leg, plinth or side panel base.
- For use with all spacer options: floating spacer, solid spacer or no spacer.
- Flexible design allows the bracket to be used with lower storage standard inset unfinished back or a separately specified finished back.
- Non-handed design allows for left- or right-hand installation.
- The Storage-to-Panel Bracket includes attachment hardware.

#### Storage-to-Panel Bracket - Panel Attachment Locations



Storage-to-Panel Bracket must align with the mounting slots in the Compose full panel frame. For use in 90 degree panel intersections.





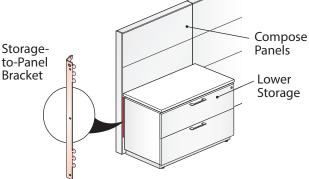


Storage-to-Panel Bracket is not for use with Compose Storage one-high or one and one-half high storage elements or X and V Series Storage inclusive of the X Series Active Storage.

#### Storage-to-Panel Bracket / Height Relationships

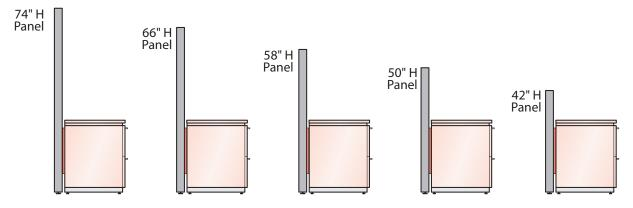
#### **General Application Guidelines:**

The Storage-to-Panel Bracket is always installed above the base raceway location within the Compose full panel frame for all storage applications; two-high, three-high, and full height storage elements. The bracket is available in standard and metallic paint colors.



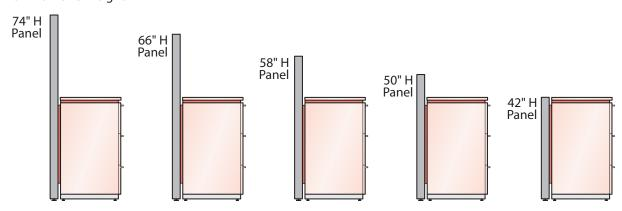
#### **Two-High Storage**

#### Nominal Panel Height



#### **Three-High Storage**

#### Nominal Panel Height



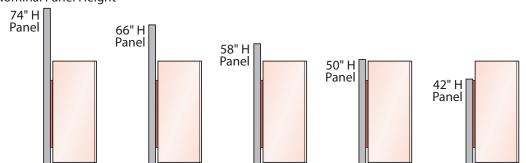
Note

• The Storage-to-Panel Bracket is not for use with one-high or one and one-half high lower storage elements.

#### Storage-to-Panel Bracket / Height Relationships

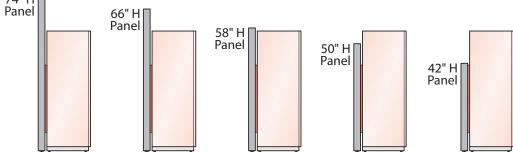
• Compose Panels & Full Height Storage

#### **49" High Wardrobe** Nominal Panel Height

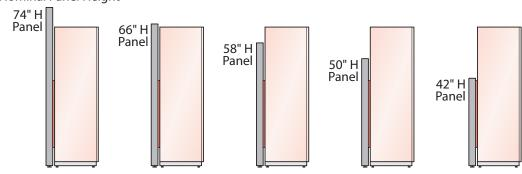


#### **57" High Wardrobe** Nominal Panel Height

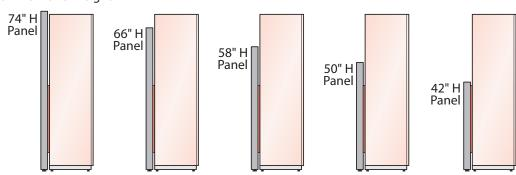




#### **65" High Wardrobe** Nominal Panel Height



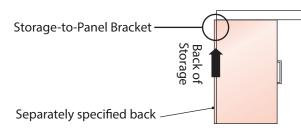
#### 73" High Wardrobe Nominal Panel Height



# Storage-to-Panel Bracket / Lower Storage Orientation — Back of Storage Element — Attachment Location

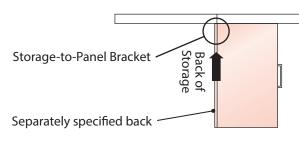
#### **End-of- Run Panel Application**

Storage perpendicular to Compose Panel



 In this application a separately specified back is needed for aesthetics. In a panel to storage back attachment location, the separately specified back will exceed the end-of-run panel trim.

#### **In-line Panel Application**

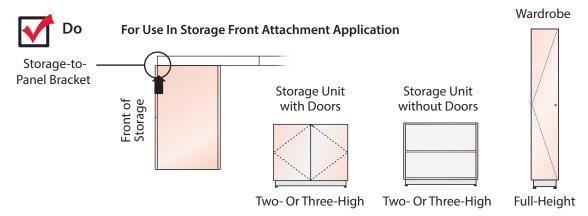


- The separately specified back will add an additional 34" to the depth of the storage element plan accordingly when located in an in-line or panel intersection application.
- The Storage-to-Panel Bracket is for use with the standard inset unfinished back or a separately specified back.

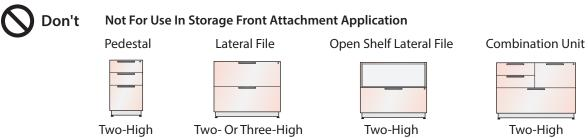
#### Front of Storage Element - Attachment Location

Due to the location of the internal locking mechanism in storage elements with drawers, only the Storage Unit and the Wardrobe are for use in a storage front attachment in all panel application.

#### **End-of- Run Panel Application**



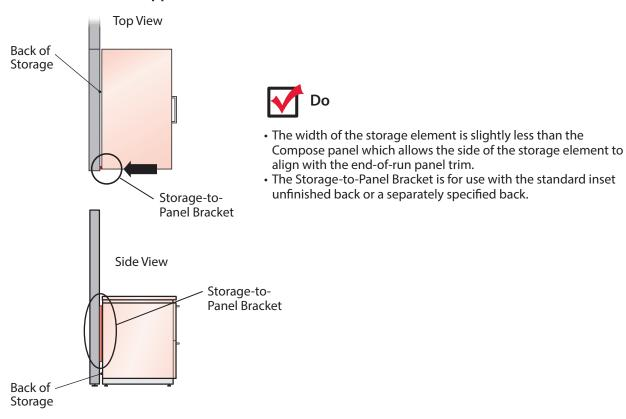
The storage elements shown below are standard with lock; not for use in a storage front to panel attachment location.

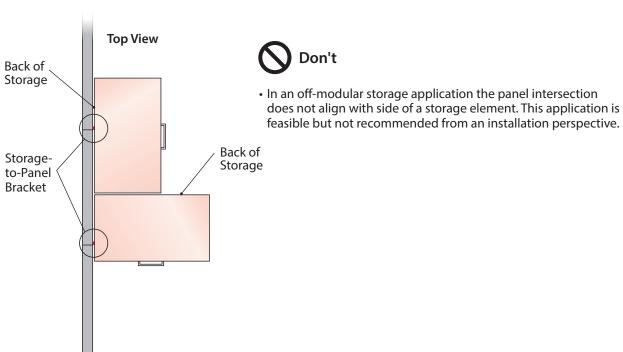


Storage-to-Panel Bracket is not for use with one-high an one and one-half high storage element or X and V Series Storage inclusive of the X Series Active Storage.

Storage-to-Panel Bracket / Lower Storage Orientation Back of Storage Element - Attachment Location

#### **End-of- Run Panel Application**







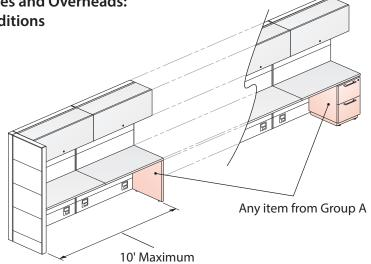
Storage-to-Panel Bracket is not for use with Compose Storage one-high and one and one-half high storage elements or X and V Series Storage inclusive of the X Series Active Storage.

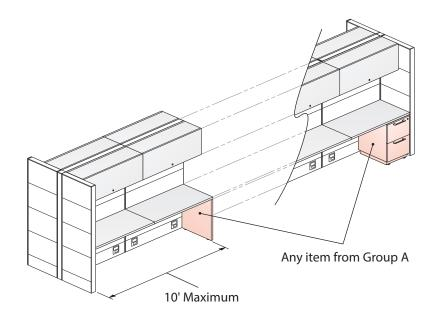
Refer to the Compose Support and Load guidelines for system planning when designing with the Storage-to-Panel Bracket.

#### **Compose Support and Load Guidelines**

Panel Support with Worksurfaces and Overheads: Balanced and Unbalanced Conditions

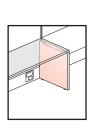
- Configurations below require full frame with tiles. If stack frames are used on panel spine, full-height return panels must be used every 10 feet.
- Unbalanced application of overheads require a full-height return panel on one end.
- Return panel height must be equal to spine height.
- Return panel depth must be equal to or greater than worksurface depth.



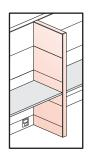


- Return panels are required on one end.
- 24" maximum return panel height difference.
- Return panel depth must be equal to or greater than worksurface depth.

#### **Existing** Group A: Panel Floor Support

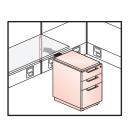


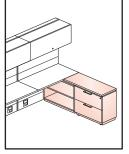
Worksurface Support Panel



Return Panel

Storage-to-Panel Bracket provides Group A: Panel Floor Support

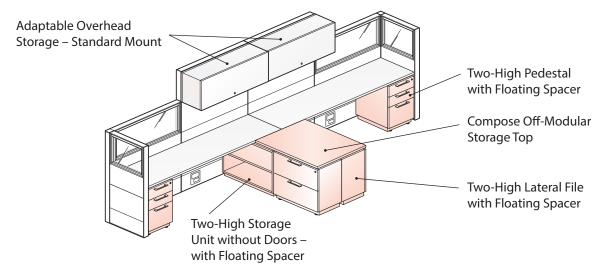




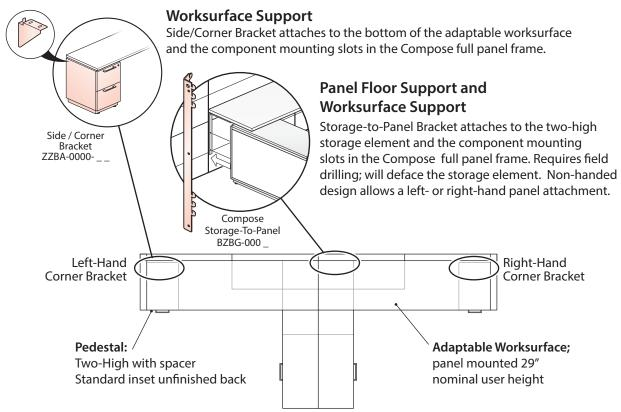
Compose Storage two-high, three-high or full height storage with Storage-to-Panel Bracket; BZBG-000(2 or 3)

# Planning With Worksurface Support Brackets In A Panel Application

All lower storage in the application below is Compose Storage. See below for lower storage bracket application.



Two-High lower storage element may be attached to the Compose panel with a Side/Corner bracket. The Side/Corner bracket is for use with the solid or floating spacer, and the no spacer lower storage option.





#### **Group A Panel Floor Support**

The Storage-to-Panel bracket provides Group A Panel Floor Support. Refer to the Compose Panel Support and Load Guidelines for application details for balanced and unbalanced panel conditions.

The Storage-to-Panel bracket is only for use with Compose Storage two-high, three-high and full height storage. Not for use with One-High, One and One-Half High Compose Storage, and X and V Series Storage including Active Storage.

Tips

Storage-to-Panel Bracket is not for use with Adaptable worksurface T-Mold or Knife edge.

## **Technical Specifications**

#### **Pedestals**

Pedestals are available in box/box, box/file, box/box/file, and file/file configurations. Top, sides and bottom are constructed of 11/6" (17.4mm) wood composite material with wood veneer surface. Inset back is constructed of 11/6" (17.4mm) wood composite material and not intended to be visible. Optional finished back is 11/6" (17.4mm) board with veneer or laminate surface is field assembled to the back of the laterals giving a finished appearance. All drawer slides are full extension. Attached Pedestal is attached to surface with threaded mechanical fasteners. Pedestals have the option of a solid spacer made from a wood composite core, or a 1.18" (29.9mm) metal floating spacer constructed from 14 gauge steel. There is also a no spacer option where top of pedestal can be finished, or unfinished.

Pedestal fronts have the option of an Aluminum J-pull or a wood finger pull. They are also available with a variety of pulls for blending into any office environment.

Pedestals can be specified with a Plinth Base with adjustable glides giving 1" (25.4mm) of vertical adjustment, cast aluminum Chamfer Leg allowing 1" (25.4mm) of adjustment, or Side Panel Base with glides allowing 2" (50.8mm) of adjustment. Counterweights are an option, when specified, counterweight is factory installed.

Mobile Pedestals come in the same drawer configuration as pedestals, with the exception of the one-high box/ box configuration, and come standard with a finished back.

#### **Lateral Files**

Compose Storage Lateral Files are offered in one, one and one-half, two or three high units. All slides for drawers are full extension with integrated cable interlock to allow one drawer opening at a time. Top, sides, and bottoms are constructed of 11/4" (17.4mm) wood composite board with wood or laminate surface. Inset back is constructed of 11/16" wood composite board. Units are assembled with dowels and adhesive manufacturing process. Optional finished back is 11/4" (17.4mm) board with veneer or laminate surface is field assembled to the back of the laterals giving a finished appearance.

Lateral files have the option of a solid spacer 1.18" (29.9mm) thick made from a wood composite core with plastic edge banding, or a 1.18" (29.9mm) metal floating spacer constructed from 20 gauge steel, or a finished top.

All units can be specified with a Plinth Base with adjustable glides giving 1" (25.4mm) of vertical adjustment, cast aluminum Chamfer Leg allowing 1" (25.4mm) of adjustment, or Side Panel Base with glides allowing 2" (50.8mm) of adjustment.

Counterweights are an option. When specified, counterweight is factory installed.

Lateral fronts have the option of an aluminum J-Pull, or Wood Finger Pull, they are also available with a variety of pulls for blending into any office environment.

#### Combination Unit

Combination units are available in two high only. They are available in 36" (914mm) wide, with the bottom drawer being a standard 12" (304.8mm) lateral drawer. The upper section can be open, or box/box, with a file drawer next to it. They are available in left and right configurations. The units are constructed of 11/16" (17.4mm) wood composite material and are bonded together with a glue and dowel construction. The inset back is 11/16" (17.4mm) and painted black. When back of unit is visible, an optional 11/16" (17.4mm) thick board with veneer or laminate surface can be specified and field installed. The top can be finished or unfinished, and also available with a solid wood composite spacer, or a 1.18" (29.9mm) tall 14 gauge metal floating spacer.

Drawer fronts can be specified with an aluminium J pull, or a wood finger pull. They are also available with a variety of pulls for blending into any office environment.

Unit can be ordered with or without a counterweight. Counterweight is factory installed when specified.

All units can be specified with a Plinth Base with adjustable glides giving 1" (25.4mm) of vertical adjustment, cast aluminum Chamfer Leg allowing 1" (25.4mm) of adjustment, or Side Panel Base with glides allowing 2" (50.8mm) of adjustment.

#### Storage Tops

Storage Tops are available in individual, common, or continuous tops that allow up to three units side by side. Tops are 13%" (30.2mm) thick and are made with a wood composite core. Standard core: Engineered composite panel made with 100% recycled and/or recovered wood fiber bonded with resin. Worksurfaces with this core are compliant with GREENGUARD and BIFMA Standards for Low Emitting Products.

Laminate storage tops are balanced construction with a high pressure plastic laminate on the top, and an equal dimensioned backer on the bottom and available with the following plastic edges:

- · Laminate surface with 3mm edgeband on the front and back edge; 1mm edgeband on the sides.
- · Wood veneer surface with 3mm edgeband on front and back edge: 1mm edgeband on sides. Ships with attachment hardware to attach to lower storage units.

# **Technical Specifications**

#### Storage Units with Doors

Top, sides, and bottoms are constructed of 11/6" (17.4mm) wood composite material with wood or laminate surface. Inset back is constructed of 11/6" (17.4mm) wood substrate. Units are assembled with dowels and adhesive manufacturing process. When finished back is specified, 11/6" (17.4mm) board with veneer or laminate surface is field assembled to the back of the laterals giving a finished appearance.

Units with doors have touch latches and can be locking or units can be specified with a solid 1.18" (29.9mm) spacer, or a 20 gauge metal floating spacer to which separate top is attached. There is also a no spacer option where the top can be finished, or unfinished.

All units can be specified with a Plinth Base with adjustable glides giving 1" (25.4mm) of vertical adjustment, cast aluminum Chamfer Leg allowing 1" (25.4mm) of adjustment, or Side Panel Base with glides allowing 2" (50.8mm) of adjustment. Units are available in 30" (609mm) and 36" (762mm) wide and can be specified, one, two, or three high. Doors come standard with full adjustable hinges.

#### Personal Storage Towers

Personal Storage Towers are available with a side bookcase, or a wardrobe. Both units are offered with an option of a Box/Box/file or File/File configuration for the lower pedestal section. Six drawer pull options are available. Units are constructed with dowels and adhesive. Box drawer includes one plastic pencil tray, and the second box drawer includes a plastic drawer divider. File drawer includes integrated file hanging system for front to back filing. Drawer construction is available in English dovetailed Baltic Birch, or black miterfold interior. All drawers have full extension slides. Design and construction of units utilize a 11/16" (17.4 mm) wood composite board with Veneer or laminate surface. All units with side bookcase come standard with finished backs. Units with wardrobe have separately specified optional backs when required for planning. Lock core is standard in all units and available in black or chrome.

For the Personal Storage Tower with Side Bookcase, an inset solid spacer is used between the lower section and upper bookcase using a 13/16" (30mm) wood composite core with wood or plastic edge banding.

All units can be specified with a Plinth Base with adjustable glides giving 1" (25.4mm) of vertical adjustment, cast aluminum Chamfer Leg allowing 1" (25.4mm) of adjustment, or Side Panel Base with glides allowing 2" (50.8mm) of adjustment.

Units are available in three depths, four heights, and ship complete with one or two adjustable shelves depending on height specified for side bookcase and wardrobe with storage. Wardrobe storage units 18" (457mm) deep ship with stainless steel coat hook and one fixed shelf, 24" (609mm) and 30" (762mm) deep units ship with chrome coat rod and one fixed shelf.

#### Wardrobes

Wardrobes are offered in multiple heights, in three depths, and two widths. Unit ships complete, minus the assembly of the field installed adjustable glides on bottom on units. All units can be specified with a Plinth Base with adjustable glides giving 1" (25.4mm) of vertical adjustment, cast aluminum Chamfer Leg allowing 1" (25.4mm) of adjustment, or Side Panel Base with glides allowing 2" (50.8mm) of adjustment.

Units are constructed of 11/6" (17.4 mm) wood composite board with wood or laminate surface. Units are assembled with a dowel and adhesive manufacturing process for structural integrity and consistency. Optional finished back is 11/6" (17.4 mm) board with veneer surface, and are field assembled to the back of the Wardrobes giving a finished appearance when back is in exposed application.

Wardrobe interior fixed shelf matches case veneer, and is included when 73" (1854mm) tall unit is specified.

Wood cases are standard with unfinished inset backs, inset top and utilize a touch latch door. Units are available with or without locks, in Chrome or Black and utilize Haworth's standard lock plug with Master Key option. Wardrobes 18" (457mm) in depth include coat hook, 24" (609mm) and 30" (762mm) deep units include one fixed coat rod.

#### Stack-On Storage

Stack-On Units are available in multiple heights and come in two widths, 30" (609mm) and 36" (762mm). Units can be specified with and without doors. Doors can be full height or partial height. Doors can be specified as locking or non-locking and come standard with touch latch doors. Units are designed to work with one high and two high Compose Storage Units. They are constructed of 11/16" (17.4 mm) wood composite material with veneer or laminate surface, this includes, top, sides, bottom and finished wood or laminate back. Units are attached to lower storage by use of included adhesive strips for easy installation.

#### One-High Worksurface Support End

One-High Worksurface Support End is a T-shaped support end panel that is used with one-high storage to support a work top at standard height. It is constructed with wood composite material, with a veneer or laminate surface. It attaches to top of lower unit with included adhesive strips for easy installation. It is a non-handed design and comes in multiple depths for many applications.

This page intentionally left blank.

# **Table of Contents**

Pedestals and Accessories
Mobile Pedestals         .74           Pedestals         .76           Pedestal Cushion         .78           Pencil Tray         .78           Storage-to-Panel Bracket         .78
Lateral Files and Accessories
Lateral Files         .80           Open Shelf Lateral File         .84           Combination Unit         .86           File/Storage Cushion         .88           Storage-to-Panel Bracket         .88           Lateral File Hanging Bar         .88
Storage Tops
Individual/Common Storage Tops.89Continuous Storage Tops.90Off-Modular Storage Tops.91
Storage
Storage Unit with Doors.92Storage Unit without Doors.94Personal Storage Tower with Side Bookcase.96Personal Storage Tower with Wardrobe.100Wardrobes.104Stack-on Storage.106Finished Back.108
Worksurface Support
Worksurface Support Panel
Finishes and Fabrics
Preferred Finishes.112Legacy Finishes.113Wood Finishes.114Seating Fabrics/Color Legend.115-116
Terms of Sale
North America117-120
<b>Index</b>
Lifetime Product Warranty Inside Back Cover

# **Mobile Pedestals**



BZMA-CLN



BZMJ-CLN

BZMA-GLN





### **Features**

- · Mobile Pedestals include:
  - -Drawer pull options.
  - -Exposed caster base or side panel base with casters options.
  - -Wood English dovetailed Baltic Birch or black miterfold drawer interiors.
- · Available on:
  - -Laminate case with back and laminate drawer fronts. Laminate case edgeband matches laminate drawer front edgeband.
  - -Wood case standard with finished case, back and wood drawer fronts. Wood drawer front edge banding matches wood drawer fronts.
- Box drawers include one black plastic divider each.
- One black plastic pencil tray included with Box/File or Box/Box/File pedestal.
- File drawer includes integrated file hanging system for letter front-to-back filing.
- · All drawers have full extension slides.
- Standard with lock; lock plugs available in chrome or black.
- · For lock options, refer to Lock Program Price List.
- · Drawer Options;
  - -Black miterfold (B).
- -Wood English dovetailed Baltic Birch (W).
   Drawer Pull Options:
- - -Crescent (7), Linear (8) and Classic (9) pulls standard in Brushed Nickel finish (no specification required).
  - -Patterns (6) pull standard in Anodized Aluminum finish (no specification required).
  - -Wood Finger Pull (F) is same wood/finish specified on case (Group B only).
  - -Integrated Aluminum J-Pull (K); aluminum finger pull requires trim color.
- · Base Options:
  - -Exposed Caster Base (C); includes two front locking swivel casters and two rear non-locking swivel casters.
  - -Side Panel Base (G); includes four non-locking swivel casters; sides/front extend to floor visually hiding casters.
- · Casters are standard in black and not height adjustable.
- Standard with installed counterweight.
- Case ships partially assembled, finished back and casters field installed.

### **Specification Tips**

- Mobile pedestal back and top are finished and intended for visual exposure.
- Cushion may be separately specified; recommended for use with a box/file pedestal.
- Refer to Specification Guide for planning information.

### To Order, Specify:

1) Product number, including:

# 1 Case Options:

**LL** Laminate

WW Wood

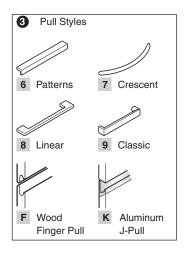
# 2 Drawer Options:

- **B** Black Miterfold
- W Wood

Box/File, add **\$83.54** list. Box/Box/File, add **\$83.54** list. File/File, add **\$83.54** list.

# Pull Options:

- 6 Patterns, add \$59.49 list per pull.
- 7 Crescent
- 8 Linear
- Classic
- Wood Finger Pull (Group B only)
- Aluminum J-Pull, add \$70.33 list
- 2) Case wood finish or laminate surface color.
- 3) Lock plug trim color.
- 4) Aluminum J-Pull trim color, if applicable.
- 5) Laminate case edge trim color, if applicable.

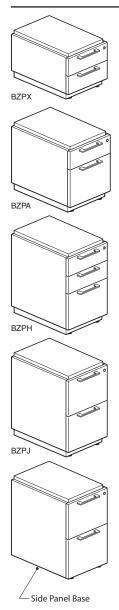


# **Mobile Pedestals**

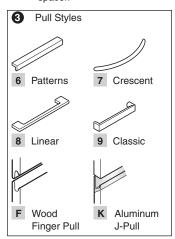
Actual Height	Actual Depth	Actual Width	Description	Pull	Number	06	<b>33</b>	Laminate A	В	Wood Group A	Group B
Exposed Caster	r Base										
20.2"(513mm)	17.68"(449mm)	15.5"(394mm)	Box/File	7,8,9	BZMA-1816	6-	CLN	\$1120.88	\$1164.40	\$1605.20	\$1656.18
				K	BZMA-1816	6-	KCLN	1261.49	1305.01	1745.81	1796.79
				F	BZMA-1816	S-WW	FCLN	N/A	N/A	N/A	1656.18
				6	BZMA-1816	6-	6CLN	1239.86	1283.38	1724.18	1775.16
20.2"(513mm)	23.68"(601mm)	15.5"(394mm)	Box/File	7,8,9	BZMA-2416	6-	CLN	\$1147.92	\$1191.44	\$1632.24	\$1683.22
				K	BZMA-2416	6-	KCLN	1288.53	1332.05	1772.85	1823.83
				F	BZMA-2416	S-WW	FCLN	N/A	N/A	N/A	1683.22
				6	BZMA-2416	6-	6CLN	1266.90	1310.42	1751.22	1802.20
26.2"(665mm)	17.68"(449mm)	15.5"(394mm)	Box/Box/File	7,8,9	BZMH-1816	6-	CLN	\$1245.54	\$1299.05	\$1781.71	\$1843.29
				K	BZMH-1816	6-	KCLN	1456.45	1509.96	1992.62	2054.20
				F	BZMH-1816	S-WW	FCLN	N/A	N/A	N/A	1843.29
				6	BZMH-1816	6-	6CLN	1424.00	1477.51	1960.17	2021.75
26.2"(665mm)	23.68"(601mm)	15.5"(394mm)	Box/Box/File	7,8,9	BZMH-2416	6-	CLN	\$1273.66	\$1327.17	\$1834.10	\$1897.14
	,	,		K	BZMH-2416	3-	KCLN	1484.57	1538.08	2045.01	2108.05
				F	BZMH-2416		FCLN	N/A	N/A	N/A	1897.14
				6	BZMH-2416	3-	6CLN	1452.12	1505.63	2012.56	2075.60
26.2"(665mm)	17.68"(449mm)	15.5"(394mm)	File/File	7,8,9	BZMJ-1816		CLN	\$1171.63	\$1219.21	\$1675.79	\$1731.03
		(55)		K	BZMJ-1816		KCLN	1312.24	1359.82	1816.40	1871.64
				F	BZMJ-1816			N/A	N/A	N/A	1731.03
-				6	BZMJ-1816		6CLN	1290.61	1338.19	1794.77	1850.01
26.2"(665mm)	23.68"(601mm)	15.5"(394mm)	File/File	7,8,9	BZMJ-2416		CLN	\$1197.00	\$1244.58	\$1724.33	\$1780.96
20.2 (00311111)	20.00 (00111111)	13.3 (33411111)	T IIC/T IIC	K	BZMJ-2416		KCLN	1337.61	1385.19	1864.94	1921.57
				F	BZMJ-2416		FCLN	N/A	N/A	N/A	1780.96
				6	BZMJ-2416		6CLN	1315.98	1363.56	1843.31	1899.94
Side Panel Cast	tor Poss				DZIVIJ-2410	_	OCLIV	1313.36	1303.30	1043.31	1033.34
20.9"(531mm)	17.68"(449mm)	15.5"(394mm)	Box/File	7,8,9	BZMA-1816	2	GLN	\$1120.88	\$1164.40	\$1605.20	\$1656.18
20.9 (55111111)	17.00 (44911111)	15.5 (59411111)	DOX/FIIE								
				K	BZMA-1816		KGLN	1261.49	1305.01	1745.81	1796.79
				F	BZMA-1816			N/A	N/A	N/A	1656.18
20.0%(504	00.00"(001)	45.5"(00.4)	D /E::	6	BZMA-1816		6GLN	1239.86	1283.38	1724.18	1775.16
20.9"(531mm)	23.68"(601mm)	15.5"(394mm)	Box/File	7,8,9	BZMA-2416		GLN	\$1147.92	\$1191.44	\$1632.24	\$1683.22
				K	BZMA-2416		KGLN	1288.53	1332.05	1772.85	1823.83
				F	BZMA-2416			N/A	N/A	N/A	1683.22
				6	BZMA-2416	_	6GLN	1266.90	1310.42	1751.22	1802.20
26.9"(683mm)	17.68"(449mm)	15.5"(394mm)	Box/Box/File	7,8,9	BZMH-1816		GLN	\$1245.54	\$1299.05	\$1781.71	\$1843.29
				K	BZMH-1816		KGLN	1456.45	1509.96	1992.62	2054.20
				F	BZMH-1816			N/A	N/A	N/A	1843.29
				6	BZMH-1816	6-	6GLN	1424.00	1477.51	1960.17	2021.75
26.9"(683mm)	23.68"(601mm)	15.5"(394mm)	Box/Box/File	7,8,9	BZMH-2416	6-	GLN	\$1273.66	\$1327.17	\$1834.10	\$1897.14
				K	BZMH-2416	6-	KGLN	1484.57	1538.08	2045.01	2108.05
				F	BZMH-2416	S-WW	FGLN	N/A	N/A	N/A	1897.14
				6	BZMH-2416	6-	6GLN	1452.12	1505.63	2012.56	2075.60
26.9"(683mm)	17.68"(449mm)	15.5"(394mm)	File/File	7,8,9	BZMJ-1816	-	GLN	\$1171.63	\$1219.21	\$1675.79	\$1731.03
				K	BZMJ-1816	-	KGLN	1312.24	1359.82	1816.40	1871.64
				F	BZMJ-1816	-WW	FGLN	N/A	N/A	N/A	1731.03
				6	BZMJ-1816	-	6GLN	1290.61	1338.19	1794.77	1850.01
26.9"(683mm)	23.68"(601mm)	15.5"(394mm)	File/File	7,8,9	BZMJ-2416	-	GLN	\$1197.00	\$1244.58	\$1724.33	\$1780.96
•	•	,		K	BZMJ-2416		KGLN	1337.61	1385.19	1864.94	1921.57
				F	BZMJ-2416	-WW	FGLN	N/A	N/A	N/A	1780.96

Wood finger pull (F) (Group B only).

# **Pedestals**



**Note:** Graphics shown with solid spacer.



### **Features**

- · Pedestals include:
  - -Attachment hardware when applicable.
  - -Base or leg and drawer pull options.
  - -Floating spacer option has a finished top.
  - -Solid spacer option has an unfinished top.
  - -Matched veneer drawer fronts.
- Wood English dovetailed Baltic Birch or black miterfold drawer interiors.
- · Available on:
  - -Laminate case with back and laminate drawer fronts. Laminate case edgeband matches laminate drawer front edgeband.
  - -Wood case standard with finished case, back and wood drawer fronts. Wood drawer front edge banding matches wood drawer fronts.
- Box drawers include one black plastic divider each.
- One black plastic pencil tray included with Box/Box, Box/File or Box/Box/File pedestal.
- File drawer includes integrated file hanging system for letter front-to-back filing.

  • All drawers have full extension slides.
- Standard with lock; lock plugs available in chrome or black.
- · For lock options, refer to Lock Program Price List.
- · Drawer Options:
  - -Black miterfold (B).
  - -Wood English dovetailed Baltic Birch (W).
- Drawer Pull Options:
  - -Crescent (7), Linear (8) and Classic (9) pulls standard in Brushed Nickel finish (no specification required).
  - -Patterns (6) pull standard in Anodized Aluminum finish (no specification required).
  - -Wood Finger Pull (F) is same wood/finish specified on case (Group B only).
  - -Integrated Aluminum J Pull (K); aluminum finger pull requires trim color.
- · Base/Leg Options:
  - -Side Panel Base (E); sides/front extend to floor; side panels are part of case
  - .-Plinth Base with wood edge (Q); requires wood edge finish.
  - -Plinth Base with plastic edge (L); requires edge trim color -Chamfer Leg (P); requires trim color.
- · Glide height adjustment ranges:

  - -Chamfer leg 1.25"(32mm) -Side Panel Base/Plinth Base 2"(51mm)
- Spacer Options:
  - -Floating Spacer (F); requires trim color (finished top).
  - -Solid Spacer with wood edge (Q); requires wood finish (unfinished top).
  - -Solid Spacer with plastic edge (L); requires edge trim color (unfinished top).
  - -No Spacer (U); no surface specification required (unfinished top). - No Spacer (N); no surface specification required (finished top)
- Counterweight Option: (18" depth only)
  - -Yes, counterweight is factory installed.
  - –No, no counterweight.
- Floating and solid spacers are 1 3/16"(30mm) high.
- Case (with/without optional Counterweight) ships assembled; Spacers and Plinth Base/Legs require field installation.

### **Specification Tips**

- Finished Back is separately specified when pedestal back is
- Two-high box/box/file or file/file pedestal requires a solid or floating spacer for a 29"(737mm) high Adaptable worksurface application.
- For panel mounted applications; separately specify appropriate attachment brackets for support and load purposes.
- - -with solid spacer are not intended for use with a knife edge Adaptable worksurface due to dimensional differences.
  - -without spacer with finished or or unfinished top may be used in a slip fit or nested Adaptable worksurface application.
  - -without spacer are for use with edgeband Adaptable worksurface only; not intended for use with cascade or knife edges due to dimensional differences.
  - -are not designed for use with T-Mold Adaptable worksurfaces. -24"/30"(610-762mm) depth do not require counterweight.

### Specification Tips, cont.

- Counterweight: (18"(457mm) depth only) -may be used in pedestals with or without a separately specified finished back
  - -is required in a freestanding two-high box/box/file or file/file pedestal
  - is not required in pedestals attached to an Adaptable worksurface.
  - -is not required for a one high box/box pedestal.
- · Cushion may be separately specified for a freestanding pedestal; recommended for use with a one-high box/box pedestal.
- Refer to Pedestal Cushion page for planning information.

### To Order, Specify:

1) Product number, including:

# 1 Case Options:

**LL** Laminate

WW Wood

# ② Drawer Options:

- **B** Black Miterfold
- W Wood

Box/Box and Box/File, add \$83.54 list. Box/Box/File, add \$83.54 list. File/File, add \$83.54 list.

# Pull Options:

- 6 Patterns, add \$59.49 list per pull.
- Crescent
- 8 Linear
- 9 Classic
- Wood Finger Pull (Group B only)
- K Aluminum J-Pull, add \$70.33 list per pull.

## A Base/Leg Options:

- E Side Panel Base
- Q Plinth Base/Wood Edge, add \$186.45 list.
- L Plinth Base/Plastic Edge, add \$159.97 list.
- P Chamfer Leg, add \$88.25 list.

# Spacer Options:

- F Floating Spacer/finished top: 18"(457mm) deep, add \$124.38 list. 24"(610mm) deep, add \$137.36 list. 30"(762mm) deep, add \$146.01 list.
- Q Solid Spacer/Wood Edge/ unfinished top, add \$156.83 list.
- Solid Spacer/Plastic Edge/ unfinished top, add \$99.51 list.
- U No Spacer/unfinished top.
- No Spacer/finished top.

### 6 Counterweight Option (18" depth only):

- Y Yes, add \$54.06 list.
- N No
- 2) Case wood finish or laminate surface color.
- Base/Leg trim color.
  Side Panel Base (E) (No finish specification.)
  Plinth Base (Q) Wood edge finish.
  Plinth Base (L) Edge trim color.
  Chamfer (P) Trim color.
- Spacer trim color. Floating Spacer (F) Trim color. Solid Spacer (Q) Wood Finish. Solid Spacer (L) Edge trim color.
- 5) Lock plug trim color.
- 6) Aluminum J-Pull trim color, if applicable.
- 7) Laminate case trim color, if applicable.

# **Pedestals**

Height No Spacer	Actual Height W/Spacer	Actual Depth Inset Back*	Actual Width	Description	Pull	Number <b>1234 56</b>	Laminat A	e B	Wood Group A	Group B
14.8" (376mm)	16.0" (406mm)	16.93" (430mm)	15.5" (394mm)	Box/Box	7,8,9	BZPX-1816- L	\$ 764.53	\$ 804.61	\$1095.51	\$1142.66
(37 (11111)	(40011111)	(40011111)	(00411111)		K	BZPX-1816- K L	905.14	945.22	1236.12	1283.27
					F	BZPX-1816-WW F L	N/A	N/A	N/A	1142.66
					6	BZPX-1816- 6 L	883.51	923.59	1214.49	1261.64
14.8" (376mm)	16.0" (406mm)	22.93" (582mm)	15.5" (394mm)	Box/Box	7,8,9	BZPX-2416- L N	\$ 791.57	\$ 831.65	\$1122.55	\$1169.70
	,	,	,		K	BZPX-2416- K L N	932.18	972.26	1263.16	1310.31
					F	BZPX-2416-WW F L N	N/A	N/A	N/A	1169.70
-					6	BZPX-2416- 6 L N	910.55	950.63	1241.53	1288.68
20.9" (531mm)	22.0" (559mm)	16.93" (430mm)	15.5" (394mm)	Box/File	7,8,9	BZPA-1816- L	\$ 807.56	\$ 851.08	\$1159.50	\$1210.48
					K	BZPA-1816- K L	948.17	991.69	1300.11	1351.09
					F	BZPA-1816-WW F L	N/A	N/A	N/A	1210.48
					6	BZPA-1816- 6 L	926.54	970.06	1278.48	1329.46
20.9" (531mm)	22.0" (559mm)	22.93" (582mm)	15.5" (394mm)	Box/File	7,8,9	BZPA-2416- L N	\$ 834.60	\$ 878.12	\$1186.54	\$1237.52
					K	BZPA-2416- K L N	975.21	1018.73	1327.15	1378.13
					F	BZPA-2416-WW F L N	N/A	N/A	N/A	1237.52
					6	BZPA-2416- 6 L N	953.58	997.10	1305.52	1356.50
26.9" (683mm)	28.1" (714mm)	16.93" (430mm)	15.5" (394mm)	Box/Box/File	7,8,9	BZPH-1816- L	\$ 932.22	\$ 985.73	\$1336.01	\$1397.59
					K	BZPH-1816- K L	1143.13	1196.64	1546.92	1608.50
					F	BZPH-1816-WW F L	N/A	N/A	N/A	1397.59
					6	BZPH-1816- 6 L	1110.68	1164.19	1514.47	1576.05
26.9" (683mm)	28.1" (714mm)	22.93" (582mm)	15.5" (394mm)	Box/Box/File	7,8,9	BZPH-2416- L N	\$ 960.34	\$1013.85	\$1388.40	\$1451.44
					K	BZPH-2416- K L N	1171.25	1224.76	1599.31	1662.35
					F	BZPH-2416-WW F L N	N/A	N/A	N/A	1451.44
					6	BZPH-2416- 6 L N	1138.80	1192.31	1566.86	1629.90
26.9" (683mm)	28.1" (714mm)	28.93" (735mm)	15.5" (394mm)	Box/Box/File	7,8,9	BZPH-3016- L N	\$ 988.46	\$1041.97	\$1392.25	\$1453.83
					K	BZPH-3016- K L N	1199.37	1252.88	1603.16	1664.74
					F	BZPH-3016-WW F L N	N/A	N/A	N/A	1453.83
					6	BZPH-3016- 6 L N	1166.92	1220.43	1570.71	1632.29
26.9" (683mm)	28.1" (714mm)	16.93" (430mm)	15.5" (394mm)	File/File	7,8,9	BZPJ-1816- L L	\$ 858.31	\$ 905.89	\$1230.09	\$1285.33
					K	BZPJ-1816- K L	998.92	1046.50	1370.70	1425.94
					F	BZPJ-1816-WW F L	N/A	N/A	N/A	1285.33
					6	BZPJ-1816- 6 L	977.29	1024.87	1349.07	1404.31
26.9" (683mm)	28.1" (714mm)	22.93" (582mm)	15.5" (394mm)	File/File	7,8,9	BZPJ-2416- L N	\$ 883.68	\$ 931.26	\$1278.63	\$1335.26
					K	BZPJ-2416- K L N	1024.29	1071.87	1419.24	1475.87
					F	BZPJ-2416-WW F L N	N/A	N/A	N/A	1335.26
26.9" (683mm)	28.1" (714mm)	28.93" (735mm)	15.5" (394mm)	File/File	7,8,9	BZPJ-2416- 6 L N BZPJ-3016- L N	1002.66 \$ 909.04	\$ 956.62	1397.61 \$1280.82	1454.24 \$1336.06
(COOTTIII)	(7.1711111)	(70011111)	(00+111111)		K	BZPJ-3016- K L N	1049.65	1097.23	1421.43	1476.67
					F	BZPJ-3016-WW F L N	N/A	N/A	N/A	1336.06
					6	BZPJ-3016- 6 L N	1028.02	1075.60	1399.80	1455.04
*Inset back unf	inished					DEI 0 0010 0 L 14	1020.02	1070.00	1000.00	1700.07

\*Inset back unfinished. Wood finger pull (F) (Group B only).

# **Pedestal Accessories**

### **Pedestal Cushion**



BZSC-F Class TA – SIN 711-3; Discount Group X

Actual Height	Nominal Depth	Actual Width	Number <b>1</b>	Fabric C	arade B	С	D	E
1.25"(32mm)	18"(457mm)	15.5"(394mm)	BZSC-1816-F	\$484.32	\$557.13	\$638.77	\$727.04	\$814.19
1.25"(32mm)	24"(610mm)		BZSC-2416-F	548.31	631.05	714.18	804.00	892.69
1.25"(32mm)	30"(762mm)		BZSC-3016-F	612.30	704.97	789.59	880.96	971.19

### **Features**

- Includes one 1.25"(32mm) thick cushion with removable attachment
- Pedestal cushions are dimensioned to accommodate units with inset back (S) or separately specified proud finished back (A).
- · Field installed.
- · COM yardage:

18"(457mm) x 16"(406mm) - 1.1 yards

24"(610mm) x 16"(406mm) - 1.4 yards 30"(762mm) x 16"(406mm) - 1.7 yards

### **Specification Tips**

- For use with Compose mobile or freestanding pedestals.
- Pedestal Cushion:
  - -May be used on pedestals with finished or unfinished tops and on top of attached Compose Storage Top.
  - -May not be placed directly on top of spacers.
- Not for use with X Series or V Series storage.
- Storage top is not required for use with Pedestal Cushion.
- Refer to Specification Guide for planning information.

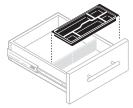
### To Order, Specify:

1) Product number, including:

# 1 Unit Back Option:

- A Proud Finished Back
- S Inset Unfinished Back
- 2) Fabric and color.

# **Pencil Tray**



Class RA SIN 711-3; Discount Group IX

Height	Depth	Width	Number	Price
1.25"(32mm)	5.5"(140mm)	12.87"(327mm)	JPTA-6	\$27.04

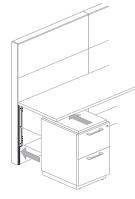
#### **Features**

- Includes one black plastic tray.
- Suspends from sides of 6"(152mm) drawer and slides for drawer access.

### To Order, Specify:

Product number.
 (No finish specification required.)

# Storage-to-Panel Bracket



BZBG Class TA – SIN 711-3; Discount Group X

		Trim	
Description	Number	Α	В
For use with pedestal/ 2-high storage	BZBG-0002	\$91.57	\$96.98
For use with pedestal/ 3-high storage/ full height storage	BZBG-0003	91.57	96.98

## **Features**

- · Includes one bracket and mounting screws.
- Installs into panel frame attachment slots and attaches to back side of lower storage or full height storage.
- · Non-handed.
- Installation requires field drilling which will deface storage unit or finished back.

## **Specification Tips**

- For use with two- and three-high storage units and full height storage with Chamfer leg, plinth or side panel bases; height specific product number.
- Worksurface and lower storage unit must be same nominal depth.
- Designed for use with edgeband worksurfaces.
- · Not for use with:
  - T-mold or knife edge worksurfaces
  - -X Series or V Series storage
- For use with lower storage with unfinished insert back or separately specified finished proud back.
- Refer to Specification Guide for planning information.

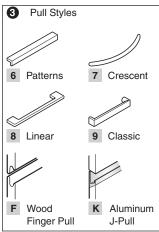
## To Order, Specify:

- 1) Product number.
- 2) Trim color.

This page intentionally blank

# **Lateral Files**





### **Features**

- · Lateral Files include:
  - -Base or leg and drawer pull options.
  - -Floating spacer option has a finished top.
  - -Solid spacer option has an unfinished top
  - -Wood English dovetailed Baltic Birch or black miterfold drawer interiors.
- · Available on:
  - -Laminate case with back and laminate drawer fronts. Laminate case edgeband matches laminate drawer front edgeband.
  - -Wood case standard with finished case, back and wood drawer fronts. Wood drawer front edge banding matches wood drawer
- · File drawer includes integrated file hanging system and two file hangar bars per drawer.
  - -18"(457mm) D x 30"(762mm) W: letter front-to-back
  - -18"(457mm) D x 36"(914mm) W: letter/legal front-to-back
  - -24"(610mm) x 30"(762mm) D: letter front-to-back or legal side-to-side
  - -24"(610mm) D x 36"(914mm) W: letter/legal front-to-back or legal side-to-side
- · All drawers have full extension slides.
- Standard with lock; lock plugs available in chrome or black.
- For lock options, refer to Lock Program Price List.
- · Drawer Options;
  - -Black miterfold (B)
  - -Wood English dovetailed Baltic Birch (W)
- Drawer Pull Options:
  - -Crescent (7), Linear (8) and Classic (9) pulls standard in Brushed Nickel finish (no specification required).
  - -Patterns (6) pull standard in Anodized Aluminum finish (no specification required).
  - -Wood Finger Pull (F) is same wood/finish specified on case (Group B only).
  - -Integrated Aluminum J-Pull (K); aluminum finger pull requires trim color.
- · Base/Leg Options:
- -Side Panel Base (E); sides/front extend to floor; side panels are part of case.
- -Plinth Base with wood edge (Q); requires wood edge finish.
  -Plinth Base with plastic edge (L); requires edge trim color.
- -Chamfer leg (P); requires trim color.
- Glide height adjustment ranges:

  - –Chamfer leg 1.25"(32mm) –Side Panel Base/Plinth Base 2"(51mm)
- · Spacer Options:
  - -Floating Spacer (F); requires trim color (finished top).
  - -Solid Spacer with wood edge (Q); requires wood finish (unfinished top)
  - Solid Spacer with plastic edge (L); requires edge trim color (unfinished top).
  - -No Spacer (U); no surface specification required (unfinished top).
  - –No Spacer (N); no surface specification required (finished top).
- Counterweight Option:
  - -Yes, counterweight is factory installed.
- –No, no counterweight.
- Floating and solid spacers are 1 3/16"(30mm) high.
- Case (with/without optional Counterweight) ships assembled; Spacers and Plinth Base/Legs require field installation.

## **Specification Tips**

- · Finished Back is separately specified when lateral file back is
- Two-high lateral file requires a solid or floating spacer for a 29"(737mm) high Adaptable worksurface application.
- For panel mounted applications; separately specify appropriate attachment brackets for support and load purposes.
- Lateral Files:
  - -with solid spacer are not intended for use with a knife edge Adaptable worksurface due to dimensional differences.
  - -without spacer with finished or or unfinished top may be used in a slip-fit or nested Adaptable worksurface application.
  - -without spacer are for use with edgeband Adaptable worksurface only; not intended for use with cascade or knife edges due to dimensional differences.
  - -are not designed for use with T-Mold Adaptable worksurfaces.

### Specification Tips, cont.

- Counterweight:
  - -may be used in lateral files with or without a separately specified finished back
  - is required in freestanding lateral files.
  - is not needed when two or more units are attached to a Compose Wood Common/ Continuous Storage Top or are ganged together with attachment hardware.
  - is not required in a panel mounted application when lateral file is attached to an Adaptable worksurface.
- Stack-on Storage:
   —may be used with one-or two-high lateral file -lateral file and stack-on to be same width not for use with three-high lateral file
- Cushion may be separately specified; recommended for use with a one-high lateral file.

## To Order, Specify:

1) Product number, including:

# Case Options:

**LL** Laminate

**WW** Wood

# 2 Drawer Options:

- **B** Black Miterfold
- Wood
  - One-high, add \$49.65 list. One and one-half high, add \$76.22 list. Two-high, add \$99.29 list. Three-high, add \$148.94 list.

# Pull Options:

- 6 Patterns, add \$59.49 list per pull.
- Crescent
- 8 Linear
- Classic
- Wood Finger Pull (Group B only)
- K Aluminum J-Pull, add \$70.33 list per pull.

### A Base/Leg Options:

- E Side Panel Base
- Q Plinth Base/Wood Edge, add \$296.77 list.
- Plinth Base/Plastic Edge, add \$270.30 list.
- P Chamfer Leg, add \$88.25 list.

### **6** Spacer Options:

- F Floating Spacer/finished top 18"(457mm) deep, add \$124.38 list. 24"(610mm) deep, add \$137.36 list.
- Q Solid Spacer/Wood Edge/ unfinished top, add \$269.32 list.
- Solid Spacer/Plastic Edge/ unfinished top, add \$173.06 list.
- U No Spacer/unfinished top
- N No Spacer/finished top

# **6** Counterweight Option:

- Y Yes, add \$54.06 list.
- 2) Case wood finish or laminate surface color.
- Base/Leg trim color.
  Side Panel Base (E) (No finish specification.)
  Plinth Base (Q) Wood edge finish.
  Plinth Base (L) Edge trim color.
  Chamfer (P) Trim color.
- Spacer trim color. Floating Spacer (F) - Trim color Solid Spacer (Q) - Wood finish Solid Spacer (L) - Edge trim color.
- 5) Lock plug trim color.
- 6) Aluminum J-Pull trim color, if applicable.
- 7) Laminate case edge trim color, if applicable.



80

# **Lateral Files**

Actual Height No Spacer	Actual Height w/Spacer	Actual Depth Inset Back*	Actual Width	Pull	Number <b>1234 5</b> 6	Laminate A	В	Wood Group A	Group B
One-High									
14.8" (376mm)	16.0" (406mm)	16.93" (430mm)	29.88" (759mm)	7,8,9	BZL1-1830- L L	\$1063.51	\$1127.49	\$1425.37	\$1492.31
				K	BZL1-1830- K L	1133.81	1197.79	1495.67	1562.61
				F	BZL1-1830-WW F L	N/A	N/A	N/A	1492.31
14.0"	10.0%	10.00%	05.00%	6	BZL1-1830- 6 L	1123.00	1186.98	1484.86	1551.80
14.8" (376mm)	16.0" (406mm)	16.93" (430mm)	35.88" (911mm)	7,8,9	BZL1-1836- L	\$1176.04	\$1240.02	\$1564.19	\$1632.71
				K	BZL1-1836- K L	1246.34	1310.32	1634.49	1703.01
				F	BZL1-1836-WW F L	N/A	N/A	N/A	1632.71
14.8"	16.0"	22.93"	29.88"	6 7,8,9	BZL1-1836- 6 L BZL1-2430- L	1235.53 \$1155.12	1299.51	1623.68 \$1525.99	1692.20 \$1593.47
(376mm)	(406mm)	(582mm)	(759mm)				\$1219.10		
				K F	BZL1-2430- K L	1225.42	1289.40	1596.29	1663.77
					BZL1-2430-WW F L	N/A	N/A	N/A	1593.47
14.8"	16.0"	22.93"	35.88″	6 7,8,9	BZL1-2430- 6 L BZL1-2436- L	1214.61 \$1267.65	1278.59	1585.48	1652.96
(376mm)	(406mm)	(582mm)	(911mm)				\$1331.63	\$1664.81	\$1733.87
				K	BZL1-2436- K L	1337.95	1401.93	1735.11	1804.17
				F	BZL1-2436-WW F L	N/A	N/A	N/A	1733.87
One and One-I	Jolf Lliah			6	BZL1-2436- 6 L	1327.14	1391.12	1724.30	1793.36
20.9"	22.0"	16.93″ (420mm)	29.88"	7,8,9	BZLA-1830- L	\$1362.49	\$1450.42	\$1830.25	\$1921.49
(531mm)	(559mm)	(430mm)	(759mm)	K	BZLA-1830- K L	1503.10	1591.03	1970.86	2062.10
				F	BZLA-1830-WW F L	N/A	N/A	N/A	1921.49
				6	BZLA-1830- 6 L	1481.47	1569.40	1949.23	2040.47
20.9" (531mm)	22.0" (559mm)	16.93" (430mm)	35.88" (911mm)	7,8,9	BZLA-1836- L	\$1509.11	\$1597.04	\$2012.80	\$2106.21
(55111111)	(33311111)	(40011111)	(31111111)	K	BZLA-1836- K L	1649.72	1737.65	2153.41	2246.82
				F	BZLA-1836-WW F L	N/A	N/A	N/A	2106.21
				6	BZLA-1836- 6 L	1628.09	1716.02	2131.78	2225.19
20.9" (531mm)	22.0" (559mm)	22.93" (582mm)	29.88" (759mm)	7,8,9	BZLA-2430- L	\$1473.15	\$1561.08	\$1951.31	\$2043.18
(00111111)	(000111111)	(OOZIIIII)	(70011111)	K	BZLA-2430- K L	1613.76	1701.69	2091.92	2183.79
				F	BZLA-2430-WW F L	N/A	N/A	N/A	2043.18
				6	BZLA-2430- 6 L	1592.13	1680.06	2070.29	2162.16
20.9" (531mm)	22.0" (559mm)	22.93" (582mm)	35.88" (911mm)	7,8,9	BZLA-2436- L	\$1619.77	\$1707.70	\$2133.86	\$2227.90
( )	(	( /	(- /	K	BZLA-2436- K L	1760.38	1848.31	2274.47	2368.51
				F	BZLA-2436-WW F L	N/A	N/A	N/A	2227.90
				6	BZLA-2436- 6 L	1738.75	1826.68	2252.84	2346.88
Two-High									
26.9" (683mm)	28.0" (711mm)	16.93" (430mm)	29.88" (759mm)	7,8,9	BZL2-1830- L	\$1460.71	\$1547.84	\$1926.29	\$2016.79
	,		· · · · · · · · · · · · · · · · · · ·	K	BZL2-1830- K L	1601.32	1688.45	2066.90	2157.40
				F	BZL2-1830-WW F L	N/A	N/A	N/A	2016.79
				6	BZL2-1830- 6 L	1579.69	1666.82	2045.27	2135.77
26.9" (683mm)	28.0" (711mm)	16.93" (430mm)	35.88" (911mm)	7,8,9	BZL2-1836- L	\$1603.92	\$1691.05	\$2102.38	\$2160.00
				K	BZL2-1836- K L	1744.53	1831.66	2242.99	2300.61
				F	BZL2-1836-WW F L	N/A	N/A	N/A	2160.00
				6	BZL2-1836- 6 L	1722.90	1810.03	2221.36	2278.98
26.9" (683mm)	28.0" (711mm)	22.93" (582mm)	29.88" (759mm)	7,8,9	BZL2-2430- L	\$1569.60	\$1656.73	\$2046.43	\$2125.68
				K	BZL2-2430- K L	1710.21	1797.34	2187.04	2266.29
				F	BZL2-2430-WW F L	N/A	N/A	N/A	2125.68
				6	BZL2-2430- 6 L	1688.58	1775.71	2165.41	2244.66
26.9" (683mm)	28.0" (711mm)	22.93" (582mm)	35.88" (911mm)	7,8,9	BZL2-2436- L L	\$1712.81	\$1799.94	\$2222.52	\$2268.89
				K	BZL2-2436- K L	1853.42	1940.55	2363.13	2409.50
				F	BZL2-2436-WW F L	N/A	N/A	N/A	2268.89
				6	BZL2-2436- 6 L	1831.79	1918.92	2341.50	2387.87

\*Inset Back Unfinished Wood finger pull (F) (Group B only).





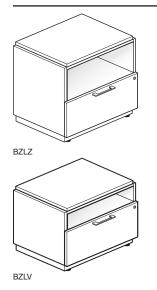
# **Lateral Files**

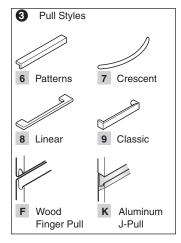
Actual Height No Spacer	Actual Height w/Spacer	Actual Depth Inset Back*	Actual Width	Pull	Number <b>1234</b> 56	Laminate A	В	Wood Group A	Group B
Three-High									
38.9" (988mm)	40.1" (1019mm)	16.93" (430mm)	29.88" (759mm)	7,8,9	BZL3-1830- L N	\$2021.11	\$2161.72	\$2528.60	\$2661.74
				K	BZL3-1830- K L N	2232.02	2372.63	2739.51	2872.65
				F	BZL3-1830-WW F L N	N/A	N/A	N/A	2661.74
				6	BZL3-1830- 6 L N	2199.57	2340.18	2707.06	2840.20
38.9" (988mm)	40.1" (1019mm)	16.93" (430mm)	35.88" (911mm)	7,8,9	BZL3-1836- L N	\$2424.34	\$2564.95	\$2956.10	\$3064.97
(000)	(,	(10011111)	(**************************************	K	BZL3-1836- K L N	2635.25	2775.86	3167.01	3275.88
				F	BZL3-1836-WW F L N	N/A	N/A	N/A	3064.97
				6	BZL3-1836- 6 L N	2602.80	2743.41	3134.56	3243.43
38.9" (988mm)	40.1" (1019mm)	22.93" (582mm)	29.88″	7,8,9	BZL3-2430- L N	\$2615.65	\$2756.26	\$3137.48	\$3256.28
· · · · ·				K	BZL3-2430- K L N	2826.56	2967.17	3348.39	3467.19
				F	BZL3-2430-WW F L N	N/A	N/A	N/A	3256.28
				6	BZL3-2430- 6 L N	2794.11	2934.72	3315.94	3434.74
38.9" (988mm)	40.1" (1019mm)	22.93" (582mm)	35.88" (911mm)	7,8,9	BZL3-2436- L N	\$3018.88	\$3159.49	\$3564.98	\$3659.51
· · · · · ·	•	· ·	<u> </u>	K	BZL3-2436- K L N	3229.79	3370.40	3775.89	3870.42
				F	BZL3-2436-WW F L N	N/A	N/A	N/A	3659.51
				6	BZL3-2436- 6 L N	3197.34	3337.95	3743.44	3837.97

\*Inset Back Unfinished Wood finger pull (F) (Group B only).

This page intentionally blank

# **Open Shelf Lateral File**





### **Features**

- Open Shelf Lateral Files include:
  - Fixed shelf with finished interior.
- Base or leg and drawer pull options.
   Floating spacer option has a finished top.
   Solid spacer option has an unfinished top.
   Wood English dovetailed Baltic Birch or black miterfold drawer. interior.
- · Available on:
  - -Laminate case with back and laminate drawer fronts. Laminate case edgeband matches laminate drawer front edgeband.
  - -Wood case standard with finished case, back and wood drawer fronts. Wood drawer front edge banding matches wood drawer
- Open Shelf interior dimensions:

  - 11/2 high = 5.3"(135mm) high 1 high = 11.3"(287mm) high -30"(762mm) wide = 28.38"(721mm) -36"(914mm) wide = 34.38"(873mm)
- File drawer includes integrated file hanging system and two file hangar bars.

  - -18"(457mm) D x 30"(762mm) W: letter front-to-back -18"(457mm) D x 36"(914mm) W: letter/legal front-to-back -24"(610mm) x 30"(762mm) D: letter front-to-back or legal side-to-side
  - -24"(610mm) D x 36"(914mm) W: letter/legal front-to-back or legal side-to-side
- All drawers have full extension slides.
- Standard with lock; lock plugs available in chrome or black. For lock options, refer to Lock Program Price List.
- Drawer Options:
  - -Black miterfold (B)

- -Black Mileriold (B)
  -Wood English dovetailed Baltic Birch (W)
  Drawer Pull Options:
  -Crescent (7), Linear (8) and Classic (9) pulls standard in Brushed Nickel finish (no specification required).
  -Patterns (6) pull standard in Anodized Aluminum finish
- (no specification required).
- Wood Finger Pull (F) is same wood/finish specified on case (Group B only).

  -Integrated Aluminum J-Pull (K); aluminum finger pull requires
- trim color.
- Base/Leg Options:

  -Side Panel Base (E); sides/front extend to floor; side panels are part of case.

  Plinth Base with wood edge (Q); requires wood edge finish.
- -Plinth Base with wood edge (Q), requires wood edge milor -Plinth Base with plastic edge (L); requires edge trim color. -Chamfer leg (P); requires trim color. Glide height adjustment ranges: -Chamfer leg 1.25"(32mm) -Side Panel Base/Plinth Base 2"(51mm)

- Spacer Options:
  - Floating Spacer (F); requires trim color (finished top).
    Solid Spacer with wood edge (Q); requires wood finish
  - (unfinished top).
- Solid Spacer with plastic edge (L); requires edge trim color (unfinished top).
- -No Spacer (U); no surface specification required (unfinished
- top). –No Spacer (N); no surface specification required (finished top).
- Counterweight Option:
  - -Yes, counterweight is factory installed.
- -No, no counterweight.
- Floating and solid spacers are 1 3/16"(30mm) high.
- Case (with/without optional Counterweight) ships assembled; Spacer and Plinth Base/Legs require field installation.

# **Specification Tips**

- · Finished Back is separately specified when lateral file back is exposed.
- Open shelf lateral file requires a solid or floating spacer for a 29"(737mm) high Adaptable worksurface.
- · For panel mounted applications; separately specify appropriate attachment brackets for support and load purposes.
- · Open Shelf Lateral Files:
  - -with solid spacer are not intended for use with a knife edge Adaptable worksurface due to dimensional differences
  - -without spacer with finished or or unfinished top may be used in a slip-fit or nested Adaptable worksurface application
  - -without spacer are for use with edgeband Adaptable worksurface only; not intended for use with cascade or knife edges due to dimensional differences
  - -are not designed for use with T-Mold Adaptable worksurfaces

### Specification Tips, cont.

- Counterweight:
  - -may be used in lateral files with or without a separately specified finished back.
  - is required in a freestanding open shelf lateral
  - -is not needed when two or more units are attached to a Compose Common/Continuous Storage Top or are ganged together with attachment hardware.
  - is not required in a panel mounted application when an open shelf lateral file is attached to an Adaptable worksurface.
- Stack-on Storage:
  - -may be used with open shelf lateral file; lateral file and stack-on to be same width.
- Refer to Specification Guide for planning information.

## To Order, Specify:

- 1) Product number, including:
- Case Options:
  - **LL** Laminate
  - **WW** Wood

# ② Drawer Options:

- **B** Black Miterfold
- W Wood, add \$50.72 list.

# Pull Options:

- 6 Patterns, add \$59.49 list per pull.
- 7 Crescent
- 8 Linear
- Wood Finger Pull (Group B only)
- Aluminum J-Pull, add \$70.33 list per pull.

# A Base/Leg Options:

- E Side Panel Base
- Plinth Base/Wood Edge, add \$296.77 list.
- Plinth Base/Plastic Edge, add \$270.30 list.
- P Chamfer Leg, add \$88.25 list.

### Spacer Options:

- Floating Spacer/finished top 18"(457mm) deep, add \$124.38 list. 24"(610mm) deep, add \$137.36 list.
- Solid Spacer/Wood Edge/unfinished top, add **\$269.32** list.
- Solid Spacer/Plastic Edge/unfinished top, add \$173.06 list.
- U No Spacer/unfinished top
- N No Spacer/finished top

### Counterweight Option:

- Y Yes, add \$54.06 list.
- N No
- 2) Case wood finish or laminate surface color.
- Base/Leg trim color. Base/Leg rim color.
  Side Panel Base (E) - (No finish specification).
  Plinth Base (Q) - Wood edge finish
  Plinth Base (L) - Edge trim color
  Chamfer (P) - Trim color.
- Spacer trim color Floating Spacer (F) - Trim color Solid Spacer (Q) - Wood finish Solid Spacer (L) - Edge trim color
- 5) Lock plug trim color.
- 6) Aluminum J-Pull trim color, if applicable.
- 7) Laminate case edge trim color, if applicable.

# **Open Shelf Lateral File**

Actual Height No Spacer	Actual Height w/Spacer	Actual Depth Inset Back*	Actual Width	Pull	Number <b>1234 56</b>	Laminate A	: В	Wood Group A	Group B
One and One-Ha	alf-High								
20.9" (531mm)	22.0" (559mm)	16.93" (430mm)	29.88" (759mm)	7,8,9	BZLV-1830- L	\$1142.66	\$1211.61	\$1533.21	\$1605.58
				K	BZLV-1830- K L	1212.96	1281.91	1603.51	1675.88
				F	BZLV-1830-WW F L	N/A	N/A	N/A	1605.58
				6	BZLV-1830- 6 L	1202.15	1271.10	1592.70	1665.07
20.9" (531mm)	22.0" (559mm)	16.93" (430mm)	35.88" (911mm)	7,8,9	BZLV-1836- L	\$1255.52	\$1324.47	\$1675.94	\$1750.11
				K	BZLV-1836- K L	1325.82	1394.77	1746.24	1820.41
				F	BZLV-1836-WW F L	N/A	N/A	N/A	1750.11
				6	BZLV-1836- 6 L	1315.01	1383.96	1735.43	1809.60
20.9" (531mm)	22.0" (559mm)	22.93" (582mm)	29.88" (759mm)	7,8,9	BZLV-2430- L	\$1226.65	\$1295.60	\$1624.62	\$1697.44
				K	BZLV-2430- K L	1296.95	1365.90	1694.92	1767.74
				F	BZLV-2430-WW F L	N/A	N/A	N/A	1697.44
				6	BZLV-2430- 6 L	1286.14	1355.09	1684.11	1756.93
20.9" (531mm)	22.0" (559mm)	22.93" (582mm)	35.88" (911mm)	7,8,9	BZLV-2436- L	\$1339.51	\$1408.46	\$1767.35	\$1841.97
				K	BZLV-2436- K L	1409.81	1478.76	1837.65	1912.27
				F	BZLV-2436-WW F L	N/A	N/A	N/A	1841.97
				6	BZLV-2436- 6 L	1399.00	1467.95	1826.84	1901.46
Two-High									
26.9" (683mm)	28.0" (711mm)	16.93" (430mm)	29.88" (759mm)	7,8,9	BZLZ-1830- L L	\$1250.75	\$1319.70	\$1641.30	\$1713.67
				K	BZLZ-1830- K L	1321.05	1390.00	1711.60	1783.97
				F	BZLZ-1830-WW F L	N/A	N/A	N/A	1713.67
				6	BZLZ-1830- 6 L	1310.24	1379.19	1700.79	1773.16
26.9" (683mm)	28.0" (711mm)	16.93" (430mm)	35.88" (911mm)	7,8,9	BZLZ-1836- L L	\$1363.61	\$1432.56	\$1784.03	\$1858.20
				K	BZLZ-1836- K L	1433.91	1502.86	1854.33	1928.50
				F	BZLZ-1836-WW F L	N/A	N/A	N/A	1858.20
				6	BZLZ-1836- 6 L	1423.10	1492.05	1843.52	1917.69
26.9" (683mm)	28.0" (711mm)	22.93" (582mm)	29.88" (759mm)	7,8,9	BZLZ-2430- L	\$1334.74	\$1403.69	\$1732.71	\$1805.53
				K	BZLZ-2430- K L	1405.04	1473.99	1803.01	1875.83
				F	BZLZ-2430-WW F L	N/A	N/A	N/A	1805.53
				6	BZLZ-2430- 6 L	1394.23	1463.18	1792.20	1865.02
26.9" (683mm)	28.0" (711mm)	22.93" (582mm)	35.88" (911mm)	7,8,9	BZLZ-2436- L L	\$1447.60	\$1516.55	\$1875.44	\$1950.06
				K	BZLZ-2436- K L	1517.90	1586.85	1945.74	2020.36
				F	BZLZ-2436-WW F L	N/A	N/A	N/A	1950.06
*I Infinished Inset	DI-			6	BZLZ-2436- 6 L	1507.09	1576.04	1934.93	2009.55

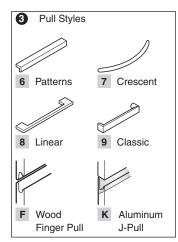
\*Unfinished Inset Back Wood finger pull (F) (Group B only).

# Combination Unit





Note: Graphics shown with solid spacer and plinth base.



### **Features**

- Combination Units include:
  - -Base or leg and drawer pull options.
  - Floating spacer option has a finished top.
  - -Solid spacer option has an unfinished top.
  - -Matched veneer drawer/door fronts.
  - -Wood English dovetailed Baltic Birch or black miterfold drawer interiors.
- Available on:
  - -Laminate case with back and laminate drawer fronts. Laminate case edgeband matches laminate drawer front edgeband.
  - -Wood case standard with finished case, back and wood drawer fronts. Wood drawer front edge banding matches wood drawer
- Box drawers include one black plastic divider each.
- One black plastic pencil tray included with Box/Box drawer.
- File drawer includes integrated file hanging system and two file hangar bars per drawer.
  - -Pedestal drawer: Letter: Front-to-back
- -18"(457mm) D x 36"(914mm) W: letter/legal front-to-back -24"(610mm) D x 36"(914mm) W: letter/legal front-to-back or legal side-to-side
- All drawers have full extension slides.
- Standard with single lock; lock plugs available in chrome or black. For lock options, refer to Lock Program Price List.
- · Drawer Body options;
- Black miterfold (B)

  Wood English dovetailed Baltic Birch (W).

  Drawer pull options:

  Crossopt (7) Linear (6)
- - -Crescent (7), Linear (8) and Classic (9) pulls are Brushed Nickel finish (no specification required).
- -Patterns (6) pull standard in Anodized Aluminum finish (no specification required).
- -Wood Finger Pull (F) is same wood/finish specified on case (Group B only).
- -Integrated Aluminum J-Pull (K); aluminum finger pull requires trim color.
- Base/Leg Options:
- -Side Panel Base (E); sides/front extend to floor; side panels are part of case.
- part of case.

  -Plinth Base with wood edge (Q); requires wood edge finish.
  -Plinth Base with plastic edge (L); requires edge trim color.
  -Chamfer leg (P); requires trim color.
  Glide height adjustment ranges:
  -Chamfer leg 1.25"(32mm)
  -Side Panel Base/Plinth Base 2"(51mm)

- Spacer Options:

  - —Floating Spacer (F); requires trim color.
    —Solid Spacer with wood edge (Q); requires wood edge finish.
    —Solid Spacer with plastic edge (L); requires edge trim color.
    —No Spacer (U); no surface specification required (unfinished top).
    —No Spacer (N); no surface specification required (finished top).
- Counterweight Option:
- -Yes, counterweight is factory installed.
  -No, no counterweight (attached pedestal only).
  Floating and solid spacers are 1 3/16"(30mm) high.
  Orientation of box/box drawers is represented by one of the following letters as the fourth-digit.

  - (C) right-hand side of unit.(B) left-hand side of unit.
- Case (with/without optional Counterweight) ships assembled; Spacer and Base/Legs require field installation.

### **Specification Tips**

- · Finished back is separately specified when combination unit back is exposed.
- Requires a solid or floating spacer for a 29"(737mm) high Adaptable worksurface application.
- · For panel mounted applications; separately specify appropriate attachment brackets for support and load purposes.
- · Combination Unit:
  - with solid spacer is not intended for use with a knife edge Adaptable worksurface due to dimensional differences.
  - -without spacer with finished or or unfinished top may be used in a slip-fit or nested Adaptable worksurface application.
  - -without spacer is for use with edgeband Adaptable worksurface only; not intended for use with cascade or knife edges due to dimensional differences.
- -is not designed for use with T-Mold Adaptable worksurfaces.
- Orientation of drawer configuration is not field changeable.
- Counterweight:
  - -may be used in combination unit with or without a separately specified finished back.

## Specification Tips, cont.

- is required in a freestanding combination unit.
  is not needed when two or more units are
- attached to a Compose Common/Continuous Storage Top or are ganged together with attachment hardware.
- is not required in a panel mounted application when combination unit is attached to an Adaptable worksurface.
- Stack-on Storage:
  - -may be used with combination units; combination unit and stack-on unit to be same
- Refer to Specification Guide for planning information

### To Order, Specify:

- 1) Product number, including:
- 1 Case Options:
  - **LL** Laminate
  - WW Wood
- 2 Drawer Options:
  - **B** Black Miterfold
  - W Wood, add \$132.39 list.
- Pull Options:
  - 6 Patterns, add \$59.49 list per pull.
  - Crescent
  - 8 Linear

  - Wood Finger Pull (Group B only)
  - K Aluminum J-Pull, add \$70.33 list per pull.
- 4 Base/Leg Options:
  - E Side Panel Base
  - Plinth Base/Wood Edge, add **\$296.77** list.
  - Plinth Base/Plastic Edge, add \$270.30 list.
  - P Chamfer Leg, add \$88.25 list.
- Spacer Options:
  - F Floating Spacer/finished top 18"(457mm) deep, add **\$124.38** list, 24"(610mm) deep, add **\$137.36** list.
  - Q Solid Spacer/Wood Edge/ unfinished top, add \$269.32 list.
  - Solid Spacer/Plastic Edge/ unfinished top, add \$173.06 list.
  - U No Spacer/unfinished top
  - N No Spacer/finished top
- Counterweight Option:
  - Y Yes, add \$54.06 list. N No
- 2) Case wood finish or laminate surface color.
- 3) Base/Leg trim color.
  Side Panel Base (E) (No finish specification.)
  Plinth Base (Q) Wood edge finish.
  Plinth Base (L) Edge trim color.
  Chamfer (P) Trim color.
- Spacer trim color: Floating Spacer (F) - Trim color. Solid Spacer (Q) - Wood Finish. Solid Spacer (L) - Edge trim color.
- 5) Lock plug trim color.
- 6) Aluminum J-Pull trim color, if applicable.
- 7) Laminate case edge trim color, if applicable.

86

# **Combination Unit**

Actual Height No Spacer	Actual Height w/Spacer	Actual Depth Inset Back*	Actual Width	Pull	Number <b>1234 5</b> 6	Laminate A	e B	Wood Group A	Group B
Right Hand									
26.9"(683mm)	28.0"(711mm)	16.93"(430mm)	35.875"(911mm)	7,8,9	BZLC-1836- L	\$1394.48	\$1484.94	\$1910.80	\$2006.87
				K	BZLC-1836- K L	1605.39	1695.85	2121.71	2217.78
				F	BZLC-1836-WW F L	N/A	N/A	N/A	2006.87
				6	BZLC-1836- 6 L	1572.94	1663.40	2089.26	2185.33
26.9"(683mm)	28.0"(711mm)	22.93"(582mm)	35.875"(911mm)	7,8,9	BZLC-2436- L	\$1417.65	\$1508.11	\$1942.80	\$2030.04
				K	BZLC-2436- K L	1628.56	1719.02	2153.71	2240.95
				F	BZLC-2436-WW F L	N/A	N/A	N/A	2030.04
				6	BZLC-2436- 6 L	1596.11	1686.57	2121.26	2208.50
Left Hand									
26.9"(683mm)	28.0"(711mm)	16.93"(430mm)	35.875"(911mm)	7,8,9	BZLB-1836- L	\$1394.48	\$1484.94	\$1910.80	\$2006.87
				K	BZLB-1836- K L	1605.39	1695.85	2121.71	2217.78
				F	BZLB-1836-WW F L	N/A	N/A	N/A	2006.87
				6	BZLB-1836- 6 L	1572.94	1663.40	2089.26	2185.33
26.9"(683mm)	28.0"(711mm)	22.93"(582mm)	35.875"(911mm)	7,8,9	BZLB-2436- L	\$1417.65	\$1508.11	\$1942.80	\$2030.04
				K	BZLB-2436- K L	1628.56	1719.02	2153.71	2240.95
				F	BZLB-2436-WW F L	N/A	N/A	N/A	2030.04
				6	BZLB-2436- 6 L	1596.11	1686.57	2121.26	2208.50

\*Unfinished Inset Back Wood finger pull (F) (Group B only).

# **Lateral File/Storage Accessories**

### File/Storage Cushion



Actual Height	Nominal Depth	Actual Width	Number <b>1</b>	Fabric G A	Brade B	С	D	E
1.25"(32mm)	18"(457mm)	29.88"(759mm)	BZSC-1830-F	\$511.62	\$615.93	\$702.37	\$795.74	\$ 887.84
	24"(610mm)		BZSC-2430-F	597.68	711.92	799.85	894.77	988.41
1.25"(32mm)	18"(457mm)	35.88"(911mm)	BZSC-1836-F	\$522.54	\$639.45	\$727.81	\$823.22	\$ 917.30
	24"(610mm)		BZSC-2436-F	608.60	735.44	825.29	922.25	1017.87

### **Features**

- Includes one 1.25"(32mm) thick cushion with removable attachment.
- File/Storage cushions are dimensioned to accommodate units with insert back (S) or separately specified proud finished back (A).
- · Field installed.
- · COM yardage:

18"(457mm) x 30"(762mm) - 1.9 yards

18"(457mm) x 36"(914mm) - 2.2 yards

24"(610mm) x 30"(762mm) - 2.5 yards

24"(610mm) x 36"(914mm) - 2.6 yards

## **Specification Tips**

- For use with Compose Storage.
- File/Storage Cushion:
  - -Must be used on top of attached Compose Storage top.
  - May not be placed directly on top of spacers or finished/unfinished tops.
- Not for use with X Series or V Series storage.
- Separately specified storage top is required for use with Lateral File cushion.
- Refer to Specification Guide for planning information.

### To Order, Specify:

1) Product number, including:

## 1 Unit Back Option:

A Proud Finished Back

S Inset Unfinished Back

2) Fabric and color.

### Storage-to-Panel Bracket



		Trim	
Description	Number	Α	В
2-high storage	BZBG-0002	\$91.57	\$96.98
3-high storage/ full height storage	BZBG-0003	91.57	96.98

### **Features**

- Includes one bracket and mounting screws.
- Installs into panel frame attachment slots and attaches to back side of lower storage or full height storage.
- Non-handed.
- Installation requires field drilling which will deface storage unit or finished back.

### **Specification Tips**

- For use with two- and three-high storage units and full height storage with Chamfer leg, plinth or side panel bases; height specific product number.
- Worksurface and lower storage unit must be same nominal depth.
- Designed for use with edgeband worksurfaces.
- · Not for use with:
  - -T-mold or knife edge worksurfaces
  - -X Series or V Series storage
- For use with lower storage with unfinished insert back or separately specified finished proud back.
- Refer to Specification Guide for planning information.

## To Order, Specify:

- 1) Product number.
- 2) Trim color.

# Lateral File Hanging Bar



Description	Number	Price
	BZAH-0030	\$14.06
	BZAH-0036	16.22

# **Features**

- Includes one side-to-side hanging bar.
- Allows for side-to-side letter filing in lateral file drawer.
- · Standard in black finish color only.

# To Order, Specify:

Product number.
 (No finish specification required.)

# **Individual/Common Storage Tops**

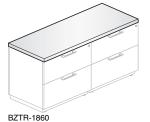
Nominal Depth	Actual Depth	Nominal Width	Laminate Number <b>1</b>		Laminate A	В	Wood Number	00	Wood Group A	Group B
18"(457mm)	17.68"(449mm)	16"(406mm)	BZTR-1816-LJS	s	\$ 97.34	\$157.91	BZTR-1816-WKS		\$256.34	\$271.48
		30"(762mm)	BZTR-1830-LJS	S	132.34	192.91	BZTR-1830-WKS		314.37	331.33
		36"(914mm)	BZTR-1836-LJS	S	147.34	207.91	BZTR-1836-WKS		339.24	356.98
		60"(1524mm)	BZTR-1860-LJS	S	207.34	267.91	BZTR-1860-WKS	S	438.72	459.58
		66"(1676mm)	BZTR-1866-LJS	S	222.34	282.91	BZTR-1866-WKS	S	463.59	485.23
		72"(1829mm)	BZTR-1872-LJS	S	237.34	297.91	BZTR-1872-WKS	S	488.46	510.88
24"(610mm)	23.68"(601mm)	16"(406mm)	BZTR-2416-LJS	S	\$108.38	\$168.95	BZTR-2416-WKS		\$280.37	\$296.29
		30"(762mm)	BZTR-2430-LJS	S	150.74	211.31	BZTR-2430-WKS		354.42	372.68
		36"(914mm)	BZTR-2436-LJS	S	169.42	229.99	BZTR-2436-WKS		387.30	406.60
		60"(1524mm)	BZTR-2460-LJS	S	244.14	304.71	BZTR-2460-WKS	S	518.82	542.28
		66"(1676mm)	BZTR-2466-LJS	S	262.82	323.39	BZTR-2466-WKS	S	551.70	576.20
		72"(1829mm)	BZTR-2472-LJS	S	281.50	342.07	BZTR-2472-WKS	S	584.58	610.12
30"(762mm)	29.68"(754mm)	16"(406mm)	BZTR-3016-LJS	S	\$119.42	\$179.99	BZTR-3016-WKS		\$304.40	\$321.10
36"(914mm)	35.36"(898mm)	30"(762mm)	BZTR-3630-LJS	S	\$187.54	\$248.11	BZTR-3630-WKS		\$434.52	\$455.38
		36"(914mm)	BZTR-3636-LJS	S	213.58	274.15	BZTR-3636-WKS		483.42	505.84
		60"(1524mm)	BZTR-3660-LJS	S	314.06	374.63	BZTR-3660-WKS	S	671.01	699.41
		66"(1676mm)	BZTR-3666-LJS	S	340.10	400.67	BZTR-3666-WKS	S	719.91	749.87
		72"(1829mm)	BZTR-3672-LJS	S	366.14	426.71	BZTR-3672-WKS	S	768.81	800.33
48"(1219mm)	47.36"(1203mm	) 30"(762mm)	BZTR-4830-LJS	S	\$224.34	\$284.91	BZTR-4830-WKS		514.62	538.08
		36"(914mm)	BZTR-4836-LJS	S	257.74	318.31	BZTR-4836-WKS		579.54	605.08
		60"(1524mm)	BZTR-4860-LJS	S	387.66	448.23	BZTR-4860-WKS	S	831.21	864.81
		66"(1676mm)	BZTR-4866-LJS	S	421.06	481.63	BZTR-4866-WKS	S	896.13	931.81
		72"(1829mm)	BZTR-4872-LJS	S	454.46	515.03	BZTR-4872-WKS	S	\$961.05	\$998.81

Individual/Common Storage Tops — For use with Proud Finished Back and Inset **Unfinished Back Units** 



BZTR-1830

BZTR-3660



**Features** 

- Includes 1-3/16"(30mm) thick Individual or Common Storage Top and attachment hardware.
- Available in laminate or wood veneer:
  - -laminate surface with 3mm edgeband on front and back edge; 1mm edgeband on sides.
  - -wood surface with 3mm wood edgeband on front and back; 1mm wood edgeband on sides.
- · Available for storage applications with inset unfinished back or separately specified proud finished back; specify accordingly.
- Common storage tops require all storage units to have the same back option; inset unfinished backs or separately specified proud finished backs.
- Storage tops are dimensioned to accommodate storage units with inset back or separately specified proud finished attached back:
  - -Specify "S" to accommodate storage unit with inset unfinished back.
  - -Specify "A" to accommodate storage units with separately specified proud finished back.

### **Specification Tips**

- Dimensioned for use with Compose Storage only; freestanding application.
- Individual Storage Top for use with a single pedestal, a single storage unit, a single file; lateral, combination or open shelf.
- Common Storage Top is for use with two side-by-side lower storage units in a single row; application may be mirrored for a back-to-back application. For use with storage units or files; lateral, combination or open shelf.
- All storage units must have the same back option in a common storage top application.
- May be used on lower storage with or without spacer.
- · Refer to Specification Guide for planning information.

# To Order, Specify:

# **Laminate Surface**

- 1) Product number, including:
- 1 Unit Back Option:
  - A Proud Finished Back
  - S Inset Unfinished Back
- 2) Laminate surface color.
- 3) Edge trim color.

# **Wood Surface**

- 1) Product number, including:
- 1 Unit Back Option:
  - A Proud Finished Back
  - Inset Unfinished Back
- **2** Grain Direction (30" and 36" widths only)
  - S Side-to-Side
  - C Front-to-Back
- 2) Wood finish for surface/edge.

# **Continuous Storage Tops**

Nominal Depth	Nominal Width	Laminate Number <b>1</b>	Laminate A	В	Wood Number <b>2</b>	Wood Group A	Group B
Side-by-Side							
18"(457mm)	62"(1575mm)	BZTB-1862-LJS S	\$212.34	\$272.91	BZTB-1862-WKS S	\$447.01	\$468.13
	68"(1727mm)	BZTB-1868-LJS S	227.34	287.91	BZTB-1868-WKS S	471.88	493.78
	76"(1930mm)	BZTB-1876-LJS S	247.34	307.91	BZTB-1876-WKS S	505.04	527.98
	88"(2235mm)	BZTB-1888-LJS S	277.34	337.91	BZTB-1888-WKS S	554.78	579.28
	90"(2286mm)	BZTB-1890-LJS S	282.34	342.91	BZTB-1890-WKS S	563.07	587.83
	96"(2438mm)	BZTB-1896-LJS S	297.34	357.91	BZTB-1896-WKS S	587.94	613.48
	102"(2591mm)	BZTB-18A2-LJS S	312.34	372.91	BZTB-18A2-WKS S	612.81	639.13
	108"(2743mm)	BZTB-18A8-LJS S	327.34	387.91	BZTB-18A8-WKS S	637.68	664.78
24"(610mm)	62"(1575mm)	BZTB-2462-LJS S	\$249.14	\$309.71	BZTB-2462-WKS S	\$527.11	\$550.83
	68"(1727mm)	BZTB-2468-LJS S	267.82	328.39	BZTB-2468-WKS S	559.99	584.75
	76"(1930mm)	BZTB-2476-LJS S	291.50	352.07	BZTB-2476-WKS S	601.16	627.22
	88"(2235mm)	BZTB-2488-LJS S	328.86	389.43	BZTB-2488-WKS S	666.92	695.06
	90"(2286mm)	BZTB-2490-LJS S	337.54	398.11	BZTB-2490-WKS S	683.22	711.88
	96"(2438mm)	BZTB-2496-LJS S	356.22	416.79	BZTB-2496-WKS S	716.10	745.80
	102"(2591mm)	BZTB-24A2-LJS S	374.90	435.47	BZTB-24A2-WKS S	748.98	779.72
	108"(2743mm)	BZTB-24A8-LJS S	393.58	454.15	BZTB-24A8-WKS S	781.86	813.64

## Continuous Storage Tops — For use with Proud Finished Back and Inset Unfinished Back Units



BZTB-1862

# Continuous Storage Top Accommodates

Width	Storage Combined Widths
62"	16"/16"/30"
68"	16"/16"/36"
76"	16"/30"/30"
88"	16"/36"/36"
90"	30"/30"/30"
96"	30"/30"/36"
102"	36"/36"/30"
108"(A8)	36"/36"/36"

### **Features**

- Includes 1-3/16(30mm) thick Continuous Storage Top and attachment hardware.
- · Available in laminate or wood veneer:
  - -laminate surface with 3mm edgeband on front and back edge;
     1mm edgeband on sides.
  - -wood veneer surface with 3mm wood edgeband on front and back; 1mm wood edgeband on sides.
- Available for storage applications with inset unfinished back or separately specified proud finished back; specify accordingly.
- Continuous storage tops require all storage units to have the same back option; inset unfinished backs or separately specified proud finished backs.

# **Specification Tips**

- Dimensioned for use with Compose Storage only; freestanding application. For use with pedestal, storage unit or file; lateral, combination or open shelf.
- Continuous Storage Top is for use with three side-by-side lower storage units in a single row application.
- Storage tops are dimensional to accommodate storage units with an inset unfinished back or separately specified proud finished attached back.
  - -Specify "S" to accommodate storage unit with inset unfinished back.
  - -Specify "A" to accommodate storage unit with separately specified proud finished back.
- All storage units must have the same back option in a continuous storage top application.
- May be used on lower storage with or without spacer.
- Refer to Specification Guide for additional planning information.

# To Order, Specify: Laminate Surface

1) Product number, including:

# 1 Unit Back Option:

- A Proud Finished Back
- S Inset Unfinished Back
- 2) Laminate surface color.
- 3) Edge trim color.

### **Wood Surface**

1) Product number, including:

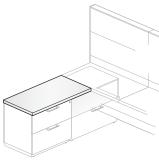
# 1 Unit Back Option:

- A Proud Finished Back
- S Inset Unfinished Back
- 2) Wood finish for surface/edge.

# Off-Modular Storage Tops

Nominal Depth	Actual Depth	Width	Laminate Number <b>1</b>	Laminate A	В	Wood Number	10	Wood Group A	Group B
18"(457mm)	17.68"(449mm)	30"(762mm)	BZTM-1830-LJS S	\$132.34	\$192.91	BZTM-1830-WKS		\$314.37	\$331.33
		36"(914mm)	BZTM-1836-LJS S	147.34	207.91	BZTM-1836-WKS		339.24	356.98
		42"(1067mm)	BZTM-1842-LJS S	162.34	222.91	BZTM-1842-WKS		364.11	382.63
		48"(1219mm)	BZTM-1848-LJS S	177.34	237.91	BZTM-1848-WKS		388.98	408.28
		54"(1372mm)	BZTM-1854-LJS S	192.34	252.91	BZTM-1854-WKS	S	413.85	433.93
24"(610mm)	23.68"(601mm)	30"(762mm)	BZTM-2430-LJS S	\$150.74	\$211.31	BZTM-2430-WKS		\$354.42	\$372.68
		36"(914mm)	BZTM-2436-LJS S	169.42	229.99	BZTM-2436-WKS		387.30	406.60
		42"(1067mm)	BZTM-2442-LJS S	188.10	248.67	BZTM-2442-WKS		420.18	440.52
		48"(1219mm)	BZTM-2448-LJS S	206.78	267.35	BZTM-2448-WKS		453.06	474.44
		54"(1372mm)	BZTM-2454-LJS S	225.46	286.03	BZTM-2454-WKS	S	485.94	508.36
36"(914mm)	35.36"(898mm)	30"(762mm)	BZTM-3630-LJS S	\$187.54	\$248.11	BZTM-3630-WKS		\$434.52	\$455.38
		36"(914mm)	BZTM-3636-LJS S	213.58	274.15	BZTM-3636-WKS		483.42	505.84
		42"(1067mm)	BZTM-3642-LJS S	239.62	300.19	BZTM-3642-WKS		532.32	556.30
		48"(1219mm)	BZTM-3648-LJS S	265.66	326.23	BZTM-3648-WKS		581.22	606.76
		54"(1372mm)	BZTM-3654-LJS S	291.70	352.27	BZTM-3654-WKS	S	630.12	657.22
48"(1219mm)	47.36"(1203mm	) 30"(762mm)	BZTM-4830-LJS S	\$224.34	\$284.91	BZTM-4830-WKS		\$514.62	\$538.08
		36"(914mm)	BZTM-4836-LJS S	257.74	318.31	BZTM-4836-WKS		579.54	605.08
		42"(1067mm)	BZTM-4842-LJS S	291.14	351.71	BZTM-4842-WKS		644.46	672.08
		48"(1219mm)	BZTM-4848-LJS S	324.54	385.11	BZTM-4848-WKS		709.38	739.08
		54"(1372mm)	BZTM-4854-LJS S	357.94	418.51	BZTM-4854-WKS	S	774.30	806.08

# For use in off-modular Proud **Finished Back and Inset Unfinished Back Units**



BZTM-1836

# **Features**

- Includes 1-3/16"(406mm) thick Off-Modular Storage Top and attachment hardware.
- Available in laminate or wood veneer:
  - -laminate surface with 3mm edgeband on front and back edge; 1mm edgeband on sides.
  - -wood veneer surface with 3mm wood edgeband on front and back; 1mm wood edgeband on sides.
- Available for nested storage applications with inset unfinished backs or separately specified proud finished backs; specify
- Off-Modular storage tops require all storage units have the same back option; inset unfinished backs or a separately specified proud finished backs.

## **Specification Tips**

- Dimensioned for use with Compose Storage only. For use with storage units or files; lateral, combination or open shelf.
- Designed for a nested storage application; a portion of the lower storage application is nested beneath a 1 3/16" thick panel mounted Adaptable worksurface.
- Off-Modular Storage Top is for use with:
  - -two side-by-side lower storage units in a single row; one storage unit is nested beneath a panel mounted adaptable worksurface.
  - -two side-by-side lower storage units in a mirrored application; two storage units are nested beneath a panel mounted adaptable worksurface.
- Off-Modular Storage tops are dimensioned to accommodate storage units with an inset unfinished back or separately specified proud finished attached back:
  - -Specify "S" to accommodate storage unit with inset unfinished
  - -Specify "A" to accommodate storage unit with separately specified proud finished back.
- All storage units must have the same back option in an off-modular storage top application.
- Refer to Specification Guide for planning information.

# To Order, Specify:

# **Laminate Surface**

1) Product number, including:

# 1 Unit Back Option:

- A Proud Finished Back
- S Inset Unfinished Back
- 2) Laminate surface color.
- 3) Edge trim color.

### **Wood Surface**

1) Product number, including:

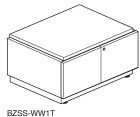
### 1 Unit Back Option:

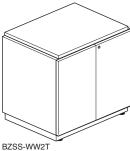
- A Proud Finished Back
- S Inset Unfinished Back

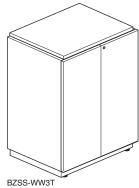
**2 Grain Direction** (30", 36", 42", 48" widths only)

- S Side-to-Side
- C Front-to-Back
- 2) Wood finish for surface/edge.

# **Storage Unit with Doors**







**Note:** Graphics shown with solid spacer and plinth base.

### **Features**

- · Storage Units with doors include:
  - -Matched veneer door fronts.
  - -Standard with finished interior.
  - -Base or leg options.
  - -Floating spacer option has a finished top.
  - -Solid spacer option has an unfinished top.
- Available on:
  - -Laminate case with unfinished inset back and laminate touchlatch doors.
  - Wood case standard with unfinished inset back and wood touch-latch doors.
- Shelves are 0.75"(19mm) thick and adjust 1.26"(32mm) up or down only.
  - -One-high: open interior storage.
  - -Two-high: one adjustable shelf.
  - -Three-high: two adjustable shelves.
- Interior height dimension is based upon leg/base option chosen; refer to Specification Guide.
- Base/Leg Options:
  - -Side Panel Base (E); sides/front extend to floor; side panels are part of case.
  - -Plinth Base with wood edge (Q); requires wood finish.
  - -Plinth Base with plastic edge (L); requires edge trim color.
  - -Chamfer leg (P); requires trim color.
- · Glide adjustment range:
  - –Side Panel Base: 1"(25mm).
- -Plinth Base/Chamfer Leg: 1.25"(32mm).
- Locking Options:
  - -Touch-latch wood doors available with or without lock.
  - -Lock plugs available in chrome or black.
- For lock options, refer to Lock Program Price List.
- Spacer Options:
  - Floating Spacer (F); requires trim color (finished top).
  - -Solid Spacer with wood edge (Q); requires wood edge finish (unfinished top).
  - -Solid Spacer with plastic edge (L); requires edge trim color (unfinished top).
  - -No Spacer (U); no surface specification required (unfinished
  - -No Spacer (N); no surface specification required (finished top).
- Floating and solid spacers are 1 3/16"(30mm) high.
- · Case ships assembled; Spacers and Base/Legs require field installation.

### **Specification Tips**

- Finished Back is separately specified when storage unit back is exposed.
- · Two-high storage unit requires a solid or floating spacer for a 29"(737mm) high Adaptable worksurface.
- · For panel mounted applications; separately specify appropriate attachment brackets for support and load purposes.
- Storage Unit:
  - -with solid spacer are not intended for use with a knife edge Adaptable worksurface due to dimensional differences.
  - -without spacer with finished or unfinished top may be used in a slip-fit or nested Adaptable worksurface application.
  - -without spacer are for use with edgeband Adaptable worksurface only; not intended for use with cascade or knife edges due to dimensional differences.
  - -are not designed for use with T-Mold Adaptable worksurfaces.
- · Counterweight is not needed in a storage unit with doors.
- Side panel base option provides approximately 1-5/8"(41mm) additional interior storage capacity. Refer to Specification Guide for
- · Stack-on Storage:
  - -may be used with one-or two-high storage unit; storage unit and stack-on to be same width.
  - -not for use with three-high storage unit.
- · Refer to Specification Guide for planning information.

### To Order, Specify:

- 1) Product number, including:
- Case Options:
  - **LL** Laminate
  - WW Wood

# 2 Base/Leg Options:

- E Side Panel Base
- Plinth Base/Wood Edge, add \$296.77 list.
- Plinth Base/Plastic Edge, add \$270.30 list.
- P Chamfer Leg, add \$88.25 list.

# O Lock Options:

- L Locking, add \$114.73 list.
- N Non-locking

# 4 Spacer Options:

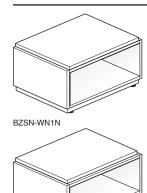
- F Floating Spacer/finished top 18"(457mm) deep, add **\$124.38** list. 24"(610mm) deep, add \$137.36 list.
- Solid Spacer/Wood Edge/ unfinished top, add \$269.32 list.
- Solid Spacer/Plastic Edge/ unfinished top, add \$173.06 list.
- U No Spacer/unfinished top
- N No Spacer/finished top
- 2) Case wood finish or laminate surface color.
- Base/Leg trim color: Base/Leg tillifcolor.
  Side Panel Base (E) - (No finish specification.)
  Plinth Base (Q) - Wood finish
  Plinth Base (L) - Edge trim color.
  Chamfer (P) - Trim color.
- Spacer trim color: Spacer (F) - Trim color Solid Spacer (Q) - Wood edge finish Solid Spacer (L) - Edge trim color.
- 5) Lock plug trim color, if applicable.
- 6) Laminate case edge trim color, if applicable.

# **Storage Unit with Doors**

Actual Height No Spacer	Actual Height w/Spacer	Actual Depth Inset Back*	Actual Width	Number 1 23	Laminate A	В	Wood Group A	Group B
One-High								
14.8"(376mm)	16.0"(406mm)	16.93"(430mm)	29.88"(759mm)	BZSS-1830- 1T	\$1024.90	\$1106.91	\$1423.17	\$1508.56
			35.88"(911mm)	BZSS-1836- 1T	1066.72	1148.73	1482.64	1569.09
		22.93"(582mm)	29.88"(759mm)	BZSS-2430- 1T	1061.75	1143.76	1479.87	1566.46
			35.88"(911mm)	BZSS-2436- 1T	1103.57	1185.58	1539.34	1626.99
Two-High								
26.9"(683mm)	28.0"(711mm)	16.93"(430mm)	29.88"(759mm)	BZSS-1830- 2T	\$1355.87	\$1437.88	\$1754.14	\$1839.53
			35.88"(911mm)	BZSS-1836- 2T	1397.69	1479.70	1813.61	1900.06
		22.93"(582mm)	29.88"(759mm)	BZSS-2430- 2T	1392.72	1474.73	1810.84	1897.43
			35.88"(911mm)	BZSS-2436- 2T	1434.54	1516.55	1870.31	1957.96
Three-High								
38.9"(988mm)	40.1"(1019mm)	16.93"(430mm)	29.88"(759mm)	BZSS-1830- 3T	\$1740.90	\$1822.91	\$2139.17	\$2224.56
			35.88"(911mm)	BZSS-1836- 3T	1782.72	1864.73	2198.64	2285.09
		22.93"(582mm)	29.88"(759mm)	BZSS-2430- 3T	1777.75	1859.76	2195.87	2282.46
			35.88"(911mm)	BZSS-2436- 3T	1819.57	1901.58	2255.34	2342.99

<sup>\*</sup>Unfinished Inset Back

# **Storage Unit without Doors**



BZSN-WN2N

**Note:** Graphics shown with solid spacer and plinth base.

BZSN-WN3N

### **Features**

- · Storage Units without doors include:
  - -Standard with unfinished inset back.
  - -Standard with finished interior.
  - -Base or leg options.
  - -Floating spacer option has a finished top.
  - -Solid spacer option has an unfinished top.
- Shelves are 0.75"(19mm) thick and adjust 1.26"(32mm) up or down only.
  - -One-high: open interior storage.
  - -Two-high: one adjustable shelf.
  - -Three-high: two adjustable shelves.
- Interior height dimension is based upon leg/base option chosen; refer to Specification Guide.
- Base/Leg Options:
  - -Plinth Base with wood edge (Q); requires wood finish.
  - -Plinth Base with plastic edge (L); requires edge trim color.
- -Chamfer leg (P); requires trim color.
- Glide adjustment range:
  - -Side Panel Base: 1"(25mm).
  - -Plinth Base/Chamfer Leg: 1.25"(32mm).
- · Spacer Options:
  - -Floating Spacer (F); requires trim color (finished top).
  - Solid Spacer with wood edge (Q); requires wood edge finish (unfinished top).
  - Solid Spacer with plastic edge (L); requires edge trim color (unfinished top).
  - No Spacer (U); no surface specification required (unfinished top).
- -No Spacer (N); no surface specification required (finished top).
- Floating and solid spacers are 1 3/16"(30mm) high.
- Case ships assembled; Spacers and Plinth Base/Legs require field installation.

### **Specification Tips**

- Finished Back is separately specified when storage unit back is exposed
- Two-high storage unit requires a solid or floating spacer for a 29"(737mm) high Adaptable worksurface.
- For panel mounted applications; separately specify appropriate attachment brackets for support and load purposes.
- Storage Unit without Doors:
  - -with solid spacer is not intended for use with a knife edge Adaptable worksurface due to dimensional differences.
  - -without spacer with finished or or unfinished top may be used in a slip-fit or nested Adaptable worksurface application.
  - -without spacer is for use with edgeband Adaptable worksurface only; not intended for use with cascade or knife edges due to dimensional differences.
- -is not designed for use with T-Mold Adaptable worksurfaces
- Counterweight is not needed in a storage unit.
- Side panel base option provides approximately 1-5/8"(41mm) additional interior storage capacity. Refer to Specification Guide for details.
- · Stack-on Storage:
  - -may be used with one-or two-high storage unit; storage unit and stack-on to be same width.
  - -may not be used with three-high storage unit.
- Refer to Specification Guide for planning information.

### To Order, Specify:

1) Product number, including:

# 1 Case Options:

- **LN** Laminate
- WN Wood

# 2 Base/Leg Options:

- E Side Panel Base
- Q Plinth Base/Wood Edge, add \$296.77 list.
- Plinth Base/Plastic Edge, add \$270.30 list.
- P Chamfer Leg, add \$88.25 list.

# Spacer Options:

- F Floating Spacer/finished top 18"(457mm) deep, add \$124.38 list. 24"(610mm) deep, add \$137.36
- Q Solid Spacer/Wood Edge/ unfinished top, add \$269.32 list.
- L Solid Spacer/Plastic Edge/ unfinished top, add \$173.06 list.
- U No Spacer/unfinished top
- N No Spacer/finished top
- 2) Case wood finish or laminate surface color.
- 3) Base/Leg trim color:
  Side Panel Base (E) (No finish specification.)
  Plinth Base (Q) Wood finish
  Plinth Base (L) Edge trim color.
  Chamfer (P) Trim color.
- Spacer trim color:
   Floating Spacer (F) Trim color
   Solid Spacer (Q) Wood edge finish
   Solid Spacer (L) Edge trim color
- 5) Laminate case edge trim color, if applicable.

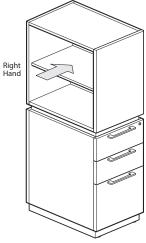
# **Storage Unit without Doors**

Actual Height No Spacer	Actual Height w/Spacer	Nominal Depth Inset Back*	Actual Width	Number <b>1 2 3</b>	Laminate A	В	Wood Group A	Group B
One-High								
14.8"(376mm)	16.0"(406mm)	16"(406mm)	29.88"(759mm)	BZSN-1830- 1N N	\$ 797.64	\$ 861.46	\$1114.27	\$1181.12
			35.88"(911mm)	BZSN-1836- 1N N	842.54	906.36	1171.96	1226.02
		22"(559mm)	29.88"(759mm)	BZSN-2430- 1N N	839.90	903.72	1171.53	1223.38
			35.88"(911mm)	BZSN-2436- 1N N	884.80	948.62	1229.22	1268.28
Two-High								
26.9"(683mm)	28.0"(711mm)	16"(406mm)	29.88"(759mm)	BZSN-1830- 2N N	\$1148.46	\$1212.28	\$1465.09	\$1531.94
			35.88"(911mm)	BZSN-1836- 2N N	1193.36	1257.18	1522.78	1576.84
		22"(559mm)	29.88"(759mm)	BZSN-2430- 2N N	1190.72	1254.54	1522.35	1574.20
			35.88"(911mm)	BZSN-2436- 2N N	1235.62	1299.44	1580.04	1619.10
Three-High								
38.9"(988mm)	40.1"(1019mm)	16"(406mm)	29.88"(759mm)	BZSN-1830- 3N N	\$1459.58	\$1523.40	\$1776.21	\$1843.06
			35.88"(911mm)	BZSN-1836- 3N N	1504.48	1568.30	1833.90	1887.96
		22"(559mm)	29.88"(759mm)	BZSN-2430- 3N N	1501.84	1565.66	1833.47	1885.32
			35.88"(911mm)	BZSN-2436- 3N N	1546.74	1610.56	1891.16	1930.22

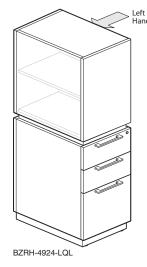
<sup>\*</sup>Unfinished Inset Back



# Personal Storage Tower with Side Bookcase



BZRH-4924-LQR



### **Features**

- · Freestanding Personal Storage Tower with Side Bookcase includes:
  - -Base or leg and drawer pull options.
  - Bookcase with side access.
  - -Wood drawer front edge banding matches wood drawer fronts.
  - -Matched veneer drawer fronts.
  - -Wood English dovetailed Baltic Birch or black miterfold drawer interiors.
  - -Bookcase interior/shelves are same wood/finish specified on case.
- Available on:
  - -Laminate case with back with inset top, drawer fronts and bookcase interior.
  - -Wood case standard with finished wood back, inset top, drawer fronts and bookcase interior.
- · Bookcase includes:

  - -49"/57" high: one adjustable self -65"/73" high: two adjustable shelves
  - -Shelf adjustment: 1.26"(32mm) up or down only
- · Box drawers include one black plastic divider each.
- One black plastic pencil tray included.
- File drawer includes integrated file hanging system and two file hangar bars per drawer for letter front-to-back filing.
- All drawers have full extension slides.
- Standard with single lock; lock plug available in chrome or black.
- For lock options refer to Lock Program Price List.
- · Drawer Options:
  - –Black miterfold (B)
  - -Wood English dovetailed Baltic Birch (W)
- Drawer Pull Options:
  - -Crescent (7), Linear (8) and Classic (9) pulls standard in Brushed Nickel finish (no specification required).
  - -Patterns (6) pull standard in Anodized Aluminum finish (no specification required).
  - -Wood Finger Pull (F) is same wood/finish specified on case (Group B only).
  - -Integrated Aluminum J-Pull (K); aluminum finger pull requires trim color.
- · Base/Leg Options:
  - -Side Panel Base (E); sides/front extend to floor; side panels are part of case.
  - -Plinth Base with wood edge (Q); requires wood finish.
  - -Plinth Base with plastic edge (L); requires edge trim color. -Chamfer leg (P); requires trim color.
- · Glide height adjustment ranges:
  - -Chamfer leg: 1.25"(32mm).
  - -Side Panel Base/Plinth Base: 2"(51mm).
- · Side bookcase orientation:
  - (R) right-hand side of unit
  - (L) left-hand side of unit
- · Spacer Options:
  - -Solid Spacer with wood edge (Q); requires wood finish.
- -Solid Spacer with plastic edge (L); requires edge trim color.
- Solid Spacers are 1 3/16"(30mm) high.
- · Case ships assembled; Base/Legs require field installation.

### **Specification Tips**

- Counterweight is not needed in a personal storage tower.
- Personal Storage Tower heights compliment Compose panel
- Personal Storage Tower with Side Bookcase does not accommodate additional shelves
- Refer to Specification Guide for planning information.

### To Order, Specify:

1) Product number, including:

## Case Options:

- **LL** Laminate
- WW Wood

# 2 Drawer Options:

- **B** Black Miterfold
- W Wood, add \$83.54 list.

# Pull Options:

- 6 Patterns, add \$59.49 list per pull.
- Crescent
- 8 Linear
- 9 Classic
- Wood Finger Pull (Group B only)
- Aluminum J-Pull, add \$70.33 list

# 4 Base/Leg Options:

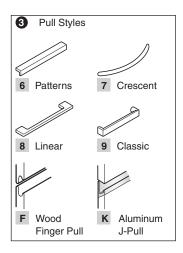
- E Side Panel Base
- Plinth Base/Wood Edge, add \$186.45 list.
- Plinth Base/Plastic Edge, add \$159.97 list.
- P Chamfer Leg, add \$88.25 list.

# **6** Spacer Option:

- Solid Spacer/Wood Edge, add \$156.83.
- Solid Spacer/Plastic Edge, no upcharge.

### **6** Bookcase Orientation:

- R Right hand bookcase
- L Left hand bookcase
- 2) Case wood finish or laminate surface color.
- Base/Leg trim color. Base/Leg tillifcolor.
  Side Panel Base (E) - (No finish specification.)
  Plinth Base (Q) - Wood finish.
  Plinth Base (L) - Edge trim color.
  Chamfer (P) - Trim color.
- Spacer trim color. Solid Spacer (Q) - Wood finish. Solid Spacer (L) - Edge trim color.
- 5) Lock plug trim color.
- 6) Aluminum J-Pull trim color, if applicable.
- 7) Laminate case edge trim color, if applicable.



# **Personal Storage Tower with Side Bookcase**

K   BZRH-4918-   K   L   2117.29   2269.54   2269.54   2	\$2435.93 2646.84 N/A 2614.39 \$2515.37 2726.28 N/A 2693.83 \$2594.81 2805.72 N/A 2773.27 \$2674.25 2885.16 N/A 2852.71 \$2435.93 2646.84 N/A	\$2529.70 2740.61 2529.70 2708.16 \$2623.28 2834.19 2623.28 2801.74 \$2716.86 2927.77 2716.86 2895.32 \$2810.44 3021.35 2810.44 2988.90
F BZRH-4918-WW F L N/A N/A  57"(1448mm) 17.68"(449mm) 15.5"(394mm) Box/Box/File 7,8,9 BZRH-5718- L \$1967.05 \$2124.16 \$35.07 \$2124.16 \$35.07 \$3	N/A 2614.39 \$2515.37 2726.28 N/A 2693.83 \$2594.81 2805.72 N/A 2773.27 \$2674.25 2885.16 N/A 2852.71 \$2435.93 2646.84	2529.70 2708.16 \$2623.28 2834.19 2623.28 2801.74 \$2716.86 2927.77 2716.86 2895.32 \$2810.44 3021.35 2810.44 2988.90
6 BZRH-4918- 6 L 2084.84 2237.09 2	2614.39 \$2515.37 2726.28 N/A 2693.83 \$2594.81 2805.72 N/A 2773.27 \$2674.25 2885.16 N/A 2852.71 \$2435.93 2646.84	2708.16 \$2623.28 2834.19 2623.28 2801.74 \$2716.86 2927.77 2716.86 2895.32 \$2810.44 3021.35 2810.44 2988.90
57"(1448mm)         17.68"(449mm)         15.5"(394mm)         Box/Box/File         7,8,9         BZRH-5718-         L         \$1967.05         \$2124.16         \$35.07         \$35.0	\$2515.37 2726.28 N/A 2693.83 \$2594.81 2805.72 N/A 2773.27 \$2674.25 2885.16 N/A 2852.71 \$2435.93 2646.84	\$2623.28 2834.19 2623.28 2801.74 \$2716.86 2927.77 2716.86 2895.32 \$2810.44 3021.35 2810.44 2988.90
K BZRH-5718- K L 2177.96 2335.07 2	2726.28 N/A 2693.83 \$2594.81 2805.72 N/A 2773.27 \$2674.25 2885.16 N/A 2852.71 \$2435.93 2646.84	2834.19 2623.28 2801.74 \$2716.86 2927.77 2716.86 2895.32 \$2810.44 3021.35 2810.44 2988.90
F BZRH-5718-WW F L N/A N/A 6 BZRH-5718- 6 L 2145.51 2302.62 2 65"(1651mm) 17.68"(449mm) 15.5"(394mm) Box/Box/File 7,8,9 BZRH-6518- L \$2027.72 \$2189.69 \$30.00 2  K BZRH-6518- K L 2238.63 2400.60 2  F BZRH-6518-WW F L N/A N/A 6 BZRH-6518- 6 L 2206.18 2368.15 2 73"(1854mm) 17.68"(449mm) 15.5"(394mm) Box/Box/File 7,8,9 BZRH-7318- L \$2088.39 \$2255.22 \$30.00 2466.13 20	N/A 2693.83 \$2594.81 2805.72 N/A 2773.27 \$2674.25 2885.16 N/A 2852.71 \$2435.93 2646.84	2623.28 2801.74 \$2716.86 2927.77 2716.86 2895.32 \$2810.44 3021.35 2810.44 2988.90
6 BZRH-5718- 6 L 2145.51 2302.62 266.85 2433.68 2 2433.68 2 2 266.85 2433.68 2 2 2 2 2 2 2 2 2 2 2 2 2 2 2 2 2 2 2	2693.83 \$2594.81 2805.72 N/A 2773.27 \$2674.25 2885.16 N/A 2852.71 \$2435.93 2646.84	2801.74 \$2716.86 2927.77 2716.86 2895.32 \$2810.44 3021.35 2810.44 2988.90
65"(1651mm) 17.68"(449mm) 15.5"(394mm) Box/Box/File 7,8,9 BZRH-6518- L \$2027.72 \$2189.69 \$3	\$2594.81 2805.72 N/A 2773.27 \$2674.25 2885.16 N/A 2852.71 \$2435.93 2646.84	\$2716.86 2927.77 2716.86 2895.32 \$2810.44 3021.35 2810.44 2988.90
K   BZRH-6518- K   L   2238.63   2400.60   E   BZRH-6518-WW   F   L   N/A   N/A   N/A	2805.72 N/A 2773.27 \$2674.25 2885.16 N/A 2852.71 \$2435.93 2646.84	2927.77 2716.86 2895.32 \$2810.44 3021.35 2810.44 2988.90
F BZRH-6518-WW F L N/A N/A  73"(1854mm) 17.68"(449mm) 15.5"(394mm) Box/Box/File 7,8,9 BZRH-7318- L \$206.18 2368.15 2  K BZRH-7318- K L \$209.30 2466.13 2  F BZRH-7318-WW F L N/A N/A  6 BZRH-7318- 6 L 2266.85 2433.68 2	N/A 2773.27 \$2674.25 2885.16 N/A 2852.71 \$2435.93 2646.84	2716.86 2895.32 \$2810.44 3021.35 2810.44 2988.90
73"(1854mm)         17.68"(449mm)         15.5"(394mm)         Box/Box/File         7,8,9         BZRH-7318-         L         \$2088.39         \$2255.22         \$30,00           K         BZRH-7318-         K         L         2299.30         2466.13         2466.13         246.13	\$2674.25 2885.16 N/A 2852.71 \$2435.93 2646.84	\$2810.44 3021.35 2810.44 2988.90
K       BZRH-7318-       K       L       2299.30       2466.13       2         F       BZRH-7318-WW       F       L       N/A       N/A         6       BZRH-7318-       6       L       2266.85       2433.68       2	2885.16 N/A 2852.71 \$2435.93 2646.84	3021.35 2810.44 2988.90
F BZRH-7318-WW F L N/A N/A 6 BZRH-7318- 6 L 2266.85 2433.68	N/A 2852.71 \$2435.93 2646.84	2810.44 2988.90
6 BZRH-7318- 6 L <b>2266.85 2433.68</b>	2852.71 \$2435.93 2646.84	2988.90
	\$2435.93 2646.84	
	2646.84	00500 50
<del>, , , , , , , , , , , , , , , , , , , </del>		\$2529.70
K BZRJ-4918- K L <b>2117.29 2269.54 2</b> F BZRJ-4918-WW F L <b>N/A N/A</b>		2740.61 2529.70
	2614.39	2708.16
	\$2515.37	\$2623.28
	2726.28	2834.19
F BZRJ-5718-WW F L N/A N/A	N/A	2623.28
6 BZRJ-5718- 6 L <b>2145.51 2302.62</b>	2693.83	2801.74
65"(1651mm) 17.68"(449mm) 15.5"(394mm) File/File 7,8,9 BZRJ-6518- L \$2027.72 \$2189.69 \$3	\$2594.81	\$2716.86
K BZRJ-6518- K L 2238.63 2400.60 2	2805.72	2927.77
F BZRJ-6518-WW F L N/A N/A	N/A	2716.86
	2773.27	2895.32
	\$2674.25	\$2810.44
	2885.16	3021.35
F BZRJ-7318-WW F L N/A N/A 6 BZRJ-7318- 6 L 2266.85 2433.68 2	N/A 2852.71	2810.44 2988.90
	\$2489.99	\$2593.37
	2700.90	2804.28
F BZRH-4924-WW F L N/A N/A	N/A	2593.37
	2668.45	2771.83
57"(1448mm) 23.68"(601mm) 15.5"(394mm) Box/Box/File 7,8,9 BZRH-5724- L \$2007.87 \$2168.25 \$2007.87	\$2569.43	\$2686.95
K BZRH-5724- K L <b>2218.78 2379.16</b>	2780.34	2897.86
F BZRH-5724-WW F L N/A N/A	N/A	2686.95
	2747.89	2865.41
	\$2648.87	\$2780.53
	2859.78	2991.44
F BZRH-6524-WW F L N/A N/A	N/A	2780.53
	2827.33 \$2728.31	2958.99 \$2874.11
	2939.22	3085.02
F BZRH-7324-WW F L N/A N/A	N/A	2874.11
	2906.77	3052.57
	\$2489.99	\$2593.37
K BZRJ-4924- K L 2158.11 2313.63	2700.90	2804.28
F BZRJ-4924-WW F L N/A N/A	N/A	2593.37
	2668.45	2771.83
	\$2569.43	\$2686.95
	2780.34	2897.86
F BZRJ-5724-WW F L N/A N/A 6 BZRJ-5724- 6 L 2186.33 2346.71	N/A 2747.89	2686.95 2865.41
	\$2648.87	\$2780.53
	2859.78	2991.44
F BZRJ-6524-WW F L N/A N/A	N/A	2780.53
	2827.33	2958.99
	\$2728.31	\$2874.11
	2939.22	3085.02
F BZRJ-7324-WW F L N/A N/A	N/A	2874.11
6 BZRJ-7324- 6 L <b>2307.67 2477.77</b>	2906.77	3052.57

Wood finger pull (F) (Group B only).

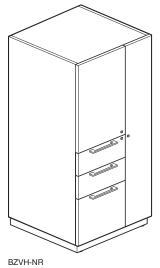
# **Personal Storage Tower with Side Bookcase**

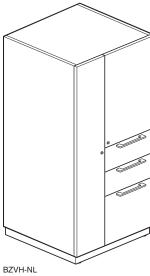
Actual Height	Actual Depth	Actual Width	Description	Pull	Number 16	<b>3 3</b>	4 6	96	Laminate A	В	Wood Group A	Group B
49"(1245mm)	29.68"(754mm)	15.5"(394mm)	Box/Box/File	7,8,9	BZRH-4930-		L		\$1988.02	\$2146.81	\$2544.05	\$2657.04
				K	BZRH-4930-	K	L		2198.93	2357.72	2754.96	2867.95
				F	BZRH-4930-WW	F	L		N/A	N/A	N/A	2657.04
				6	BZRH-4930-	6	L		2166.48	2325.27	2722.51	2835.50
57"(1448mm)	29.68"(754mm)	15.5"(394mm)	Box/Box/File	7,8,9	BZRH-5730-		L		\$2048.69	\$2212.34	\$2623.49	\$2750.62
				K	BZRH-5730-	K	L		2259.60	2423.25	2834.40	2961.53
				F	BZRH-5730-WW	F	L		N/A	N/A	N/A	2750.62
				6	BZRH-5730-	6	L		2227.15	2390.80	2801.95	2929.08
65"(1651mm)	29.68"(754mm)	15.5"(394mm)	Box/Box/File	7,8,9	BZRH-6530-		L		\$2109.36	\$2277.87	\$2702.93	\$2844.20
				K	BZRH-6530-	K	L		2320.27	2488.78	2913.84	3055.11
				F	BZRH-6530-WW	F	L		N/A	N/A	N/A	2844.20
				6	BZRH-6530-	6	L		2287.82	2456.33	2881.39	3022.66
73"(1854mm)	29.68"(754mm)	15.5"(394mm)	Box/Box/File	7,8,9	BZRH-7330-		L		\$2170.03	\$2343.40	\$2782.37	\$2937.78
				K	BZRH-7330-	K	L		2380.94	2554.31	2993.28	3148.69
				F	BZRH-7330-WW	F	L		N/A	N/A	N/A	2937.78
				6	BZRH-7330-	6	L		2348.49	2521.86	2960.83	3116.24
49"(1245mm)	29.68"(754mm)	15.5"(394mm)	File/File	7,8,9	BZRJ-4930-		L		\$1988.02	\$2146.81	\$2544.05	\$2657.04
				K	BZRJ-4930-	K	L		2198.93	2357.72	2754.96	2867.95
				F	BZRJ-4930-WW	F	L		N/A	N/A	N/A	2657.04
				6	BZRJ-4930-	6	L		2166.48	2325.27	2722.51	2835.50
57"(1448mm)	29.68"(754mm)	15.5"(394mm)	File/File	7,8,9	BZRJ-5730-		L		\$2048.69	\$2212.34	\$2623.49	\$2750.62
				K	BZRJ-5730-	K	L		2259.60	2423.25	2834.40	2961.53
				F	BZRJ-5730-WW	F	L		N/A	N/A	N/A	2750.62
				6	BZRJ-5730-	6	L		2227.15	2390.80	2801.95	2929.08
65"(1651mm)	29.68"(754mm)	15.5"(394mm)	File/File	7,8,9	BZRJ-6530-		L		\$2109.36	\$2277.87	\$2702.93	\$2844.20
				K	BZRJ-6530-	K	L		2320.27	2488.78	2913.84	3055.11
				F	BZRJ-6530-WW	F	L		N/A	N/A	N/A	2844.20
				6	BZRJ-6530-	6	L		2287.82	2456.33	2881.39	3022.66
73"(1854mm)	29.68"(754mm)	15.5"(394mm)	File/File	7,8,9	BZRJ-7330-		L		\$2170.03	\$2343.40	\$2782.37	\$2937.78
				K	BZRJ-7330-	K	L		2380.94	2554.31	2993.28	3148.69
	<u> </u>			F	BZRJ-7330-WW	F	L		N/A	N/A	N/A	2937.78
				6	BZRJ-7330-	6	L		2348.49	2521.86	2960.83	3116.24

Wood finger pull (F) (Group B only).

This page intentionally blank

# **Personal Storage Tower with Wardrobe**





Note: Graphics shown with plinth base.

### **Features**

- Freestanding Personal Storage Tower with Wardrobe includes: -Wood or laminate case standard with unfinished inset wood back, inset top, drawer fronts and touch-latch doors.
  - -Base or leg and drawer pull options.
  - -Wardrobe and upper storage units with touch-latch doors.
  - -Wood or laminate drawer front edge banding matches wood or laminate drawer/door fronts.
  - -Matched veneer drawer and door fronts.
  - -Wood English dovetailed Baltic Birch or black miterfold drawer interiors.
  - -Wardrobe/upper storage interiors/shelves are same wood/finish specified on case.
- · Storage unit includes:

  - $-49^{\prime\prime}(1245\text{mm})/57^{\prime\prime}(1448\text{mm})$  high: one adjustable shelf.  $-65^{\prime\prime}(1651\text{mm})/73^{\prime\prime}(1854\text{mm})$  high: two adjustable shelves.
  - -Shelf adjustment: 1.26"(32mm) up or down only.
- Wardrobe includes:
  - -18"(457mm) deep: stainless steel coat hook and one fixed shelf. -24"(610mm)/30"(762mm) deep: chrome coat rod and one fixed
- File drawer includes integrated file hanging system and two file hangar bars per drawer for letter front-to-back filing.
- · All drawers have full extension slides.
- · Drawer Options:
  - -Black miterfold (B)
  - -Wood English dovetailed Baltic Birch (W)
- · Drawer Pull Options:
  - -Crescent (7), Linear (8) and Classic (9) pulls standard in Brushed Nickel finish (no specification required).
  - -Patterns (6) pull standard in Anodized Aluminum finish (no specification required).
  - -Wood Finger Pull (F) is same wood/finish specified on case (Group B only).
  - -Integrated Aluminum J-Pull (K); aluminum finger pull requires trim color.
- Base/Leg Options:
  - -Side Panel Base (E); sides/front extend to floor; side panels are part of case.
  - .-Plinth Base with wood edge (Q); requires wood finish.
  - -Plinth Base with plastic edge (L); requires edge trim color.
  - -Chamfer leg (P); requires trim color.
- Glide adjustment range:
  - -Side Panel Base: 1"(25mm).
- -Plinth Base/Chamfer Leg: 1.25"(32mm).
- Locking Option:
  - -Touch-latch wood doors on wardrobe and storage; both locking or both non-locking.
  - -Drawers standard with single lock.
  - -Lock plugs available in chrome or black.
  - -For Lock options refer to Lock Program Price List.
- · Wardrobe orientation:
  - (R) right-hand side of unit
  - (L) left-hand side of unit
- · Case ships assembled; Base/Legs require field installation.

# **Specification Tips**

- Finished back is separately specified when personal storage tower with wardrobe back is exposed.
- · Counterweight is not needed in a personal storage tower.
- Side panel base option provides approximately 1-5/8"(41mm) additional interior storage capacity on wardrobe side. Refer to Specification Guide for details.
- · Personal Storage Tower with Wardrobe does not accommodate additional shelves

Class TA - SIN 711-3; Discount Group X

Canadian Conversion Factor: Refer to haworth.com/Canada

· Refer to Specification Guide for planning information.

### To Order, Specify:

1) Product number, including:

# Case Options:

- **LL** Laminate
- WW Wood

# 2 Drawer Options:

- **B** Black Miterfold
- W Wood, add \$83.54 list.

# Pull Options:

- 6 Patterns, add \$59.49 list per pull.
- Crescent
- 8 Linear
- 9 Classic
- Wood Finger Pull (Group B only)
- Aluminum J-Pull, add \$70.33 list

# 4 Base/Leg Options:

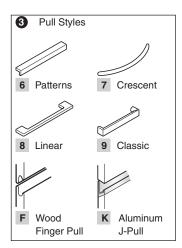
- E Side Panel Base
- Plinth Base/Wood Edge, add \$232.54 list.
- Plinth Base/Plastic Edge, add \$200.10 list.
- P Chamfer Leg, add \$88.25 list.

# 6 Lock Options:

- L Locking, add \$236.10 list.
- N Non-locking

### Wardrobe Orientation:

- R Right hand wardrobe
- L Left hand wardrobe
- 2) Case wood finish or laminate surface color.
- 3) Base/Leg trim color: Base/Leg trim color:
  Side Panel Base (E) - (No finish specification.)
  Plinth Base (Q) - Wood finish.
  Plinth Base (L) - Edge trim color.
  Chamfer (P) - Trim color.
- 4) Lock plug trim color.
- 5) Aluminum J-Pull trim color.
- 6) Laminate case edge trim color, if applicable.



# **Personal Storage Tower with Wardrobe**

Actual Height	Actual Depth	Actual Width	Description	Pull	Number 06	984	6 6	Laminate A	В	Wood Group A	Group B
49"(1245mm)	16.9"(429mm)	23.88"(607mm)	Box/Box/File	7,8,9	BZVH-4918-		N	\$2271.56	\$2443.67	\$2996.38	\$3185.04
				K	BZVH-4918-	K	N	2482.47	2654.58	3207.29	3395.95
				F	BZVH-4918-WW	F	N	N/A	N/A	N/A	3185.04
				6	BZVH-4918-	6	N	2450.02	2622.13	3174.84	3363.50
57"(1448mm)	16.9"(429mm)	23.88"(607mm)	Box/Box/File	7,8,9	BZVH-5718-		N	\$2353.86	\$2532.58	\$3078.68	\$3272.28
				K	BZVH-5718-	K	N	2564.77	2743.49	3289.59	3483.19
				F	BZVH-5718-WW	F	N	N/A	N/A	N/A	3272.28
				6	BZVH-5718-	6	N	2532.32	2711.04	3257.14	3450.74
65"(1651mm)	16.9"(429mm)	23.88"(607mm)	Box/Box/File	7,8,9	BZVH-6518-		N	\$2436.16	\$2621.49	\$3160.98	\$3359.52
				K	BZVH-6518-	K	N	2647.07	2832.40	3371.89	3570.43
				F	BZVH-6518-WW	F	N	N/A	N/A	N/A	3359.52
				6	BZVH-6518-	6	N	2614.62	2799.95	3339.44	3537.98
73"(1854mm)	16.9"(429mm)	23.88"(607mm)	Box/Box/File	7,8,9	BZVH-7318-		N	\$2518.46	\$2710.40	\$3243.28	\$3446.76
		·		K	BZVH-7318-	K	N	2729.37	2921.31	3454.19	3657.67
				F	BZVH-7318-WW	F	N	N/A	N/A	N/A	3446.76
				6	BZVH-7318-	6	N	2696.92	2888.86	3421.74	3625.22
49"(1245mm)	16.9"(429mm)	23.88"(607mm)	File/File	7,8,9	BZVJ-4918-		N	\$2219.71	\$2387.40	\$2927.98	\$3115.54
	,	,		K	BZVJ-4918-	K	N	2430.62	2598.31	3138.89	3326.45
				F	BZVJ-4918-WW	F	N	N/A	N/A	N/A	3115.54
				6	BZVJ-4918-	6	N	2398.17	2565.86	3106.44	3294.00
57"(1448mm)	16.9"(429mm)	23.88"(607mm)	File/File	7,8,9	BZVJ-5718-		N	\$2302.01	\$2476.31	\$3010.28	\$3202.78
	,	,		K	BZVJ-5718-	K	N	2512.92	2687.22	3221.19	3413.69
				F	BZVJ-5718-WW	F	N	N/A	N/A	N/A	3202.78
				6	BZVJ-5718-	6	N	2480.47	2654.77	3188.74	3381.24
65"(1651mm)	16.9"(429mm)	23.88"(607mm)	File/File	7,8,9	BZVJ-6518-		N	\$2384.31	\$2565.22	\$3092.58	\$3290.02
	, ,	,		K	BZVJ-6518-	K	N	2595.22	2776.13	3303.49	3500.93
				F	BZVJ-6518-WW	F	N	N/A	N/A	N/A	3290.02
				6	BZVJ-6518-	6	N	2562.77	2743.68	3271.04	3468.48
73"(1854mm)	16.9"(429mm)	23.88"(607mm)	File/File	7,8,9	BZVJ-7318-		N	\$2466.61	\$2654.13	\$3174.88	\$3377.26
	, ,	,		K	BZVJ-7318-	K	N	2677.52	2865.04	3385.79	3588.17
				F	BZVJ-7318-WW	F	N	N/A	N/A	N/A	3377.26
				6	BZVJ-7318-	6	N	2645.07	2832.59	3353.34	3555.72
49"(1245mm)	22.9"(582mm)	23.88"(607mm)	Box/Box/File	7,8,9	BZVH-4924-		N	\$2318.66	\$2494.52	\$3043.48	\$3234.96
	,	,		K	BZVH-4924-	K	N	2529.57	2705.43	3254.39	3445.87
				F	BZVH-4924-WW	F	N	N/A	N/A	N/A	3234.96
•				6	BZVH-4924-	6	N	2497.12	2672.98	3221.94	3413.42
57"(1448mm)	22.9"(582mm)	23.88"(607mm)	Box/Box/File	7,8,9	BZVH-5724-		N	\$2400.96	\$2583.43	\$3125.78	\$3322.20
	,	,		K	BZVH-5724-	K	N	2611.87	2794.34	3336.69	3533.11
				F	BZVH-5724-WW	F	N	N/A	N/A	N/A	3322.20
				6	BZVH-5724-	6		2579.42	2761.89	3304.24	3500.66
65"(1651mm)	22.9"(582mm)	23.88"(607mm)	Box/Box/File	7,8,9	BZVH-6524-		N	\$2483.26	\$2672.34	\$3208.08	\$3409.44
	, ,	,		K	BZVH-6524-	K	N	2694.17	2883.25	3418.99	3620.35
				F	BZVH-6524-WW		N	N/A	N/A	N/A	3409.44
				6	BZVH-6524-	6	N	2661.72	2850.80	3386.54	3587.90
73"(1854mm)	22.9"(582mm)	23.88"(607mm)	Box/Box/File	7,8,9	BZVH-7324-		N	\$2565.56	\$2761.25	\$3290.38	\$3496.68
	. (,,,,,,,,,,,,,,,,,,,,,,,,,,,,,,,,,,,,	(		K	BZVH-7324-	K		2776.47	2972.16	3501.29	3707.59
				F	BZVH-7324-WW		N	N/A	N/A	N/A	3496.68
				6	BZVH-7324-			2744.02	2939.71	3468.84	3675.14
Wood finger pu	II (F) (Group B only	./\		-							

Wood finger pull (F) (Group B only).

# **Personal Storage Tower with Wardrobe**

Actual Height	Actual Depth	Actual Width	Description	Pull	Number 16	<b>334</b> 5	6	Laminate A	e B	Wood Group A	Group B
49"(1245mm)	22.9"(582mm)	23.88"(607mm)	File/File	7,8,9	BZVJ-4924-		N	\$2266.81	\$2438.25	\$2975.08	\$3165.46
				K	BZVJ-4924-	K N		2477.72	2649.16	3185.99	3376.37
				F	BZVJ-4924-WW	F	1	N/A	N/A	N/A	3165.46
				6	BZVJ-4924-	6 N		2445.27	2616.71	3153.54	3343.92
57"(1448mm)	22.9"(582mm)	23.88"(607mm)	File/File	7,8,9	BZVJ-5724-		N	\$2349.11	\$2527.16	\$3057.38	\$3252.70
				K	BZVJ-5724-	K N		2560.02	2738.07	3268.29	3463.61
				F	BZVJ-5724-WW	F	1	N/A	N/A	N/A	3252.70
				6	BZVJ-5724-	6 N		2527.57	2705.62	3235.84	3431.16
65"(1651mm)	22.9"(582mm)	23.88"(607mm)	File/File	7,8,9	BZVJ-6524-		N	\$2431.41	\$2616.07	\$3139.68	\$3339.94
				K	BZVJ-6524-	K N		2642.32	2826.98	3350.59	3550.85
				F	BZVJ-6524-WW	F	1	N/A	N/A	N/A	3339.94
				6	BZVJ-6524-	6 N		2609.87	2794.53	3318.14	3518.40
73"(1854mm)	22.9"(582mm)	23.88"(607mm)	File/File	7,8,9	BZVJ-7324-		N	\$2513.71	\$2704.98	\$3221.98	\$3427.18
				K	BZVJ-7324-	K N		2724.62	2915.89	3432.89	3638.09
				F	BZVJ-7324-WW	F	1	N/A	N/A	N/A	3427.18
				6	BZVJ-7324-	6 N		2692.17	2883.44	3400.44	3605.64
49"(1245mm)	28.9"(734mm)	23.88"(607mm)	Box/Box/File	7,8,9	BZVH-4930-		N	\$2365.76	\$2545.37	\$3090.58	\$3284.88
				K	BZVH-4930-	K		2576.67	2756.28	3301.49	3495.79
				F	BZVH-4930-WW	F	N	N/A	N/A	N/A	3284.88
				6	BZVH-4930-	6 N		2544.22	2723.83	3269.04	3463.34
57"(1448mm)	28.9"(734mm)	23.88"(607mm)	Box/Box/File	7,8,9	BZVH-5730-		N	\$2448.06	\$2634.28	\$3172.88	\$3372.12
				K	BZVH-5730-	K		2658.97	2845.19	3383.79	3583.03
				F	BZVH-5730-WW	F	N	N/A	N/A	N/A	3372.12
				6	BZVH-5730-	6 N		2626.52	2812.74	3351.34	3550.58
65"(1651mm)	28.9"(734mm)	23.88"(607mm)	Box/Box/File	7,8,9	BZVH-6530-		N	\$2530.36	\$2723.19	\$3255.18	\$3459.36
				K	BZVH-6530-	K		2741.27	2934.10	3466.09	3670.27
				F	BZVH-6530-WW	F	N	N/A	N/A	N/A	3459.36
				6	BZVH-6530-	6 N		2708.82	2901.65	3433.64	3637.82
73"(1854mm)	28.9"(734mm)	23.88"(607mm)	Box/Box/File	7,8,9	BZVH-7330-		N	\$2612.66	\$2812.10	\$3337.48	\$3546.60
				K	BZVH-7330-	K		2823.57	3023.01	3548.39	3757.51
				F	BZVH-7330-WW	F	N	N/A	N/A	N/A	3546.60
				6	BZVH-7330-	6 N		2791.12	2990.56	3515.94	3725.06
49"(1245mm)	28.9"(734mm)	23.88"(607mm)	File/File	7,8,9	BZVJ-4930-		N	\$2313.91	\$2489.10	\$3022.18	\$3215.38
				K	BZVJ-4930-	K N		2524.82	2700.01	3233.09	3426.29
				F	BZVJ-4930-WW	F	1	N/A	N/A	N/A	3215.38
				6	BZVJ-4930-	6 N		2492.37	2667.56	3200.64	3393.84
57"(1448mm)	28.9"(734mm)	23.88"(607mm)	File/File	7,8,9	BZVJ-5730-		N	\$2396.21	\$2578.01	\$3104.48	\$3302.62
				K	BZVJ-5730-	K N		2607.12	2788.92	3315.39	3513.53
				F	BZVJ-5730-WW	F	1	N/A	N/A	N/A	3302.62
				6	BZVJ-5730-	6 N		2574.67	2756.47	3282.94	3481.08
65"(1651mm)	28.9"(734mm)	23.88"(607mm)	File/File	7,8,9	BZVJ-6530-		N	\$2478.51	\$2666.92	\$3186.78	\$3389.86
				K	BZVJ-6530-	K N		2689.42	2877.83	3397.69	3600.77
				F	BZVJ-6530-WW	F	1	N/A	N/A	N/A	3389.86
				6	BZVJ-6530-	6 N		2656.97	2845.38	3365.24	3568.32
73"(1854mm)	28.9"(734mm)	23.88"(607mm)	File/File	7,8,9	BZVJ-7330-		N	\$2560.81	\$2755.83	\$3269.08	\$3477.10
		· · · · · · · · · · · · · · · · · · ·		K	BZVJ-7330-	K N		2771.72	2966.74	3479.99	3688.01
				F	BZVJ-7330-WW	F	1	N/A	N/A	N/A	3477.10
				6	BZVJ-7330-	6 N		2739.27	2934.29	3447.54	3655.56
Mand finance	II (E) (Croup B only										

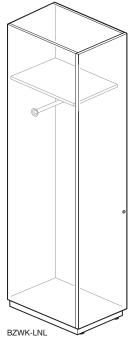
Wood finger pull (F) (Group B only).

This page intentionally blank

# **Wardrobes**







Note: Graphics shown with plinth base.

### **Features**

- · Wardrobe includes:
  - -Wood or laminate case standard with unfinished inset back, inset top and touch-latch door.
  - -Base or leg options.
  - -18" depths include coat hook.
  - -24"/30" depths include coat rod.
- 73" high includes coat rod and one fixed shelf.
  - -Wardrobe interiors/shelves are same wood/finish specified on case.
- · Base/Leg Options:
  - –Side Panel Base (E); sides/front extend to floor; side panels are part of case.
  - -Plinth Base with wood edge (Q); requires wood edge finish.
  - -Plinth Base with plastic edge (L); requires edge trim color.
  - -Chamfer leg (P); requires trim color.
- Glide adjustment range:
  - -Side Panel Base: 1"(25mm).
  - -Plinth Base/Chamfer Leg: 1.25"(32mm).
- Locking Option:
  - -Touch-latch wood door available with or without lock.
  - -Lock plug available in chrome or black.
  - -For lock options, refer to Lock Program Price List.
- Door Swing Orientation:
  - (R) right-hand
  - (L) left-hand
- · Case ships assembled; Base/Legs require field installation.

### **Specification Tips**

- Finished back is separately specified when wardrobe back is exposed.
- · Counterweight is not needed in a wardrobe.
- 12"(305mm) wide wardrobes must be attached to panel or adjacent worksurface or another storage unit.
- Side panel base option provides approximately 1-5/8"(41mm) additional interior storage capacity. Refer to Specification Guide for details.
- · Wardrobe door swing orientation is not field changeable.
- Refer to Specification Guide for planning information.

# To Order, Specify:

- 1) Product number, including:
- 1 Case Options:
  - **LL** Laminate
  - **WW** Wood

# 2 Base/Leg Options:

- E Side Panel Base
- Q Plinth Base/Wood Edge, add \$232.54 list.
- L Plinth Base/Plastic Edge, add \$200.10 list.
- P Chamfer Leg, add \$88.25 list.

# **3** Lock Options:

- L Locking, add \$118.05 list.
- N Non-locking

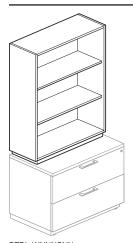
# 4 Door Swing Orientation:

- R Right hand swing
- L Left hand swing
- 2) Case wood finish or laminate surface color.
- Base/Leg trim color
   Side Panel Base (E) (No finish specification.)
   Plinth Base (Q) Wood edge finish.
   Plinth Base (L) Edge trim color.
   Chamfer (P) Trim color.
- 4) Lock plug trim color, if applicable.
- 5) Laminate case edge trim color, if applicable.

# **Wardrobes**

Actual	Actual	Actual		Laminate		Wood	
Height	Depth	Width	Number 0 23	<b>9</b> A	В	Group A	Group B
49"(1245mm)	16.9"(429mm)	11.88"(302mm)	BZWK-4918- NT N	\$1204.73	\$1300.71	\$1854.53	\$1965.96
57"(1448mm)			BZWK-5718- NT N	1287.03	1389.62	1936.83	2053.20
65"(1651mm)			BZWK-6518- NT N	1369.33	1478.53	2019.13	2140.44
73"(1854mm)			BZWK-7318- NT N	1451.63	1567.44	2101.43	2227.68
49"(1245mm)	22.9"(582mm)	11.88"(302mm)	BZWK-4924- NT N	\$1251.83	\$1351.56	\$1901.63	\$2015.88
57"(1448mm)			BZWK-5724- NT N	1334.13	1440.47	1983.93	2103.12
65"(1651mm)			BZWK-6524- NT N	1416.43	1529.38	2066.23	2190.36
73"(1854mm)			BZWK-7324- NT N	1498.73	1618.29	2148.53	2277.60
49"(1245mm)	28.9"(734mm)	11.88"(302mm)	BZWK-4930- NT N	\$1298.93	\$1402.41	\$1948.73	\$2065.80
57"(1448mm)			BZWK-5730- NT N	1381.23	1491.32	2031.03	2153.04
65"(1651mm)			BZWK-6530- NT N	1463.53	1580.23	2113.33	2240.28
73"(1854mm)			BZWK-7330- NT N	1545.83	1669.14	2195.63	2327.52
49"(1245mm)	16.9"(429mm)	17.88"(454mm)	BZWF-4918- NT N	\$1351.46	\$1459.58	\$2001.26	\$2232.73
57"(1448mm)			BZWF-5718- NT N	1433.76	1548.49	2083.56	2319.97
65"(1651mm)			BZWF-6518- NT N	1516.06	1637.40	2165.86	2407.21
73"(1854mm)			BZWF-7318- NT N	1598.36	1726.31	2248.16	2494.45
49"(1245mm)	22.9"(582mm)	17.88"(454mm)	BZWF-4924- NT N	\$1398.56	\$1510.43	\$2048.36	\$2282.65
57"(1448mm)			BZWF-5724- NT N	1480.86	1599.34	2130.66	2369.89
65"(1651mm)			BZWF-6524- NT N	1563.16	1688.25	2212.96	2457.13
73"(1854mm)			BZWF-7324- NT N	1645.46	1777.16	2295.26	2544.37
49"(1245mm)	28.9"(734mm)	17.88"(454mm)	BZWF-4930- NT N	\$1445.66	\$1561.28	\$2095.46	\$2332.57
57"(1448mm)			BZWF-5730- NT N	1527.96	1650.19	2177.76	2419.81
65"(1651mm)			BZWF-6530- NT N	1610.26	1739.10	2260.06	2507.05
73"(1854mm)			BZWF-7330- NT N	1692.56	1828.01	2342.36	2594.29

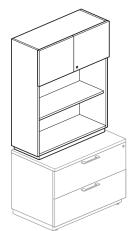
# **Stack-on Storage**



BZDL-WNNNSNN



BZKL-WWFTSLN



BZKL-WWPTSLN

### **Features**

- Stack-on Storage includes:
  - -Wood or laminate case standard with unfinished inset back, inset top with shelf/shelves.
  - -Base reveal/interiors/shelves are same wood/finish specified on case.
- Available with full touch-latch doors, partial touch-latch doors or no doors.
- Shelves adjust in increments of 1.26"(32mm) up or down only.
- · Door height options:
  - -Full height: Full height doors.
  - -Partial Height: Doors on top only.
- -No Doors: Open unit.
- Locking Option:
  - -Touch-latch doors available with or without locks.
  - -Lock plugs available in chrome or black.
  - -For lock options, refer to Lock Program Price List.
- Case shipped assembled.

### **Specification Tips**

- Finished back is separately specified when stack-on storage back is exposed.
- For use with one-or two-high storage unit with spacer and an Adaptable Worksurface or a Compose storage top.
- Lower storage unit does not require a counterweight when used with a Stack-on.
- A Stack-on unit attached to a lower storage unit with spacer and Adaptable Worksurface or Compose storage top will compliment Compose panel heights.
- A Stack-on unit attached to a lower storage unit without spacer with a Compose storage top may be positioned in a freestanding application; height will not align with Compose panel heights.
- Not recommended for use directly on top of a storage unit without spacer.
- Width of Stack-on unit and lower storage unit must be the same.

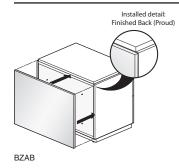
### To Order, Specify:

- 1) Product number, including:
- 1 Locking Option (Doors)
  - L Locking, add \$118.05 list.
  - N None
- 2) Case wood finish or laminate surface color.
- 3) Lock plug trim color, if applicable.
- 4) Laminate case edge trim color, if applicable.

# **Stack-on Storage**

Actual Height	Actual Depth	Actual Width	Laminate Number	Laminate A	В	Wood Number	Wood Group A	Group B
Without Doors								
19"(483mm)	13.3"(338mm)	29.88"(759mm)	BZDL-1930-LNNNSNN	\$ 861.62	\$ 923.40	BZDL-1930-WNNNSNN	\$1149.56	\$1210.23
		35.88"(911mm)	BZDL-1936-LNNNSNN	874.86	936.64	BZDL-1936-WNNNSNN	1180.45	1243.32
27"(686mm)		29.88"(759mm)	BZDL-2730-LNNNSNN	\$ 987.38	\$1049.16	BZDL-2730-WNNNSNN	\$1326.08	\$1388.95
		35.88"(911mm)	BZDL-2736-LNNNSNN	1000.62	1062.40	BZDL-2736-WNNNSNN	1356.97	1422.04
31"(787mm)		29.88"(759mm)	BZDL-3130-LNNNSNN	\$1050.26	\$1112.04	BZDL-3130-WNNNSNN	\$1414.34	\$1478.31
		35.88"(911mm)	BZDL-3136-LNNNSNN	1063.50	1125.28	BZDL-3136-WNNNSNN	1445.23	1511.40
35"(889mm)		29.88"(759mm)	BZDL-3530-LNNNSNN	\$1113.14	\$1174.92	BZDL-3530-WNNNSNN	\$1502.60	\$1567.67
		35.88"(911mm)	BZDL-3536-LNNNSNN	1126.38	1188.16	BZDL-3536-WNNNSNN	1533.49	1600.76
39"(991mm)		29.88"(759mm)	BZDL-3930-LNNNSNN	\$1176.02	\$1237.80	BZDL-3930-WNNNSNN	\$1590.86	\$1657.03
		35.88"(911mm)	BZDL-3936-LNNNSNN	1189.26	1251.04	BZDL-3936-WNNNSNN	1621.75	1690.12
43"(1092mm)		29.88"(759mm)	BZDL-4330-LNNNSNN	\$1238.90	\$1300.68	BZDL-4330-WNNNSNN	\$1679.12	\$1746.39
		35.88"(911mm)	BZDL-4336-LNNNSNN	1252.14	1313.92	BZDL-4336-WNNNSNN	1710.01	1779.48
47"(1194mm)		29.88"(759mm)	BZDL-4730-LNNNSNN	\$1301.78	\$1363.56	BZDL-4730-WNNNSNN	\$1767.38	\$1835.75
		35.88"(911mm)	BZDL-4736-LNNNSNN	1315.02	1376.80	BZDL-4736-WNNNSNN	1798.27	1868.84
55"(1397mm)		29.88"(759mm)	BZDL-5530-LNNNSNN	\$1427.54	\$1489.32	BZDL-5530-WNNNSNN	\$1943.90	\$2014.47
		35.88"(911mm)	BZDL-5536-LNNNSNN	1440.78	1502.56	BZDL-5536-WNNNSNN	1974.79	2047.56
Actual Height	Actual Depth	Actual Width	Laminate Number <b>1</b>	Laminate A	В	Wood Number	Wood Group A	Group B
Full Height Doo	ors							
19"(483mm)	14.3"(363mm)	29.88"(759mm)	BZKL-1930-LLFTS N	\$1171.62	\$1233.40	BZKL-1930-WWFTS N	\$1591.95	\$1672.49
		35.88"(911mm)	BZKL-1936-LLFTS N	1205.83	1267.61	BZKL-1936-WWFTS N	1643.81	1726.55
27"(686mm)		29.88"(759mm)	BZKL-2730-LLFTS N	\$1354.76	\$1416.54	BZKL-2730-WWFTS N	\$1825.85	\$1908.59
		35.88"(911mm)	BZKL-2736-LLFTS N	1388.97	1450.75	BZKL-2736-WWFTS N	1877.71	1962.65
31"(787mm)		29.88"(759mm)	BZKL-3130-LLFTS N	\$1446.33	\$1508.11	BZKL-3130-WWFTS N	\$1942.80	\$2026.64
		35.88"(911mm)	BZKL-3136-LLFTS N	1480.54	1542.32	BZKL-3136-WWFTS N	1994.66	2080.70
35"(889mm)		29.88"(759mm)	BZKL-3530-LLFTS N	\$1537.90	\$1599.68	BZKL-3530-WWFTS N	\$2059.75	\$2144.69
		35.88"(911mm)	BZKL-3536-LLFTS N	1572.11	1633.89	BZKL-3536-WWFTS N	2111.61	2198.75
39"(991mm)		29.88"(759mm)	BZKL-3930-LLFTS N	\$1629.47	\$1691.25	BZKL-3930-WWFTS N	\$2176.70	\$2262.74
		35.88"(911mm)	BZKL-3936-LLFTS N	1663.68	1725.46	BZKL-3936-WWFTS N	2228.56	2316.80
43"(1092mm)		29.88"(759mm)	BZKL-4330-LLFTS N	\$1721.04	\$1782.82	BZKL-4330-WWFTS N	\$2293.65	\$2380.79
		35.88"(911mm)	BZKL-4336-LLFTS N	1755.25	1817.03	BZKL-4336-WWFTS N	2345.51	2434.85
47"(1194mm)		29.88"(759mm)	BZKL-4730-LLFTS N	\$1812.61	\$1874.39	BZKL-4730-WWFTS N	\$2410.60	\$2498.84
		35.88"(911mm)	BZKL-4736-LLFTS N	1846.82	1908.60	BZKL-4736-WWFTS N	2462.46	2552.90
55"(1397mm)		29.88"(759mm)	BZKL-5530-LLFTS N	\$1995.75	\$2057.53	BZKL-5530-WWFTS N	\$2644.50	\$2734.94
		35.88"(911mm)	BZKL-5536-LLFTS N	2029.96	2091.74	BZKL-5536-WWFTS N	2696.36	2789.00
Partial Doors of	n Top							
35"(889mm)	14.3"(363mm)	29.88"(759mm)	BZKL-3530-LLPTS N	\$1476.12	\$1537.90	BZKL-3530-WWPTS N	\$1995.76	\$2080.70
		35.88"(911mm)	BZKL-3536-LLPTS N	1504.80	1566.58	BZKL-3536-WWPTS N	2042.09	2129.23
43"(1092mm)		29.88"(759mm)	BZKL-4330-LLPTS N	\$1599.68	\$1661.46	BZKL-4330-WWPTS N	\$2170.08	\$2257.22
		35.88"(911mm)	BZKL-4336-LLPTS N	1628.36	1690.14	BZKL-4336-WWPTS N	2216.41	2305.75
47"(1194mm)		29.88"(759mm)	BZKL-4730-LLPTS N	\$1661.46	\$1723.24	BZKL-4730-WWPTS N	\$2257.24	\$2345.48
		35.88"(911mm)	BZKL-4736-LLPTS N	1690.14	1751.92	BZKL-4736-WWPTS N	2303.57	2394.01
55"(1397mm)		29.88"(759mm)	BZKL-5530-LLPTS N	\$1785.02	\$1846.80	BZKL-5530-WWPTS N	\$2431.56	\$2522.00
		35.88"(911mm)	BZKL-5536-LLPTS N	1813.70	1875.48	BZKL-5536-WWPTS N	2477.89	2570.53

# **Finished Back**



Nominal Height	Nominal Width	Number <b>1</b>	2	Laminate A	В	Wood Group A	Group B
One-High							
14"(356mm)	15.5"(394mm)	BZAB-0116-	S	\$137.96	\$149.02	\$196.86	\$208.68
	30"(762mm)	BZAB-0130-	S	149.56	161.54	213.48	226.30
	36"(914mm)	BZAB-0136-	S	154.54	166.91	220.60	233.85
One and One-Half-H	igh						
20"(508mm)	15.5"(394mm)	BZAB-0016-	S	\$143.64	\$155.15	\$205.00	\$217.31
	30"(762mm)	BZAB-0030-	S	160.22	173.05	228.74	242.48
	36"(914mm)	BZAB-0036-	S	167.32	180.71	238.92	253.27
Two-High							
26"(660mm)	15.5"(394mm)	BZAB-0216-	S	\$149.33	\$161.29	\$213.14	\$225.94
	30"(762mm)	BZAB-0230-	S	170.88	184.55	244.01	258.66
	36"(914mm)	BZAB-0236-	S	180.11	194.52	257.24	272.69
Three-High							
38"(965mm)	30"(762mm)	BZAB-0330-	S	\$192.19	\$207.55	\$274.54	\$291.03
	36"(914mm)	BZAB-0336-	S	205.68	222.12	293.87	311.53
Personal Storage To	wer with Wardrobe						
49"(1245mm)	24"(610mm)	BZAB-4924-	S	\$194.32	\$209.85	\$277.59	\$294.26
57"(1448mm)		BZAB-5724-	S	205.68	222.12	293.87	311.53
65"(1651mm)		BZAB-6524-	S	217.05	234.39	310.15	328.79
73"(1854mm)		BZAB-7324-	S	228.42	246.66	326.43	346.05
Stack-On Storage							
19"(483mm)	30"(762mm)	BZAB-1930-	S	\$158.44	\$171.13	\$226.20	\$239.79
	36"(914mm)	BZAB-1936-	S	165.19	178.41	235.87	250.03
27"(686mm)	30"(762mm)	BZAB-2730-	S	\$172.65	\$186.47	\$246.55	\$261.36
	36"(914mm)	BZAB-2736-	S	182.24	196.82	260.29	275.93
31"(787mm)	30"(762mm)	BZAB-3130-	S	\$179.76	\$194.13	\$256.73	\$272.15
	36"(914mm)	BZAB-3136-	S	190.77	206.02	272.50	288.87
35"(889mm)	30"(762mm)	BZAB-3530-	S	\$186.86	\$201.80	\$266.90	\$282.94
	36"(914mm)	BZAB-3536-	S	199.29	215.22	284.71	301.82
39"(991mm)	30"(762mm)	BZAB-3930-	S	\$193.96	\$209.47	\$277.08	\$293.73
	36"(914mm)	BZAB-3936-	S	207.82	224.42	296.92	314.76
43"(1092mm)	30"(762mm)	BZAB-4330-	S	\$201.07	\$217.14	\$287.26	\$304.51
	36"(914mm)	BZAB-4336-	S	216.34	233.62	309.14	327.71
47"(1194mm)	30"(762mm)	BZAB-4730-	S	\$208.17	\$224.81	\$297.43	\$315.30
	36"(914mm)	BZAB-4736-	S	224.87	242.83	321.35	340.65
55"(1397mm)	30"(762mm)	BZAB-5530-	S	\$222.38	\$240.14	\$317.78	\$336.88
	36"(914mm)	BZAB-5536-	S	241.92	261.23	345.77	366.54
Wardrobes							
49"(1245mm)	12"(305mm)	BZAB-4912-	S	\$159.51	\$172.28	\$227.73	\$241.40
	18"(457mm)	BZAB-4918-	S	176.91	191.07	252.66	267.83
57"(1448mm)	12"(305mm)	BZAB-5712-	S	\$165.19	\$178.41	\$235.87	\$250.03
	18"(457mm)	BZAB-5718-	S	185.44	200.27	264.87	280.78
65"(1651mm)	12"(305mm)	BZAB-6512-	S	\$170.88	\$184.55	\$244.01	\$258.66
	18"(457mm)	BZAB-6518-	S	193.96	209.47	277.08	293.73
73"(1854mm)	12"(305mm)	BZAB-7312-	S	\$176.56	\$190.68	\$252.15	\$267.29
	18"(457mm)	BZAB-7318-	S	202.49	218.67	289.29	306.67

### **Features**

- Includes 3/4"(19mm) thick finished back and attachment hardware for use with Compose storage units:
  - -pedestals, files; lateral or open, combination, storage units, personal storage towers with wardrobe, wardrobes and stack-on storage.
- For use with a single unit in a side-by-side application.
- Field installed.

### **Specification Tips**

- Provides a finished back panel in an exposed storage back application.
- Provides a finished back in a storage supported convergent worksurface application.
- Finished Back adds .75"(19mm) to depth of the unfinished inset back storage unit.
- Refer to Specification Guide for planning information.

## To Order, Specify:

1) Product number, including:

# Back Options:

- **L** Laminate
- **W** Wood

# 2 Unit Base Type:

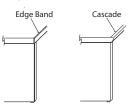
- E Side Panel Base
- M Legs/Plinth Base
- 2) Wood or laminate surface color.
- 3) Laminate back edge trim color, if applicable.



# **Worksurface Support Panel**

#### Worksurface Support Panel -For use with Panel Mounted **Adaptable Worksurfaces**







Height	Thickness	Depth	Number <b>1</b>	Laminat A	e B	Wood Group A	Group B
Laminate		•					-
26.5"(673mm)	1.5"(38mm)	18"(457mm)	ZZFS-1827-LNE	\$298.97	\$316.62	N/A	N/A
		24"(610mm)	ZZFS-2427-LNE	322.72	341.71	N/A	N/A
		30"(762mm)	ZZFS-3027-LNE	346.47	366.80	N/A	N/A
27.5"(699mm)	1.5"(38mm)	18"(457mm)	ZZFS-1800-LNE	\$291.37	\$312.19	N/A	N/A
		24"(610mm)	ZZFS-2400-LNE	313.87	333.01	N/A	N/A
		30"(762mm)	ZZFS-3000-LNE	336.37	353.83	N/A	N/A
Wood							
26.5"(673mm)	1.5"(38mm)	18"(457mm)	ZZFS-1827-WNE	N/A	N/A	\$522.93	\$537.26
		24"(610mm)	ZZFS-2427-WNE	N/A	N/A	557.87	573.88
		30"(762mm)	ZZFS-3027-WNE	N/A	N/A	592.81	610.50
27.5"(699mm)	1.5"(38mm)	18"(457mm)	ZZFS-1800-WNE	N/A	N/A	\$506.73	\$556.58
		24"(610mm)	ZZFS-2400-WNE	N/A	N/A	535.71	589.34
		30"(762mm)	ZZFS-3000-WNE	N/A	N/A	564.69	622.10

#### **Features**

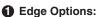
- · Includes worksurface support panel with glides and mounting hardware.
- · Available in laminate or wood:
  - -Laminate or wood surfaces with plastic or wood edge trim, 3mm radiused user edge provides soft access to knee space.
- · Installs in Compose System panel frame component slots and attaches under the end of a worksurface.
- Provides full support for one end of equal depth worksurfaces.
- · Recommended in heavy loading conditions.
- Non-handed design may be installed in left-hand, right-hand or shared configuration.
- Adjustable glides provide a maximum of 2-1/2"(63mm) of height adjustment.

#### **Specification Tips**

- · Specify worksurface support panel to match worksurface edge
- 26.5"(673mm) high support panel used with 1-3/16"(30mm) thick worksurface provides 28"(711mm) user height worksurface; intended for a nested application.
- 27.5"(699mm) high support panel used with 1-3/16"(30mm) thick worksurface provides 29"(737mm) user height worksurface.
- · Refer to Specification Guide for planning information.

#### To Order, Specify: **Laminate Surface**

1) Product number, including:



J Edgeband

Cascade

F Knife

- 2) Laminate surface color.
- 3) Edge trim color.

#### **Wood Surface**

1) Product number, including:

#### Edge Options:

K Wood Edgeband

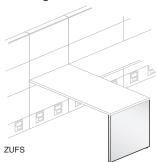
M Wood Cascade

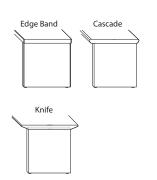
U Knife Edge

2) Wood finish for surface/edge.

# **Worksurface Support End**

#### Desk Height – Worksurface Support End — For use with Convergent Worksurface





Height	Thickness	Depth	Number <b>1</b>		Laminat A	e B	Wood Group A	Group B
Laminate								
26.5"(673mm)	1.5"(38mm)	24"(610mm)	ZUFS-2427-LNF	S	\$206.81	\$271.51	N/A	N/A
		30"(762mm)	ZUFS-3027-LNF	S	234.53	299.23	N/A	N/A
		36"(914mm)	ZUFS-3627-LNF	S	262.25	326.95	N/A	N/A
27.5"(699mm)	1.5"(38mm)	24"(610mm)	ZUFS-2428-LNF	S	\$213.74	\$278.44	N/A	N/A
		30"(762mm)	ZUFS-3028-LNF	S	241.46	306.16	N/A	N/A
		36"(914mm)	ZUFS-3628-LNF	S	269.18	333.88	N/A	N/A
Wood								
26.5"(673mm)	1.5"(38mm)	24"(610mm)	ZUFS-2427-WNF	S	N/A	N/A	\$407.87	\$456.42
		30"(762mm)	ZUFS-3027-WNF	S	N/A	N/A	456.41	525.78
		36"(914mm)	ZUFS-3627-WNF	S	N/A	N/A	504.95	595.14
27.5"(699mm)	1.5"(38mm)	24"(610mm)	ZUFS-2428-WNF	S	N/A	N/A	\$419.42	\$472.59
		30"(762mm)	ZUFS-3028-WNF	S	N/A	N/A	467.96	541.95
		36"(914mm)	ZUFS-3628-WNF	S	N/A	N/A	516.50	611.31

#### **Features**

- Includes one worksurface support end with glides and attachment hardware.
- Installs beneath adaptable convergent worksurface.
- Available in laminate or wood:
  - -Laminate or wood surfaces with plastic or wood edge trim, 3mm radiused user edge provides soft access to knee space.
- Adjustable glides provides a maximum of 2-1/2" (64mm) height adjustment range.
- · Non-handed design.

#### **Specification Tips**

- Provides full support for one end of equal depth adaptable convergent worksurface.
- Specify worksurface support end to match adaptable convergent worksurface edge option.
- Refer to Specification Guide for planning information.

## To Order, Specify:

#### **Laminate Surface**

1) Product number, including:

## 1 Edge Options:

- J Edgeband
- V Cascade
- F Knife
- 2) Laminate surface color.
- 3) Edge trim color.

#### **Wood Surface**

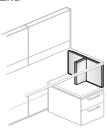
1) Product number, including:

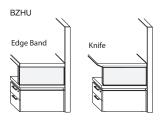
#### 1 Edge Options:

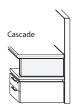
- K Wood Edgeband
- M Wood Cascade
- U Knife Edge
- 2) Wood finish for surface/edge.

# **Worksurface Support End**

#### **One-high Worksurface Support End**







Height	Nominal Depth	Number <b>1</b>	Laminate A	В	Wood Group A	Group B
Laminate						
11"(279mm)	18"(457mm)	BZHU-1811-LNF	\$225.06	\$242.71	N/A	N/A
	24"(610mm)	BZHU-2411-LNF	241.77	260.76	N/A	N/A
	30"(762mm)	BZHU-3011-LNF	258.48	278.81	N/A	N/A
	36"(914mm)	BZHU-3611-LNF	275.19	296.86	N/A	N/A
12"(305mm)	18"(457mm)	BZHU-1812-LNF	\$225.06	\$242.71	N/A	N/A
	24"(610mm)	BZHU-2412-LNF	241.77	260.76	N/A	N/A
	30"(762mm)	BZHU-3012-LNF	258.48	278.81	N/A	N/A
	36"(914mm)	BZHU-3612-LNF	275.19	296.86	N/A	N/A
Wood						
11"(279mm)	18"(457mm)	BZHU-1811-WNF	N/A	N/A	\$385.03	\$394.95
	24"(610mm)	BZHU-2411-WNF	N/A	N/A	412.93	424.53
	30"(762mm)	BZHU-3011-WNF	N/A	N/A	440.83	454.11
	36"(914mm)	BZHU-3611-WNF	N/A	N/A	468.73	483.69
12"(305mm)	18"(457mm)	BZHU-1812-WNF	N/A	N/A	\$385.03	\$394.95
	24"(610mm)	BZHU-2412-WNF	N/A	N/A	412.93	424.53
	30"(762mm)	BZHU-3012-WNF	N/A	N/A	440.83	454.11
	36"(914mm)	BZHU-3612-WNF	N/A	N/A	468.73	483.69

#### **Features**

• Includes finished T-shaped support end panel and attachment hardware.

- Available in laminate or wood:
  - -Laminate or wood surfaces with plastic or wood edgeband trim.
- Edge Options must match panel mounted worksurface edge.
- Provides worksurface end support; used with one-high storage.
- · Non-handed design.

#### **Specification Tips**

- One-high lower storage unit
  - -Must have a separately specified Compose Storage top; attaches to lower storage unit at bench height.
  - -May have finished or unfinished top or a spacer.
- · One-high worksurface support end does not attach into Compose panel slots.
- Refer to Specification Guide for planning information.

#### To Order, Specify: **Laminate Surface**

1) Product number, including:

### 1 Edge Options:

J Edgeband

Cascade

F Knife

- 2) Laminate surface color.
- 3) Edge trim color.

#### **Wood Surface**

1) Product number, including:

#### 1 Edge Option

K Wood Edgeband

M Wood Cascade

U Knife Edge

2) Wood finish for surface/edge.

# **Preferred Finishes**

	Worksurface Support Storage Tops	Edge Trim: Storage Tops/ Solid Spacer Edge (L)/ Plinth Base Edge (L)	Floating Spacer; Legs; Aluminum J-Pull	Lock Plugs
Paint — Grade A	·	·		
Cocoa			TR-C1	
Textured Paint — Grade	A	·		
Cement			TR-TY	
Grout			TR-TG	
Pitch			TR-TF	
Plaster			TR-TW	
Accent Paint — Grade B		·		
Accent Blue			TR-1C	
Accent Green			TR-1G	
Accent Orange			TR-1E	
Accent Red			TR-1F	
Metallic Paint — Grade B	·	·		•
Champagne			TR-MC	
Dark Bronze Metallic			TR-DM	
Hellenic			TR-HE	
Silver			TR-LE	
Textured Metallic Paint —	Grade B	·		•
Argent			TR-AR	
Alloy			TR-AL	
Hellenic			TR-HE	
Laminate - Solid — Grade	A	·		
Linen	H-WL	HP-WL		
Platinum	H-3P	HP-3P		
Putty	H-AA	HP-AA		
Laminate - Premium Wood	Grain — Grade B			
Brazilwood	H-KA	HP-KA		
Colombian Walnut	H-KG	HP-KG		
New Age Oak	H-KC	HP-KC		
River Cherry	H-KD	HP-KD		
Sanara	H-KE	HP-KE		
Williamsburg Cherry	H-KF	HP-KF		
Lock Plugs				
Black				LR-BL
Chrome				LR-BP

Alert:
These materials are current, however they are being considered for future obsolescence due to low volume.
Gunmetal TR-MG

# **Legacy Finishes**

	Worksurface Supports Storage Tops	Edge Trim: Storage Tops/ Solid Spacer Edge (L)/ Plinth Base Edge (L)	Floating Spacer; Legs; Aluminum J-Pull
Paint — Grade A			
Beige			TR-R
Chalk			TR-AK
Charcoal			TR-K
Graphite			TR-J
Gray Tone			TR-G
Putty			TR-AA
Smoke			TR-E
Laminate - Solid — Grade	A	·	
Beige	H-34	HP-34	
Chalk	H-AK	HP-AK	
Charcoal	H-8J	HP-8J	
Graphite	H-3J	HP-3J	
Gray Tone	H-62	HP-62	
Smoke	H-3E	HP-3E	
Laminate - Wood — Grade	A	·	
Maple	H-AE	HP-AE	
Amber Cherry	H-AM	HP-AM	

# Alert: These materials are current, however they are being considered for future obsolescence due to low volume. Medium Cherry H-AD Barley Grain H-DH Oats Grain H-DE Owl Nest H-EK Quail Nest H-EC Rhea Nest H-ED Robin Nest H-EA Grey Spex H-22 White Spex H-21

# **Wood Finishes**

Wood Group	Veneer Type	Variety	Cutting Technique	Surface	Matching Technique	Grain Direction Case/Door/ Drawer Front	Finish Name/ Color	Specification Number
Α	Double	Obeche	Double Cut	Open Pore	N/A	Vertical	Applegate	2P-RL
	Cut						Beachwood	WL-RL
							Butternut	2R-RL
							Ebony	WJ-RE
							Echo	2N-RL
							Melba	WE-RT
							Sorrel	WF-RC
							Wenge	WC-RW
В	Natural	Maple	Plain Sliced	Open Pore	Book rotate on tops	Vertical	Light Maple	VP-LM
					Slip match all other		Natural Maple	VP-N
					surfaces		Sand on Maple	VP-AD
	Natural	Cherry	Plain Sliced	Open Pore	Book rotate on tops	Vertical	Amber on Cherry	VC-CA1
					Slip match all other		American on Cherry	VC-W23
					surfaces		Caramel Cherry	VC-W33
							Heritage Cherry	VC-W30
							Pacific Cherry	VC-W32
	Natural	Walnut	Plain Sliced	Open Pore	Book rotate on tops	Vertical	Espresso on Walnut	VR-W15
					Slip match all other		Retro on Walnut	VR-W31
					surfaces		Mahogany Satin on Walnut	VR-W21
							Naturally Walnut	VR-W12
В	Quarter Cut	Anegre	Quarter Cut	Open Pore	N/A	Vertical	Espresso on QC Anegre	NP-W15
							Golden on QC Anegre	NP-W08
							Light on QC Anegre	NP-W07
	Quarter Cut	Cherry	Quarter Cut	Open Pore	N/A	Vertical	Medium on QC Cherry	NX-U
	Quarter Cut	Maple	Quarter Cut	Open Pore	N/A	Vertical	Natural QC Maple	NM-N
	Quarter Cut	Walnut	Quarter Cut	Open Pore	N/A	Vertical	Espresso on QC Walnut	NW-W15
							Retro on QC Walnut	NW-W31
В	Rift Cut	White Oak	Rift Cut	Open Pore	N/A	Vertical	Espresso on Rift Cut White Oak	NR-W15

Finger Pull (F) and profiled edges available in Group B wood only

Forest Stewardship Council (FSC) Statement:
In our continuing support of sustainable forestry and responsible purchasing, Haworth North America is offering FSC certified wood products at no up-charge. By providing FSC certified material, Haworth is supporting our client's green building goals and demonstrating our collective commitment to source materials more sustainably.

Haworth will provide to you the necessary FSC-certified paperwork with your shipment. For more information, FAQs, and a complete FSC product list (including product exceptions), go to the Library and search FSC.

Alert:
These materials are current, however they are being considered for future obsolescence due to low volume.
Crown on Cherry VC-W24
Cordovan on Walnut VR-W13

# **Seating Fabrics/Color Legend**

- The following fabrics are available on the Compose Storage Cushions.
- d = Directional fabric

Fabric and finish availability as well as technical information are subject to change; refer to surfaces.haworth.com for current information.

	n = Non-directional fabric		
Fabric Grade: A d BARQUE	Fabric Grade: A d	Fabric Grade: B	Fabric Grade: D (1) COTSWOLD
31% Recycled Polyester,	100% Polyester	100% Eco	100% Wool
69% Polyester,	1N-1 Beeline	Intelligent Polyester	JB-AN Anquilla
(31% REPREVE®)	1N-4 Birdseye	MBDC Certified Cradle to Cradle Gold	JB-BR Bottlegrass
7-AH Ash	1N-3 Border	1W-12 Black Cow	JB-CA Camp
	1N-2 Compass	1W-8 Blue Moon	JB-DN Dandelion
7-AS Aspen	1N-5 Panorama	1W-13 Boilermaker	JB-ED Editor Blue
7-BR Birch	1N-8 Skyline	1W-1 Bubbly	JB-GS Goldfish
7-BW Black Walnut	1N-6 Sweep	1W-3 Gibson	JB-HA Heart
7-CN Chestnut	1N-7 Vista	1W-4 Grasshopper	JB-KE Kokanee
7-GO Golden Oak	THE PROJECT	1W-7 Lounge 1W-16 Margarita	JB-NE Nettle Bellflower JB-PL Pickeral Weed
7-RB Redbud	Fabric Grade: A (d)	1W-16 Margarita 1W-10 Martini	JB-SA Sand
7-WL Willow	TELLURE	1W-14 Mojito	JB-SD Silver Dollar
	100% Polyester	1W-11 Old Fashion	JB-SU Silverbush
Fabric Grade: A (d)	3A-31 Aegean	1W-6 Pink Squirrel	JB-SC Soft Charcoal
COBBLESTONE	3A-18 Black	1W-15 Sidecar	JB-TR Tree
65% Post Industrial	3A-20 Burgundy	1W-9 Stinger	JB-WE Wheaton
Recycled Polyester	3A-20 Burgundy 3A-40 Chocolate	1W-2 Stout	
		1W-5 Swizzle	Fabric Grade: D d
35% Post Consumer	,	<b>5.1.2.1.5</b> ()	TANGRAM
Recycled Polyester	3A-22 Galaxy	Fabric Grade: B d	57% Polyester/
MG-A Alley	3A-42 Geranium	LEEF	28% Post Industrial
MG-AV Avenue	3A-36 Grass	49% Post Industrial	Recycled Polyester/
MG-C Courtyard	3A-35 Ivory	Recycled Polyester, 51% Post Consumer	15% Post Consumer Recycled Polyester/
MG-M Metropolitan	3A-23 Jodhpurs	Recycled Polyester	LV-CL Clue
MG-PW Pathway	3A-33 Miami	ML-A Aspen	LV-EN Enigma
MG-PA Pavers	3A-19 Navy	ML-B Beet	LV-GU Guess
MG-P Plaza	3A-6 Nickel	ML-C Coca	LV-MA Maze
MG-S Stickball	3A-34 Ocean	ML-CN Coconut	LV-MU Muse
MG-V Venezia	3A-32 Sky	ML-F Fennel	LV-MT Mystery
WG-V VEHEZIA	3A-38 Slate	ML-HE Henna	LV-MY Mystify
Fabria Crada: A	3A-37 Spring	ML-H Hosta	LV-UT Outline
Fabric Grade: A (d)	3A-39 Steel	ML-HY Hydrangea	LV-PE Perplex
DOTTIE	3A-41 Sunflower	ML-M Moonflower	LV-PC Pieces
89% Post Industrial	3A-43 Tomato	ML-PE Petunia	LV-PU Puzzle
Recycled Polyester,	Fabric Grade: A (d)	ML-P Pumpkin	LV-RD Riddle
11% Post Consumer	TWIST	ML-S Sunflower	LV-SC Scrabble
Recycled Polyester	_	ML-V Violet	LV-SL Solve
ME-CA Calico	80% Post Consumer	Fabric Grade: B d	LV-TE Teaser
ME-C Chads	Recycled Polyester,	MOODRING	LV-TR Trick
ME-DD Dew Drops	20% from Rayon Bamboo	100% Recycled Polyester	Fabric Grade: E (d)
ME-F Flecks	MM-AS And Shout	NQ-4 Calm	BRISA FAUX LEATHER
ME-M Morse	MM-C Coil	NQ-24 Cheerful	100% Polyurethane face,
ME-P Pip	MM-CS Corkscrew	NQ-3 Cool	100% Reinforced Rayon Backing
ME-PD Polka Dots	MM-CU Curl	NQ-21 Grounded	XG-23 Apple Green
ME-R Roulette	MM-D DNA	NQ-25 Happy	XG-22 Ashen
ME-T Tabby	MM-I Ivy	NQ-22 Inspired	XG-3 Aztec
ME-Y Yahtzee	MM-P Plot	NQ-23 Intense	XG-28 Birch
	MM-SW Sidewinder	NQ-8 Joy ■ NQ-10 Liberate ■	XG-12 Black Onyx
Fabric Grade: A (d)	MM-S Snail	NQ-10 Liberate ■ NQ-28 Peaceful	XG-25 Blossom
GAUGE	MM-SP Spire	NQ-26 Restful	XG-5 Cambridge Blue
100% Recycled Polyester	MM-WH Whirlpool	NQ-27 Zen	XG-26 Coffee Bean
1X-5 Depth	MM-W Winding		XG-20 New Sand
1X-4 Gas		Fabric Grade: B (d)	XG-18 Night Navy
1X-11 Narrow		TECH	XG-21 Pompeian Red
1X-8 Pressure		100% Post Consumer	XG-1 Salsa XG-27 Shitake
1X-2 Rain		Recycled Polyester	XG-24 Skyway
1X-12 Sea		MV-AI A.I.	XG-24 Skyway XG-17 Sterling Blue
1X-13 Standard		MV-AN Anatomy	XG-17 Sterling Blue XG-13 White
1X-10 Test		MV-A Aviation MV-B Bionics	
1X-3 Time		MV-C Cosmos	
1X-9 Water		MV-D Disc	
1X-6 Weather		MV-E Electric	
1X-1 Wind		MV-F Forestry	
1X-7 Wire		MV-L Logic	
		MV-P Optics	
		MV-RA Radio	
		MV-B Bocket	

Rocket Sci-Fi Skill

Theory Zoology

MV-S MV-T

# **Seating Fabrics/Color Legend**

ALERT: These materials are current, however they are being considered for future obsolescence due to low volume.

Fabric	Grade: A
ESOTE	RIA
52% Ny	lon,
31% Po	st Industrial
Recycle	ed Polyester/
17% Po	st Consumer
Recycle	ed Polyester
3H-17	Amulet
3H-14	Antares
3H-16	Borealis
3H-6	Celestial
3H-1	Cryptic
3H-22	Draco
3H-15	Enigma
3H-2	Estuary
3H-9	Ethereal
3H-21	Mantra
3H-11	Scirroco
3H-19	Shiva
3H-18	Tarot
3H-20	Vedic
3H-5	Visage

#### Fabric Grade: A d **INTERVAL** 56% Nylon 44% Recycled Polyester 3F-3 Adrian 3F-8 Bayou 3F-17 Binary 3F-6 Carnelian 3F-16 Charm 3F-12 Chimera 3F-18 Echo 3F-14 Flaxen 3F-1 Mink 3F-13 Nutra 3F-2 Polaris 3F-19 Realis 3F-15 Tarium

```
Fabric Grade: A d
RAVENNA
56% Nylon,
44% Polyester
3E-15 Aqua Marine
3E-02
       Azurite
3E-17
       Basalt
3E-19
       Jade
3E-18
       Lode
3E-01
       Marquetry
3E-04
       Melange
       Omnium
3E-12
3E-14
       Oolite
3E-05
       Pastiche
3E-07
       Pietra
3E-16
       Sinter
3E-08
       Tesserae
```

Fabric C	Grade: A d
37% Re	cycled Polyester,
63% Pol	vester.
	PREVE®)
NI-2	BBQ
NI-17	Beluga
NI-10	Bluegill
NI-8	Chips
NI-11	Classic
NI-16	Concord
NI-13	Frog
NI-15	Glade
NI-9	Grain
NI-12	Granny
NI-4	Gravel
NI-18	Kiwi
NI-20	Mulberry
NI-3	Onion
NI-6	Pacific
NI-1	Roan
NI-21	Tar
NI-7	Wagon
NI-19	Wicker
NI-5	Wolf

For information on the Haworth+ alliance program, including images and product availability, please refer to: Haworth.com > Surface Collection > Haworth+ Library

#### Customer's Own Material (COM)

For general Customer's Own Material (COM) information including processes and forms, please refer to: Haworth.com > Surface Collection > Resources > COM

For information on approved COM's, please refer to: Haworth.com > Surface Collection > COM Library

These Terms of Sale are part of a quotation, bid response, or other sales document issued by Haworth, Inc., Haworth, Ltd. ("Haworth").

These Terms of Sale do not cover products manufactured in North America shipping to non-North American countries nor do they cover products manufactured in non-North American countries shipping to North America. For those terms of sale, please contact Haworth's Global Trade and Compliance Department at 616.393.3000 or through Haworth.com.

#### A. Ordering Information

Haworth sells its products on the terms set forth in these standard Terms of Sale:

ORDERS MUST BE SUBMITTED IN WRITING OR ELECTRONICALLY (Lynx) AS REPRESENTED BY A VALID PURCHASE ORDER, WHICH INCLUDES PRODUCT TOTAL.

An order is not binding upon Haworth until Haworth issues an order acknowledgment to the customer (the "Customer"), which will include price information and an anticipated delivery date.

#### 1. Order Changes/Cancellations

For Specials, Customer's Own Material (C.O.M.), finish matches, custom colors, custom products, Master lock and key orders, and RUSH orders, no changes or cancellations are allowed 24 hours after order placement. All other products require approval for changes or cancellations. A change/cancellation fee may apply. Contact Order Services for applicable charges.

Ship-to addresses changed within five (5) business days of delivery will incur fees to cover administrative costs due to re-labeling of product and/or reconsignment fees with the carrier.

Order cancellations are complete annulments of orders. Order changes are the deletion of line items or a change in size, color, quantity, ship-to address, or scope of work. There is no penalty for additions; however, any change may cause the order or the line items affected to be rescheduled. Order changes involving additional product and services which increase the value must be accompanied by an amended Purchase Order or other document as agreed.

ALL CHANGES MUST BE IN WRITING, REGARDLESS OF THE (DOLLAR) VALUE. CHANGES ARE NOT BINDING UPON HAWORTH UNTIL HAWORTH ISSUES AN ACKNOWLEDGMENT OF THE CHANGE.

#### 2. C.O.M. (Customer's Own Material)

A Customer who requests a fabric, surface or finish material (C.O.M.) not in Haworth's standard finish offering must first confirm approval of or request new approval for the C.O.M.

Haworth will determine feasibility of the material for manufacturability. For a description of the procedure to submit C.O.M. samples, contact Haworth's Order Services department. For testing information, see the C.O.M. section of the catalog, or call Haworth Order Services.

If Haworth agrees to use the C.O.M., (1) Haworth shall have no responsibility for the condition, quality, value, performance, physical properties, or any other aspect of the C.O.M.; and (2) Haworth shall have no liability for any damages, injuries, or losses to the Customer or to any third party that shall be caused by any C.O.M., and the Customer shall hold Haworth harmless for all such liability.

#### 3. Valid/Complete Purchase Order

The following information is required in order to process an order with Haworth:

#### a. Customer Information

- i. Sold To: Legal name, complete address (if Haworth is to bill the end user, provide end user Purchase Order made out to Haworth, Inc., Haworth, Ltd.) and phone and fax number.
- ii. Ship To: Legal name and address.
- iii. Purchase Order Number: From the party Haworth will be billing.
- Authorized Signature: All Purchase Orders must be signed by a duly authorized representative if a signature line is present. Electronically transmitted Purchase Orders will be accepted without a signature if dealer billed and the dealer has an electronic purchase payment agreement on file.
- **Contact Name and Phone Number:** Person Haworth should contact with any questions regarding the order.
- vi. Shipping Contact: Name and phone number of person to be contacted regarding shipping and delivery matters.
- vii. Tagging Instructions: This information will appear on all documentation received from Haworth including: cartons, acknowledgments, and invoices.
- viii. Price Agreement or National Sales Agreement Number
- Product Total: Net dollars.
- Installation, Design, Project Management, and/or Service Fees

#### b. Product Information

- Quantity
- **Product Numbers**
- iii. Colors
- iv. Specials: Specify special part number for new special products.
- Customer's Own Material: Order entry code, manufacturer, pattern, and color.

- Approval Drawings: An authorized signature by a duly authorized representative is required for shop drawings when applicable.
- vii. A deposit may be required for custom materials.

#### c. Order Confirmation

All orders will be acknowledged.

#### **B. Pricing Policies**

#### 1. Terms of Payment

Terms of payment and credit limits will be established based on financial information. Standard payment terms on open credit are net thirty (30) days from invoice date. Advance payments or other payment security may be required by Haworth. The account balance must be at or below the credit limit and current at all times (no past-due balances). Haworth reserves the right to delay or cancel any delivery to a Customer whose Haworth account balance is over the credit limit and/or past due. For walls and floors a deposit will be required.

#### 2. Terms of Credit

Customer hereby authorizes Haworth to obtain such credit reports, financial information or other information as Haworth may request, including, without limitation, credit information from any financial institutions or others having a business relationship with the Customer. Customer hereby authorizes any credit references to answer Haworth's inquiries and provide such credit information and documentation as Haworth may request.

The Customer hereby releases and holds Haworth harmless for any inconvenience whatsoever, caused by any temporary or permanent withdrawal or restriction of credit privileges hereunder, or the enforcement of any of the provisions contained in this paragraph.

#### 3. Past-Due Charges

Past-due balances will be increased by a maximum of 1.5% per month, or 18% annually, without forfeit of Haworth's right to immediate payment.

#### 4. Applicable Prices

The price of any product sold to Customer by Haworth will be based upon the North American Price List (Catalog).

Prices and discounts are subject to change without notice or approval. In the event of an adjustment to pricing, National Sales Agreement (NSA) Customers will be notified in advance according to the terms of the NSA.

Applicable prices and currency exchange rates are those in effect at the time of the RECEIPT of an ORDER; Haworth reserves the right to use the published pricing effective at the time of shipment, if the requested delivery date is more than 120 days after the order receipt date.

Haworth Flooring products are sold using the North American price list in US dollars. Currency exchange rates at the time of the transaction will be used to convert the USD amount into the alternate currency. Should the currency exchange rate between the USD and alternate currency change between a quote and the receipt of an order, the alternate currency amount will also change to equal the current, equivalent USD amount.

#### 5. C.O.M. (Customer's Own Material) Charges

Refer to appropriate Customer's Own Material (C.O.M.) form for applicable surface material charges.

#### 6. Taxes

Haworth prices do not include customs duty, sales, use, value added or similar taxes. Any federal, state/provincial or other taxes or assessments based upon the sale or delivery of products or services sold applicable to the customer at present or later imposed by federal, state/provincial or municipal agencies, shall be added and paid by the customer. Customer is responsible for all such taxes.

NOTE: For all countries a valid sales tax exemption certificate must be approved by and on file with Haworth prior to product shipment. Otherwise, sales tax will be due and payable to Haworth when such tax is invoiced to Customer.

#### 7. Services

If, as a result of Customer request, the Haworth dealer or Haworth subsidiary provides planning/ design services, storage, project management, special handling, set-up, installation and/or other services, the Customer will be charged at the local Haworth dealer/subsidiary's prevailing

#### 8. Termination by Haworth

Haworth may immediately terminate an order upon written notice in the event bankruptcy or insolvency proceedings are instituted by or against the Customer, or the Customer is adjudicated as bankrupt, becomes insolvent, makes an assignment for the benefit of creditors, or proposes or makes any arrangements for the liquidation of its debts, or a receiver or receiver and manager is appointed with respect to all or any part of the assets of the Customer.

#### C. Shipping and Delivery

Haworth will have the right to determine the method of shipment and routing of product.

This section does not apply to any of Haworth's Flooring products. All Haworth Flooring products are sold freight collect.

If, for any reason, a delivery has to be made to an intermediate location (i.e. a location other than the "Ship To" location noted on the order or ultimate end user location), all handling and re-delivery costs incurred would be at the Customer's expense.

#### 1. U.S.A. - Contiguous

All deliveries will be CPT (Carriage Paid To) (ICC Incoterms 2010) Haworth's manufacturing facilities or distribution centers. Freight charges will be prepaid by Haworth on all orders to locations within the continental United States. Customer bears all risk of loss or damage to the goods when they are placed on Haworth's means of transport.

#### 2. U.S.A. - Non-contiguous (Alaska, Hawaii and Puerto Rico)

All deliveries will be CIF (Cost, Insurance and Freight) (ICC Incoterms 2010). Haworth's catalog prices include ocean freight and insurance to the port of the final destination. Haworth has the right to determine the carrier, method of shipment and routing. Haworth will contract with the insurer and provide minimal insurance coverage (CIF @ 110%) made payable to the Customer. Customer is responsible to obtain greater insurance if so

Customer bears all risk of loss or damage to the goods when the goods are effectively at the disposal of the Customer on board the vessel at the named port of destination. Proof of delivery is a clean on board bill of lading. Customer will be responsible for all on-carriage from the receiving port to the final destination.

#### 3. Canada

All deliveries will be DDP (Delivered Duty Paid) (ICC Incoterms 2010). Haworth's catalog prices include delivery to Customer's named place, not unloaded from any arriving means of transport. Customer bears all risk of loss or damage to the goods when they are delivered to the Customer's named facility not unloaded. Haworth will assume responsibility to file all freight claims with the carrier for any loss/damage which may occur while product is in transit, and will promptly repair or replace any damaged or lost product. Haworth requires the Customer to report all freight damage and/or loss to both the carrier and to Haworth.

NOTE: Under all delivery terms (U.S.A. and Canada), any additional expense resulting from Customer's request for expedited transportation, special services, packaging, handling, routing, and/or shipping method will be billed to Customer.

#### 4. Mexico

All deliveries will be DAP (Delivered to Place) (ICC Incoterms 2010). Haworth's catalog prices include freight charges for normal surface transportation to a United States point of exportation within the 48 contiguous states. Haworth has the right to determine the carrier, method of shipment and routing.

Customer bears all risk of loss or damage to the goods when the goods are delivered to the named United States point of exportation. Haworth will provide customs clearance facilitation and arrangement of local delivery through an Authorized Dealer in Mexico, on a separately negotiated basis. Otherwise the Customer will be responsible for all customs clearance formalities and on-carriage from the United States point of exportation to the final destination in Mexico.

#### 5. Delivery Dates and Delay

If Haworth cannot deliver products as scheduled due to causes beyond its reasonable control (such as casualty, labor disputes, or accident; inability to obtain necessary labor, material or transportation; or changes requested by the Customer), the delivery date will be extended to compensate for the delay as determined by Haworth.

#### 6. Delivery Shortages and Damage

Product shortages and damage must be noted on delivery receipts at the time of delivery and reported to the carrier for correction.

Claims against Haworth for shortages, errors, or damage must be made within ten (10) days of the date of delivery or the Customer waives the right to make such a claim. Signed Bill of Ladings or Delivery Receipt must be sent in with claims. See the Haworth/Haworth Dealers Roles and Responsibilities document for further details.

#### 7. Storage

Haworth may transfer product to storage at the Customer's risk and expense if the Customer is unable or unwilling to take delivery of product as originally scheduled. Upon such transfer to storage, the Customer assumes risk of loss. Haworth will invoice the Customer for storage fees and the Customer will make payments in accordance with Haworth's standard payment

#### D. General Terms

#### 1. Governing Law

For products purchased for delivery in the U.S. pursuant hereto, this Agreement shall be governed by and construed according to the laws of the State of Michigan. Where Products are purchased for delivery in Canada pursuant hereto, this Agreement shall be governed by and construed according to the laws of the Province of Alberta. In either case, the parties attorn to the exclusive jurisdiction of the courts of Michigan and Alberta, respectively for the purpose of hearing any disputes arising under this Agreement or with respect to any Products sold pursuant hereto, and agree that the provisions of the United Nations Convention on Contracts for the International Sale of Goods and any other provision or law which would have the effect of applying the laws of any jurisdiction other than Michigan or Alberta, as the case may be, shall be excluded.

#### 2. Force Majeure

In the event that the performance of Customer or Haworth or its participating dealer assignee(s) would be prevented, restricted, interfered with or rendered commercially impracticable by reason of Force Majeure, then upon the giving of notice to the other parties, the party affected by the Force Majeure shall be excused from performing hereunder until the Force Majeure no longer prevents, restricts, interferes with, or renders such performance commercially impracticable.

"Force Majeure" shall mean: fire, explosion, breakdown of plant, epidemic, hailstorm, snow/ice storms en route, hurricane, tornado, cyclone, flood or power failure; war, revolution, civil or military disturbances, acts of public enemies, acts of terrorism, blockade or embargo; any law, order, proclamation, regulation, ordinance, demand or requirement of any applicable governmental authority or any subdivision, authority, or representative of any such government; labor difficulties, including without limitation, strikes, slowdowns, picketing or boycotts; or difficulties beyond Haworth's reasonable control in obtaining necessary raw materials, labor, fuels and electric power, components or facilities, and any other circumstances beyond the control of the party affected.

#### 3. Delays by Customer

Where Haworth has not received adequate site dimensions, Product specifications, shipping information, installation particulars or other information required by Haworth to permit the efficient manufacture of any Products, or where site conditions are not in accordance with the Installation Requirements set forth, or are not otherwise suitable to permit effective and efficient installation, the manufacture and/or delivery of Products may be delayed, and such event shall constitute a delay by the Customer. When manufacture, delivery or installation is delayed by the Customer or at the Customer's

request: (i) Haworth may, at its option, present the invoice for the full price of the Products to the Customer as then due and payable; (ii) the Customer shall pay to Haworth all reasonable storage, handling and other reasonable incidental expenses incurred by Haworth in connection with such delay; and (iii) the Customer shall bear all risk of loss or damage to the Products being held by Haworth for the Customer.

#### 4. Use and Installation of Products

Haworth recommends that its products be installed by certified, qualified and approved installers according to Haworth's written installation procedures. The Customer agrees to use Haworth products properly; not to remove or alter safety devices, warnings, or operation instructions placed on products by Haworth, and to instruct employees as to the proper care and use of the products according to printed instructions.

#### 5. Warranty

Haworth's standard North American Warranty will apply as appropriate. All product line warranty specifics are available in each catalog or upon request.

#### E. Services

Service requests for design, installation, relocation, storage, etc. are handled by the local Haworth dealer on a separately negotiated basis. Contact the local Haworth dealer, affiliate or area sales office for more details.

#### Scope of Work - Design

Customer acknowledges that the Products to be manufactured or procured by Haworth in connection with the order are or may be custom manufactured for the Customer and that Haworth may be required to perform extensive work in relation to the design and specification of such Products. Where Customer requests that Haworth create as-built drawings or make more than two material revisions to any particular Product design or specification, Customer agrees that Haworth shall be entitled to invoice Customer with respect to such additional work on the basis of Haworth's then prevailing rates for related design and specification services.

#### **Installation Requirements**

Where installation services are to be provided by Haworth, its authorized dealer or subcontractor, a document will be provided setting forth the scope of installation work to be performed (the "Scope of Work") and the price to be charged therefore. Unless otherwise specified in the scope of work, Haworth's installation services are limited to products sold by Haworth with the exception of lighting, under floor electrical and data.

#### **General Conditions**

(a) Sufficient time shall be allocated by the Customer following delivery of Products and prior to Customer's occupation of the premises to allow the installation of all Products during conventional working hours, Monday through Friday, 7:30 a.m. to 4:30 p.m. Where sufficient time is not allocated and Haworth is required or requested to perform installation work outside of such times, overtime charges shall be charged at Haworth's then prevailing rates. (b) Haworth shall be given free and exclusive access to; (i) a loading dock within 150' of the freight elevator or hoist, which loading dock shall be of sufficient size to enable full-size tractor-trailer deliveries to the premises (where required by Haworth); (ii) a freight elevator or hoist of sufficient size and capacity to allow the efficient movement of the Products; (iii) an unobstructed and safe pathway to the area where Products are to be stored or staged; (iv) a secure storage / staging area; (v) convenient trash facilities; (vi) adequate lighting; (vii) a work site that complies with applicable health and safety legislation. Where such areas and facilities are not available, Haworth shall be entitled to bill Customer for all amounts incurred by Haworth for double-handling, product movement, lifting, hoisting, trash removal and any other resulting charges. (c) The installation site shall be free and clear of existing furniture, debris, or other obstructions (including construction in progress) and shall otherwise be in the reasonable opinion of Haworth ready for installation of the Products. Any building where Products are to be installed shall be fully closed in, dry and protected from the natural elements, with temperatures between 40°F and 90°F (4°C and 32°C) and relative humidity not to exceed 70% at all times including receipt of products, during and after installation and shall be adequately heated and/or air-conditioned. Where unusual site conditions exist which impede or prevent the normal installation of any Products, applicable extra charges shall apply at prevailing rates. (d) Haworth's installation pricing is based upon the installation occurring as one continuous delivery and installation project. Phased installation pricing shall be provided by Haworth on a case by case basis. (e) Electrical hardwiring, plumbing and mechanical work is not included and shall be the responsibility of the Customer. (f) Except as may be otherwise specifically indicated, installation pricing does not apply to projects where union labor is required. Where Haworth has provided installation pricing on the basis that non-union labor be utilized, and where Haworth is required to use union labor or it otherwise becomes impractical to use non-union labor, or where Haworth is required by law to use prevailing wages, Haworth shall be entitled to charge the Customer for any cost differential between the anticipated cost of non-union labor and the actual cost of utilizing union or prevailing wage labor. (g) Haworth shall not be responsible for obtaining permits.

#### **Project / Site Conditions**

Lateral load bracing is not included in the scope of Haworth's work and shall not be performed by Haworth. In areas where flooring Products are to be installed by Haworth overhead construction must be completed prior to the commencement of such work to avoid damage to the panels and finishes. The existing subfloor must be smooth, mopped clean, free of moisture, dust, dirt and debris. Once installed, the access floor must be maintained in the same manner. The subfloor must have a maximum vertical elevation deviation of 0.375" (10mm) over a horizontal span of 10'-0" (3m), and without discontinuities in floor slope. For greater certainty, the scope of Haworth's installation work in such areas shall not be deemed to include any work required to level such subfloor, remove protrusions, remove pre-existing floor coverings or adhesives, or any other work which is required to remedy any conditions which may impede the efficient installation of flooring. Except as may be otherwise specifically indicated in the order, installation pricing for flooring Products and the Scope of Work in relation thereto shall not include any work required to remove and replace floor panels following their initial installation to provide tradespersons or others with access to the underpanel cable management cavity. In areas where movable walls are to be installed, all flooring (including carpeting) and ceiling components (including dropped ceiling grid components) shall be fully complete and ready for the installation of the movable wall products. Further, the existing floor (or other surface on which the movable wall panels are to be installed) shall have a maximum vertical deviation of 1.25" (30mm) and the dropped ceiling grid shall have a maximum vertical deviation of 0.375" (10mm) from the specifications to which such movable wall panels were designed and manufactured (collectively the "Permitted Tolerances"), and shall otherwise comply with any site condition assumptions made known to Haworth prior to the manufacture of such Products (the "Site Assumptions"). Where the Permitted Tolerances or Site Assumptions are not strictly adhered to or met, additional charges may be incurred in connection with site remediation and/or the modification or remanufacture of affected movable wall products, together with all resulting shipping and labor charges at Haworth's then prevailing rates for such Products and services.

#### **Installation Change Orders**

Where Customer requests work to be performed or materials to be provided which are not contemplated in the Scope of Work, or Customer otherwise requests Products or services not contemplated in the order (collectively "Extras"), prior to providing such Extras Haworth reserves the right to require the Customer to provide and sign a written Purchase Order or Change Order acceptable to Haworth describing the Extras and the amounts to be charged therefore, and the Customer agrees to pay such charges.

#### **Entire Agreement**

The order and this Agreement (including applicable Schedules) constitute the sole agreement between the parties and supercede any prior understanding or written or oral agreements between the parties (excluding National Sales Agreements). No waiver of any of the provisions of these Standard Terms and Conditions shall be binding on Haworth unless expressly agreed in writing.

Revision Date: June 1, 2015

# Index

Products are listed alphabetically in this index by alpha-numeric prefix/suffix codes.

Product Code	Product Description	Page
BZAB	Finished Back	108
BZAC-F	Lateral File/Storage Accessories – File/Storage Cushion	88
BZAH	Lateral File/Storage Accessories – Lateral File Hanging Bar	88
BZBG	Lateral File/Storage Accessories – Storage-to-Panel Bracket	88
BZBG	Pedestal Accessories – Storage-to-Panel Bracket	78
BZDL-WNNNSNN	Stack-on Storage	106
BZHU	Worksurface Support End	111
BZKL-WWFTSLN	Stack-on Storage	106
BZKL-WWPTSLN	Stack-on Storage	106
BZL1	Lateral Files	80
BZL2	Lateral Files	80
BZL3	Lateral Files	80
BZLA	Lateral Files	80
BZLB	Combination Unit	86
BZLC	Combination Unit	86
BZLV	Open Shelf Lateral File	84
BZLZ	Open Shelf Lateral File	84
BZMA-CLN	Mobile Pedestals	74
BZMA-GLN	Mobile Pedestals	74
BZMH-CLN	Mobile Pedestals	74
BZMH-GLN	Mobile Pedestals	74
BZMJ-CLN	Mobile Pedestals	74
BZMJ-GLN	Mobile Pedestals	74
BZPA	Pedestals	76
BZPH	Pedestals	76
BZPJ	Pedestals	76
BZPX	Pedestals	76
BZRH-4924-LQL	Personal Storage Tower with Side Bookcase	96
BZRH-4924-LQR	Personal Storage Tower with Side Bookcase	96
BZSC-F	Lateral File/Storage Accessories – File/Storage Cushion	88
BZSC-F	Pedestal Accessories – Pedestal Cushion	78
BZSN-WN1N	Storage Unit without Doors	94
BZSN-WN2N	Storage Unit without Doors	94
BZSN-WN3N	Storage Unit without Doors	94
BZSS-WW1T	Storage Unit with Doors	92
BZSS-WW2T	Storage Unit with Doors	92
BZSS-WW3T	Storage Unit with Doors	92
BZTB-1862	Continuous Storage Tops	90
BZTM-1836	Off-Modular Storage Tops	91
BZTR-1830	Individual/Common Storage Tops	89
BZTR-1860	Individual/Common Storage Tops	89
BZTR-3660	Individual/Common Storage Tops	89
BZVH-NL	Personal Storage Tower with Wardrobe	100
BZVH-NR	Personal Storage Tower with Wardrobe	100
BZWK-LNL	Wardrobes	104
BZWK-LNR	Wardrobes	104
JPTA-6	Pedestal Accessories – Pencil Tray	78
ZUFS	Worksurface Support End	110
ZZFS	Worksurface Support Panel	109

## PRODUCT NON-OBSOLESCENCE AND WARRANTY POLICY

This North American Haworth Product Non-Obsolescence and Warranty Policy (the "policy") applies to products manufactured after May 8, 2015. For products manufactured before this date please refer to the policy published in the NA Price List when purchased or contact your local Authorized Haworth Dealer. All Haworth products are warranted for 24 hour / 7 day use over the length of the Applicable Warranty Period as set forth below.

Haworth, Inc. or Haworth, Ltd., (each called "Haworth") will make a good faith effort to maintain product compatibility within our various generations of integrated product platforms to provide our customers with spaces that adapt to change. Under our non-obsolescence policy, we commit to provide our customers with products of comparable function or operational characteristics for a term equal to the Applicable Warranty Period. Haworth fabrics and finishes must be updated periodically to maintain the market appeal of our products and respond to the demands and changing preferences of our customers. As a result, we or the manufacturer may discontinue some fabrics and finishes before expiration of the Applicable Warranty Period.

If a new product purchased or leased from Haworth or from an Authorized Haworth Dealer proves to be defective (as defined below) while the product is still in the possession of the initial purchaser or lessee and if they, within the Applicable Warranty Period, inform Haworth of the defect by contacting the local Authorized Haworth Dealer, then, except as provided below, Haworth will, at Haworth's option, either repair or replace the product, at Haworth's expense, or refund the purchase price of the product. Except as provided below, a product shall be considered "defective" if Haworth finds that it is defective in material or workmanship and if the defect materially impairs the use of the product to the purchaser or lessee. The applicable warranty period begins on the day the product is manufactured. If a product that the purchaser or lessee references in a notice of defect was not installed by a Haworth Certified installer and/or reconfigured by a Haworth-trained installer, then the product may not be considered defective and Haworth will not be obligated to repair or replace it or to refund its price.

#### PRODUCTS / APPLICABLE WARRANTY PERIOD

#### LIFETIME

All Haworth products are warranted for lifetime except products, components and materials described below:

#### **TWELVE YEARS**

All Haworth NA manufactured seating is warranted for 24/7 multiple shift use by persons up to 325 lbs and includes the framework, mechanisms, seating foam, seat & back mesh and seating glides & casters.

All wood or wood framed products.

#### **TEN YEARS**

All wall products (excluding soft close door mechanisms warranted for Two Years), electrical components (excluding Power Base™ Al, USB receptacles and workware products), electrical accessories, fixed task lighting (excluding LED lighting), adjustable keyboard pads, monitor arms and products that are at any time used in a classroom or educational environment (other than administration areas) except as limited or described below:

#### **FIVE YEARS**

Fabric scrims and fabrics rated Heavy Duty (A) under the Association of Contract Textiles Guidelines, leather, vertical use markerboard laminates, user-adjustable worksurface mechanisms, gel arm caps, thermofused laminates, slow close mechanisms, LED lighting, Power Base™ receptacles with USB charging outlets, electronic ballasts used in task lighting, horizontal glass or thermoplastic table assemblies and Systems Accessories.

#### **THREE YEARS**

Power Base Al Electrical products, workware<sup>™</sup> products, Hoop products (excludes any warranty for surface damage such as scratches, dents or abrasions), plastic ultraviolet light color fastness and fabrics rated General Contract (a) under the Association of Contract Textiles Guidelines.

#### **ONE TO FIVE YEARS\***

Products that are manufactured outside North America and sold into the North American market.

#### **ONE YEAR**

Horizontal use markerboard laminate, Openest™ Plume Screens, soft palm rest, mouse pad insert and translucent edging.

Haworth "Specials" products that involve simple modification of a standard based product will be warranted for the same period as the standard catalog product it is based on. Haworth "Specials" products that deviate from standard catalog product in the form of features, construction, function, or aesthetic will be warranted for 1 year.

All software is without warranty of any kind, either expressed or implied.

All service parts are warranted for two years or the remaining balance of the assembly's original warranty period, whichever is longer.

\*The Applicable Warranty Period for each such product is specified in Haworth's price list for the product.

A product will not be considered to be defective, and Haworth will not repair, or replace it or refund its price if the product (1) is a consumable product, such as a lamp; (2) is "Customer's Own Material" (i.e. material specified by the purchaser or lessee that is not a standard Haworth product offering, such as Haworth Alliance fabrics); (3) is not installed and used as recommended in Haworth's written specification, installation, care, maintenance and user guides; (4) has been otherwise misused or suffered abusive damage or (5) is a product that is manufactured by a third-party supplier from whom Haworth purchases it for resale without incorporating it into Haworth product (in which case Haworth will assign to the purchaser or lessee any warranty that the manufacturer provides), unless otherwise specified by Haworth in writing. At all times the Covered Product must have been located in a building that is (i) dry, fully closed-in and protected from the natural elements, and (ii) adequately heated, ventilated and air conditioned in order to maintain an internal temperature between 40°F and 90°F (4°C and 32°C) and relative humidity levels between 25% and 55%.

A defect in material or workmanship does not include damage to a product, or failure of a product to operate or perform properly or to maintain appearance, caused by (a) normal wear and tear; (b) an Act of God or transportation; (c) a product alteration made without Haworth's express written authorization; (d) the natural variation of color, grain or texture found in wood and leather; (e) the natural aging found in materials such as wood, fabric and leather which results in colors shifting during use; (f) dye lot variations in fabric, leather or wall covering (g) the natural patina of leather during use; (h) "puddling" of leather or faux leather; or (i) reverse crocking of dyes from clothing onto our seating materials.

EXCEPT AS STATED ABOVE, HAWORTH DOES NOT MAKE A WARRANTY AS TO ANY PRODUCT AND, IN PARTICULAR, DOES NOT MAKE A WARRANTY OF MERCHANTABILITY OR OF FITNESS FOR A PARTICULAR PURPOSE. Product repair or replacement or refund of the price, at Haworth's option, in accordance with this Policy, is the purchaser's or lessee's exclusive remedy for a product defect. Haworth shall not have tort liability with respect to a product, and Haworth shall not be liable for any consequential, economic, indirect, special, punitive or incidental damages arising from a product defect. Haworth shall not be liable for repair or product placement due to improper installation or any defect in materials used for installation which are not manufactured, sold or supplied by Haworth.



# **HAWORTH**®

For more information call 800.344.2600 or 616.393.3000.

Haworth is a registered trademark of Haworth, Inc. ©Haworth, Inc. 2015 6.15 Item #0168

 $haworth.com\ |\ haworth-europe.com\ |\ haworth-asia.com$ 



Haworth's Integrated Palette includes Compose®, Enclose®, Patterns™, Planes®, Reside®, Beside® and Belong™.