# **Environmental** Product Declaration

# **SOLUTION DYED CARPET** ES BACKING, NYLON 6,6



Milliken.

"At Milliken, sustainability is core to our culture. We believe a healthy enterprise and healthy earth are vitally linked. We care about and respect each other, our customers, and the world we share. While we hold ourselves accountable to the highest ethical standards, we derive our greatest satisfaction from creating innovations that help solve the worlds' problems at a human level – adding value to people's lives, improving health and safety, and making this world sustainable."

Our products are scrutinized using Life Cycle Analysis before they make it past the drawing board. All Milliken products, globally, are third party certified carbon neutral using the Leonardo Academy's "Cleaner and Greener" certification.

Four decades of worldwide sitebased environmental management systems guarantee that we remain beyond compliance for safety and environmental impacts. All U.S. manufacturing facilities are certified as OSHA VPP STAR and ISO-14001 compliant.

For more information visit www.milliken.com



# **ENVIRONMENTAL** PRODUCT DECLARATION

Milliken,

Milliken Carpet Americas Solution Dyed, ES Backing, Nylon 6,6

According to ISO 14025

This declaration is an environmental product declaration in accordance with ISO 14025. This EPD does not guarantee that any performance benchmarks, including environmental performance benchmarks, are met. EPDs are intended to compliment Type I environmental performance labels. EPDs provide LCA-based information and additional information on the environmental aspects of products and assist purchasers and users to make informed comparisons between products. EPDs are not comparative assertions. EPDs encourage improvement of environmental performance and provide information for assessing the environmental impacts of products over their life cycle. EPDs not based on an LCA covering all life cycle stages, or based on a different PCR, are examples of declarations that have limited comparability. EPDs from different programs may not be comparable.



PROGRAM OPERATOR	UL Environment
DECLARATION HOLDER	Milliken
DECLARATION NUMBER	13CA02639.103.1
DECLARED PRODUCT	Solution Dyed Carpet, ES Backing, Nylon 6,6
REFERENCE PCR	NSF PCR for Flooring (Carpet, Resilient, Laminate, Ceramic, and Wood)
DATE OF ISSUE	15 August 2013
PERIOD OF VALIDITY	5 Years
	Product definition and information about building physics
	Information about basic material and the material's origin
	Description of the product's manufacture
CONTENTS OF THE DECLARATION	Indication of product processing
DECEARATION	Information about the in-use conditions
	Life cycle assessment results
	Testing results and verifications

The PCR review was conducted by:	NSF International
	Accepted by PCR Review Panel
	ncss@nsf.org
This declaration was independently verified in accordance with ISO 14025 by Underwriters Laboratories: □ INTERNAL	Henry
	Hilary Young
This life cycle assessment was independently verified in accordance with ISO 14044 and the reference PCR by:	James Salazar, Athena Sustainable Materials Institute





According to ISO 14025


# **Product Definition**

## **Product Classification & Description**

The ES Comfort Plus® Cushion Back Carpet Tile is the family of carpet tiles included in this Environmental Product Declaration (EPD). The carpet tile family is with Solution dyed Nylon 6,6 face fiber, tufted and with hotmelt coat, polyurethane cushion, and 100% post-industrial recycled felt bottom. The weight range of architecture with this carpet family is ±11%. This EPD represents an average performance, and if the EPD declares an average performance for a number of products, information on the deviations of the products' performance with respect to the average will be stated. An Appendix is included on the last page of this EPD for various face weight products and their corresponding Environmental Impacts.

This EPD includes a broad range of face fiber colors and patterns all with Nylon 6,6 yarn and similar backing. The variation within this product group is in the face yarn style and weight.

Layer	Component	Material	Weight (oz. / yd <sup>2</sup> )	Weight (kg / m <sup>2</sup> )
Tufted Face Fiber	Yarn	Solution Dyed Nylon 6,6 fibers	20.0	0.70
Primary Backing	Non-woven Layer	Non-woven polypropylene and post- industrial recycled PET	4.0	0.13
Primary Coating	Latex	Styrene butadiene	12.0	0.41
Secondary Backing	Adhesive	Hotmelt with 28 oz / yd <sup>2</sup> post-industrial Celceram®	38.0	0.95
Cushion Bottom Layer	Cushion	Polyurethane layer (15 oz/sy) with 100% post-industrial recycle polypropylene/PET felt (4 oz/sy)	19.0	0.64





# **ENVIRONMENTAL** PRODUCT DECLARATION



Milliken Carpet Americas Solution Dyed, ES Backing, Nylon 6,6 Underscore®

According to ISO 14025

### **Range of Applications**

Milliken Solution Dyed Nylon 6,6 ES Underscore® Cushion Back Carpet Tile is intended for heavy or severe traffic use in commercial buildings using test methods ASTM D5252 and ASTM D7330.

### **Product Standards and Approvals**

Fire/ Static		
Radiant Panel:	ASTM-E-648	>= 0.45 (Class 1)
Smoke Density:	ASTM-E-662	<= 450
Methenamine Pill Test:	ASTM-D-2859	Self-Extinguishing
Static Electricity:	AATCC-134	<= 3.5KW, Permanent Conductive Fibers
Appearance		
Atmospheric Fading	AATCC 129 & 164	>= 4.5
Light Fastness:	AATCC 16 E	>= 4.0 at 80 hrs.
Crocking:	AATCC 165	>= 4.0 wet or dry
Dimensional Stability:	DIN Std 54318 / ASTM 7570/ISO 2551	<= 0.2%

### Installed Water Resistance

Milliken warrants that the modular carpet will resist moisture penetration during the lifetime of the modular carpet. This warranty does not include moisture penetration at the seams of modular carpet.

### **Mechanical Resistance**

This family of carpets is designed for commercial buildings similar to CRI Test Method 101 (Assessment of Carpet Surface Appearance Change). All of Milliken carpet on ES Backing has either a Heavy or Severe Use Rating.

### Accreditations

- ISO 14001 Environmental Management System
- ISO 9001 Quality Management System
- OSHA VPP STAR Certified
- Cleaner and Greener® Certified manufacturer
- Carpet and Rug Institute (CRI) Green Label Plus
   Certification
- Gold and Platinum NSF 140 Sustainability
   Assessment for Carpet







According to ISO 14025

## **Delivery Status**

Delivery Status					
Type of construction	Tufted textured loop, tufted cut and loop, tufted tip sheared, or tufted cut pile				
Pile fiber	Solution dyed nylon 6,6				
Primary backing	Polypropylene and post-industrial polyethylene terephthalate with styrene butadiene latex				
Secondary backing	Polyurethane, Celceram®, asphalt				
Face fiber weight	20 oz/sy or 0.70 kg/m <sup>2</sup>				
Total carpet weight	93 oz/sy or 2.8 kg/m <sup>2</sup>				

# **Material Content**

## **Material Content of the Product**

Material Content of Product					
Layers	Component	Material	Availability	Percent of total carpet mass, %	Origin
Face fiber	Yarn	Nylon 6,6	Fossil resource, limited	22%	US
Drimony		Polypropylene	Fossil resource, limited	3%	US
Primary layer Nonwoven layer	Polyethylene terephthalate	Post-industrial recycled source, abundant	1%	US	
Primary	Latex	Styrene butadiene latex	Fossil resource, limited	6.5%	US
coating	Latex	Calcium carbonate	Mineral ore, abundant	6.5%	US
Hotmelt Tile Coat	Adhesive	Polypropylene/wax with Celceram® filler	Fossil resource with post- industrial filler, limited/abundant	41%	US
Secondary	Cushion	Polyurethane	Fossil resource, limited	16%	US
layer	Felt back	Polypropylene/poly-ethylene terephthalate	Fossil resource, limited	4%	US

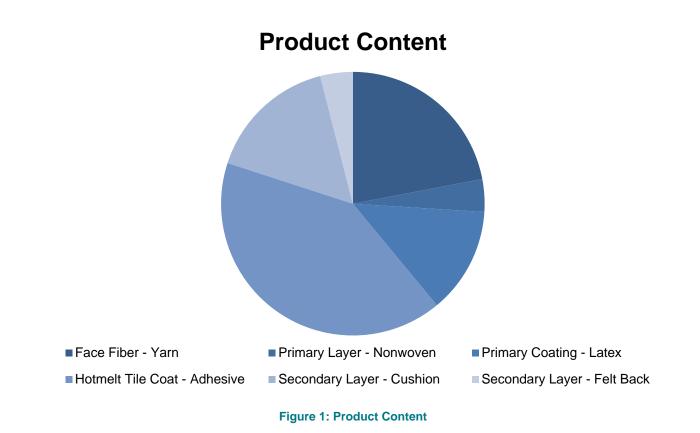


Page 5 of 17

Milliken.

**Environment** 

According to ISO 14025







According to ISO 14025

### **Production of Main Materials**

Description	Primary Materials	Production
Face Fabric	Nylon 6,6 (Virgin or Post- industrial/Post- Consumer content)	Synthetic fiber material which is a copolymer of hexamethylene diamine and adipic acid, this synthetic material is extruded into fiber and twisted into bundles of fibers to form yarns Post-consumer and post-industrial material is shaved from the face of used carpet, depolymerized and made back into Nylon 6,6 fiber.
Primary Backing/Substrate	Polyethylene terephthalate	Also known as Polyester, this is a synthetic fiber made of a copolymer of ethylene and terephthalic acid. The recycled fiber is often extruded from post-consumer plastic bottles. This fiber is made into a fabric form and might be woven, spun bonded, or needle punched.
Primary Backing/Substrate	Recycled polyethylene terephthalate	Post-industrial collection and processing for use in extrusion of fibers
Adhesive	Styrene butadiene latex	Copolymer of styrene and 1,3 butadiene
Primary and Backing Adhesive	Polypropylene	Adhesive component or synthetic fiber material made of a polymer from propylene monomer supplied from a refinery, this material is made into a fabric form and might be woven, spun bonded, or needle punched
Fiberglass	Silica	Mineral resource produced by fusion of sand and other silicate fillers.
Backing Component	Calcium carbonate	Mined and prepared for use directly from limestone deposits
Backing Component	Celceram®	Post-industrial recovery from coal-fired power plants. This material is an EPA Environmental Preferred Product.
Cushion Layer	Polyurethane	Copolymer of polyol and isocyanate
Releasable Secondary Backing	Felt	Non-woven polypropylene and polyethylene terephthalate fabric made using needle punch technology.

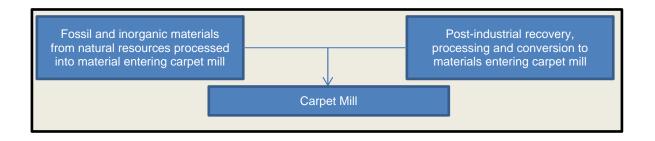


# **ENVIRONMENTAL** PRODUCT DECLARATION

Milliken Carpet Americas Solution Dyed, ES Backing, Nylon 6,6 Underscore®

According to ISO 14025

# Production of the Floor Covering



### Figure 2: Sourcing / Extraction stage

The information in Figure 3 describes the cradle-to-gate boundary for the carpet.

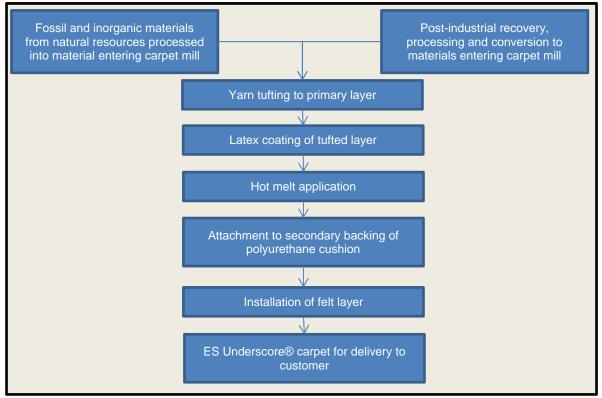


Figure 3: Cradle-to-gate boundary for life cycle inventory of ES Underscore® Cushion Back Carpet Tile





According to ISO 14025

## Health, Safety, and Environmental Aspects During Production

- EPA's Landfill Methane Outreach Program Member
- EPA's Wastewise<sup>™</sup> Member
- EPA's SmartWay Member

- ISO 14001 Certified
- OSHA VPP Star Certified
- Milliken Safety Way™ Compliant

# MILLIKEN SAFETY WAY

Zero waste is sent to the landfill during our manufacturing process.

Milliken Carpet minimizes waste in our processes everywhere possible. We have reduced packaging waste by minimizing the amount of carpet we ship in individual boxes. We are able to reduce our manufacturing waste by continually monitoring the variation in our waste streams using six sigma statistical process control methodology. This waste monitoring process insures that waste is minimized.

Milliken has recycling programs set up for all recyclable waste streams.

The waste that cannot be recycled is used to make energy in certified Energy from Waste facilities. These certified facilities help reduce greenhouse gas emissions that would otherwise be created by landfills.

# **Delivery and Installation of the Floor Covering**

### Delivery

Truck transport of the carpet is the dominant means of delivery. For the life cycle inventory, a truck is used with 50% utilization of payload. The average distance an order travels is 866 Miles.

#### Installation

Except where exceed or modified by Milliken Carpet Installation Instructions, Milliken recognizes the CRI Carpet Installation Standard 2011 as the minimum acceptable standard for the installation of its carpet products, for more information, visit our website, <u>www.millikencarpet.com</u>.

Adhesive: Milliken modular carpet is designed for installation without permanent adhesives. This allows easy removal and reinstallation. Milliken recommends TrackionBack® for all carpet tiles. If TractionBack® is not available; Milliken recommends Milliken Modular Carpet Adhesive 100V and Milliken Modular Carpet Spray Adhesive.

### Health, Safety and Environmental Aspects during Installation

As a first preference, Milliken strongly recommends the use of a Milliken Certified installation Contractor to install our products. As an alternative source, Floor Covering Installation Board (FCIB) certified contractors as well as companies that can document that they employ installers certified at the C-2 level or higher by the International Certified Floor Covering Installers Associations (CFI) are also recognized as viable sources of quality installations.

### **Installation Waste**

Excess carpet from installation is preferred to be recycled through Milliken Landfill Diversion Program. This program is accessed from our website. (<u>www.millikencarpet.com/LandfillDiversion</u>).





According to ISO 14025

## Packaging

Carpet tiles are in industrial cardboard boxes. In the U.S., such cardboard is recycled at high rates and so no life cycle inventory values are used herein as the credit for this goes to the recycled product, as standard life cycle practice.

## **Use Stage**

The ES Underescore® product is built to serve as a viable floor covering for the warranty life of the lifetime of the carpet. "Lifetime" is defined as the period of time that the original purchaser of the carpet chooses to keep the carpet on the floor at the original installation site. To include the use phase, one year of service life is used. The user may scale up the service life to meet their requirements.

### **Cleaning and Maintenance**

The maintenance of carpet is evaluated for commercial buildings in which three representative use intensity segments of the building are established; low, medium, and high.

- 1. Low Use individual offices and low traffic corridors, etc.
- 2. Medium Use conference rooms, secondary corridors and
- 3. High Use entry areas, lobbies, elevator cabs and high traffic corridors

Cleaning is more frequent in areas with greater use. The cleaning includes both routine vacuuming and deep cleaning with different annual frequencies assigned to both. Deep cleaning is less frequent and more intense. The use of chemicals/water and the energies for vacuuming and deep cleaning were developed from the typical equipment used. This was done for a) hot water extraction (HWE) cleaning and b) low moisture encapsulation (LM).

An annual schedule of maintenance and cleaning was defined, with the largest segment being vacuum cleaning. We recommend MilliCare® Textile and Carpet Care. This dry polymer technology not only cleans better than wet systems, but is also environmentally sustainable and removes dirt, dust and allergens without the use of toxic chemicals. Plus, MilliCare meets CRI criteria as an effective deep-extraction method of cleaning, which means fibers stay cleaner longer and your investment lasts longer. (www.millicare.com)

The ES Underscore® product is built to serve as a viable floor covering for the warranty life of the lifetime of the carpet. "Lifetime" is defined as the period of time that the original purchaser of the carpet chooses to keep the carpet on the floor at the original installation site.

### **Prevention of Structural Damage**

Milliken recognizes the CRI Carpet Installation Standard 2011 as the minimum acceptable standard for the installation of its carpet products. Milliken flooring products should not be installed until any and all structural damage has been adequately repaired and determined to be code compliant.

For more information on floor preparation and installation instruction, visit our website, www.millikencarpet.com.





According to ISO 14025

# End-of-Life

**Recycling or Reuse** 

Landfill Diversion Program: The ES Underscore® families of carpets are designed to achieve Milliken's commitment to enhance recycle and reuse. After removal from a commercial building, the carpet should be entered into the Milliken Landfill Diversion program (www.millikencarpet.com/LandfillDiversion). If landfill diversion is not a feasible option, then disposal in municipal landfill should follow local regulations. Similar regulations governing incineration facilities should be followed if this technology is selected.

### Disposal

Milliken recommends the use of our Landfill Diversion Program as the proper disposal method for all carpet products.

## Life Cycle Assessment

The following environmental data are the result of an ISO14040 compliant cradle-to-grave life cycle assessment (LCA). As is required for public disclosure, the LCA was peer reviewed by external third parties.

### **Description of the Declared or Functional Unit**

To serve as an effective unit for users of the ES Underscore® Cushion Back carpet tile, the basis of the life cycle information is one square meter of carpet in a commercial building. To include the use phase, one year of service life is used. The user may scale up the service life to meet their requirements.

### **Cut-off Criteria**

Excluded materials met the following criteria:

- Less than1% of total mass of the final product
- Less than 1% of total energy flows
- Total excluded materials must not exceed 5% of final product.

Materials that fell below the stated 1% thresholds were also evaluated to ensure they did not contribute disproportionally high environmental impacts.

#### Allocation

Background data used in the LCA model may contain some allocation. Gate-to-gate Primary manufacturing data for Milliken carpet production was not allocated.

### **Background Data**

The LCA was modeled using the GaBi 6 software platform. Life cycle inventory background data was typically sourced from PE International datasets, although some data from PlasticsEurope and the USLCI databases were utilized when the PE datasets were either not available or less representative of actual conditions.





According to ISO 14025

## **Data Quality**

**Time Related Coverage:** All gate-to-gate manufacturing data was sourced from Milliken's most recent fiscal year. The time coverage of background data is adopted from the specific datasets utilized in the model. No background data is more than 10 years old.

**Geographical Coverage:** All gate-to-gate manufacturing data are specific to Milliken locations within the US. For background data, domestic data was preferred; however the absence of US specific data required some international data to be utilized.

**Technology coverage:** Gate-to-gate data represents Milliken specific processes and technologies. Technological coverage related to cradle-to-gate processes is specific to the GaBi datasets. These datasets were evaluated and found to be representative of the technology used within Milliken's supply chain.

### **System Boundaries**

The LCA of 1 M2 of Milliken carpet includes:

- Sourcing/extraction Stage
- Manufacturing Stage

Environment

- Delivery and installation Stage
- Use Stage
- End of Life Stage

### Notes on use stage

Carpet manufactured by Milliken carries a limited lifetime warranty. While the actual life time of the carpet is related to several factors, including changing style preference and building traffic, Milliken has adopted a 15-year service life in the LCA model. Results are presented for a single year of use, as well as for a 60-year reference service life of a building, as directed by the PCR.





According to ISO 14025

### **Results of the Assessment**

Results are uniformly provided in units of natural resource energy (MJ/m<sup>2</sup> carpet). The natural resource energy is calculated from the process energy of each manufacturing plant by first including the high heat value (HHV) of fuel combusted per unit of energy transferred to the process (efficiency) plus secondly the energy used to deliver fuel to the point of use in the energy production plant (often known as pre-combustion or delivered energy).

In the multi stage system for the life cycle of the family of Solution Dyed Nylon 6 ES Comfort Plus tile carpets, the natural resource energy is given in Table 5.

Natural Resources [MJ]	Natural Resources [MJ] 12 oz.		28 oz.			
Total	273	336	397			
Table 5: Natural resource energy for 1 m2 of the ES Underscore® Cushion Back Carpet Tile						

Table 5. Natural resource energy for 1 m2 of the E0 onderscores dusinon

Life Cycle Inventory Analysis

The natural resource energy was subdivided into energy sources that are non-renewable and renewable, Tables 6 and 7. In general the average renewables contribution is about 8% of the total energy use.

Non-Renewable Resources [MJ]	12	oz.	20 oz.		28 oz.	
Total	254	100%	315	100%	377	100%
Natural Gas	116.0	46%	139.0	44%	161.0	43%
Crude Oil	107.0	42%	139.0	44%	170.0	45%
Hard Coal	18.7	7%	23.5	7%	28.3	8%
Uranium	9.2	4%	11.3	4%	13.4	4%
Lignite	2.9	1%	3.4	1%	3.9	1%
Peat	0.02	0%	0.02	0%	0.02	0%

Table 6: Non-renewable energy use for Solution Dyed Nylon Type 6,6 ES Underscore® Cushion Back Carpet Tile

Renewable Resources [MJ]	12	12 oz. 20 oz.		28 oz.		
Total	18.9	100%	19.8	100%	20.7	100%
Hydro Power	7.67	41%	8.05	41%	8.44	41%
Solar Energy	10.0	53%	10.3	52%	10.5	51%
Wind Energy	1.04	6%	1.26	6%	1.47	7%
Geothermic	0.18	1%	0.25	1%	0.31	2%

Table 7: Renewable energy use for Solution Dyed Nylon Type 6,6 ES Underscore® Cushion Back Carpet Tile





#### **Milliken Carpet Americas**

Solution Dyed, ES Backing, Nylon 6,6 Underscore®

According to ISO 14025

Resources [kg]	12 oz.	20 oz.	28 oz.
Non-Renewable Material Resources	9.7	11.3	13.0
Wastes [kg]	12 oz.	20 oz.	28 oz.
Hazardous Waste	0	0	0
Non-Hazardous Waste	10.6	12.4	14.3

Table 8: Non-Renewable energy and Waste use for ES Underscore® Cushion Back Carpet Tile

### Life Cycle Impact Assessment

Translating the life cycle inventory data into life cycle impact categories provides additional information for the family of ES Underscore® carpet tiles. As found with the life cycle inventory, the substantial majority of these environmental impacts are attributable to the supply chain and manufacturing of these carpets. Landfill waste, as an impact category showed a different result because the actual carpet tile is landfilled.

The following tables 9-11 present the LCIA results and contribution analysis based on CML 2001-November 2010.

Relative Contribution to CML Life Cycle Impacts for 1 year of Use - Light Weight Product (12 oz)						
	Production	Delivery & Installation	Use (1 yr)	End of Life	Total	
Abiotic Depletion (ADP elements) [kg Sb-Equiv.]	2.5E-05	1.1E-08	1.0E-08	-2.0E-07	2.4E-05	
Acidification Potential (AP) [kg SO2-Equiv.]	3.1E-02	9.7E-05	4.4E-04	2.8E-03	3.4E-02	
Eutrophication Potential (EP) [kg Phosphate - Equiv.]	4.6E-03	1.2E-05	2.0E-05	1.6E-03	6.3E-03	
Global Warming Potential (GWP 100 years) [kg CO2-Equiv.]	14.00	0.05	0.09	1.10	15.25	
Ozone Layer Depletion Potential (ODP, steady state) [kg R11-Equiv.]	1.3E-08	2.3E-12	4.1E-11	3.9E-09	1.7E-08	
Photochem. Ozone Creation Potential (POCP) [kg Ethene-Equiv.]	4.9E-03	2.1E-05	2.4E-05	1.1E-03	6.0E-03	
Relative Contribution to CML Life Cy	cle Impacts for	60 years of Use	e - Light Weigh	nt Product (12 c	oz)	
	Production	Delivery & Installation	Use (1 yr)	End of Life	Total	
Abiotic Depletion (ADP elements) [kg Sb-Equiv.]	9.80E-05	4.26E-08	6.04E-07	-8.05E-07	9.78E-05	
Acidification Potential (AP) [kg SO2-Equiv.]	1.25E-01	3.88E-04	2.67E-02	1.11E-02	1.63E-01	
Eutrophication Potential (EP) [kg Phosphate - Equiv.]	1.86E-02	4.72E-05	1.21E-03	6.49E-03	2.63E-02	
Global Warming Potential (GWP 100 years) [kg CO2-Equiv.]	56.01	0.19	5.60	4.41	66.22	
Ozone Layer Depletion Potential (ODP, steady state) [kg R11-Equiv.]	5.29E-08	9.16E-12	2.49E-09	1.54E-08	7.08E-08	
Photochem. Ozone Creation Potential (POCP) [kg Ethene-Equiv.]	1.95E-02	8.22E-05	1.46E-03	4.28E-03	2.53E-02	

Table 9: Life cycle impact category results for Solution Dyed Nylon Type 6,6 ES Underscore® Cushion Back Carpet Tile,

12 oz





Milliken Carpet Americas

Solution Dyed, ES Backing, Nylon 6,6 Underscore®

According to ISO 14025

Relative Contribution to CML Life Cycle Impacts for 1 year of Use - Mid Weight Product (20 oz)								
	Production	Delivery & Installation	Use (1 yr)	End of Life	Total			
Abiotic Depletion (ADP elements) [kg Sb- Equiv.]	2.66E-05	1.15E-08	1.01E-08	-2.17E-07	2.64E-05			
Acidification Potential (AP) [kg SO2-Equiv.]	4.00E-02	1.04E-04	4.45E-04	2.99E-03	4.36E-02			
Eutrophication Potential (EP) [kg Phosphate - Equiv.]	6.37E-03	1.27E-05	2.02E-05	1.75E-03	8.15E-03			
Global Warming Potential (GWP 100 years) [kg CO2-Equiv.]	18.60	0.05	0.09	1.19	19.93			
Ozone Layer Depletion Potential (ODP, steady state) [kg R11-Equiv.]	1.37E-08	2.46E-12	4.14E-11	4.15E-09	1.78E-08			
Photochem. Ozone Creation Potential (POCP) [kg Ethene-Equiv.]	6.29E-03	2.21E-05	2.44E-05	1.15E-03	7.49E-03			
Relative Contribution to CML Life C	ycle Impacts fo	or 60 years of L	lse - Mid Weig	ght Product (20	oz)			
	Production	Delivery & Installation	Use (1 yr)	End of Life	Total			
Abiotic Depletion (ADP elements) [kg Sb- Equiv.]	1.06E-04	4.58E-08	6.04E-07	-8.67E-07	1.06E-04			
Acidification Potential (AP) [kg SO2-Equiv.]	1.60E-01	4.18E-04	2.67E-02	1.19E-02	1.99E-01			
Eutrophication Potential (EP) [kg Phosphate - Equiv.]	2.55E-02	5.08E-05	1.21E-03	6.99E-03	3.37E-02			
Global Warming Potential (GWP 100 years) [kg CO2-Equiv.]	74.41	0.21	5.60	4.74	84.96			
Ozone Layer Depletion Potential (ODP, steady state) [kg R11-Equiv.]	5.46E-08	9.86E-12	2.49E-09	1.66E-08	7.37E-08			
Photochem. Ozone Creation Potential (POCP) [kg Ethene-Equiv.]	2.52E-02	8.85E-05	1.46E-03	4.60E-03	3.13E-02			

Table 10: Life cycle impact category results for Solution Dyed Nylon Type 6,6 ES Underscore® Cushion Back Carpet Tile,

20 oz





#### Milliken Carpet Americas

Solution Dyed, ES Backing, Nylon 6,6 Underscore®

According to ISO 14025

Relative Contribution to CML Life Cycle Impacts for 1 years of Use - Heavy Weight Product (28 oz)								
	Production	Delivery & Installation	Use (1 yr)	End of Life	Total			
Abiotic Depletion (ADP elements) [kg Sb- Equiv.]	2.86E-05	1.23E-08	1.01E-08	-2.32E-07	2.84E-05			
Acidification Potential (AP) [kg SO2-Equiv.]	4.89E-02	1.12E-04	4.45E-04	3.20E-03	5.26E-02			
Eutrophication Potential (EP) [kg Phosphate - Equiv.]	8.10E-03	1.36E-05	2.02E-05	1.87E-03	1.00E-02			
Global Warming Potential (GWP 100 years) [kg CO2-Equiv.]	23.20	0.06	0.09	1.27	24.62			
Ozone Layer Depletion Potential (ODP, steady state) [kg R11-Equiv.]	1.41E-08	2.64E-12	4.14E-11	4.44E-09	1.86E-08			
Photochem. Ozone Creation Potential (POCP) [kg Ethene-Equiv.]	7.72E-03	2.37E-05	2.44E-05	1.23E-03	9.00E-03			
Relative Contribution to CML Life Cy	cle Impacts fo	or 60 years of l	Jse - Mid Weig	ght Product (28	oz)			
	Production	Delivery & Installation	Use (1 yr)	End of Life	Total			
Abiotic Depletion (ADP elements) [kg Sb- Equiv.]	1.14E-04	4.91E-08	6.04E-07	-9.28E-07	1.14E-04			
Acidification Potential (AP) [kg SO2-Equiv.]	1.96E-01	4.47E-04	2.67E-02	1.28E-02	2.35E-01			
Eutrophication Potential (EP) [kg Phosphate - Equiv.]	3.24E-02	5.44E-05	1.21E-03	7.48E-03	4.11E-02			
Global Warming Potential (GWP 100 years) [kg CO2-Equiv.]	92.80	0.22	5.60	5.08	103.70			
Ozone Layer Depletion Potential (ODP, steady state) [kg R11-Equiv.]	5.63E-08	1.06E-11	2.49E-09	1.78E-08	7.66E-08			
Photochem. Ozone Creation Potential (POCP) [kg Ethene-Equiv.]	3.09E-02	9.48E-05	1.46E-03	4.93E-03	3.74E-02			

 Table 11: Life cycle impact category results for Solution dyed Nylon Type 6,6 ES Underscore® Cushion Back Carpet Tile,

 28 oz

## Interpretation

The use of energy in the supply chain and the carpet manufacturing plant to produce the ES Comfort Plus® family of floor coverings is the dominant contributor to the life cycle energy and impacts. Generally, the supply chain and manufacture phase comprise about 98% of the environmental footprint of these carpets. The use phase is the second largest impact stage and is evaluated for a one year period, since the actual frequency of replacement is unknown. Because of the polymeric nature of the carpet composition, the end-of-life impact is negligible, except for the consumption of landfill volume. As recycling of carpet grows (based on the Milliken Landfill Diversion Program), the contribution to landfill volume will decrease even further.

The information in the EPD is provided to demonstrate that Milliken has a commitment to understand the complete life cycle of the ES Underscore® family of products for our customers. That understanding is the mechanism by which Milliken will continue to improve the sustainability of these products for our customers.





According to ISO 14025

# Additional Information, Evidence, and Test Results

- NSF 140-2007 Sustainable Carpet Assessment Standard
- MTS / SMaRT Consensus Sustainable Product Standard Platinum
- Carbon Neutral Certified Leonardo Academy
- Carpet and Rug Institute (CRI) Green Label Plus & Green Label Certified

## References

ISO 14025 Environmental labels and declarations-Type III Environmental Declarations – Principals and Procedures

- ISO 14040 Life Cycle Assessment- Principles and Framework
- ISO 14044 Life Cycle Assessment- Requirements and Guidelines

ISO 21930 Sustainability in Building Construction-Environmental Declaration of Building Products

Federal Trade Commission (FTC) Environmental Guidelines





**Environment** 

According to ISO 14025

# Appendix

The following tables are included to allow various face weigh products to be evaluated within this EPD for the product listed.

• Solution Dyed, Type 6,6 ES ES Underscore® (CML Results) - 1 Year

Yarn Face Weight [oz/sq yd]	12	13	14	15	16	17	18	19	20
CML Impact Categories									
Abiotic Depletion (ADP elements) [kg Sb-Equiv.]	2.43E-05	2.46E-05	2.48E-05	2.51E-05	2.53E-05	2.56E-05	2.59E-05	2.61E-05	2.64E-05
Acidification (AP) [kg SO2-Equiv.]	3.45E-02	3.56E-02	3.67E-02	3.79E-02	3.90E-02	4.02E-02	4.13E-02	4.24E-02	4.36E-02
Eutrophication (EP) [kg Phosphate-Equiv.]	6.30E-03	6.53E-03	6.76E-03	6.99E-03	7.22E-03	7.46E-03	7.69E-03	7.92E-03	8.15E-03
Global Warming (GWP 100 years) [kg CO2-Equiv.]	15.25	15.83	16.42	17.00	17.59	18.18	18.76	19.35	19.93
Ozone Depletion (ODP, steady state) [kg R11-Equiv.]	1.71E-08	1.72E-08	1.73E-08	1.74E-08	1.75E-08	1.76E-08	1.77E-08	1.78E-08	1.78E-08
Photochem. Ozone Creation Potential (POCP) [kg Ethene-Equiv.]	5.98E-03	6.17E-03	6.36E-03	6.55E-03	6.74E-03	6.92E-03	7.11E-03	7.30E-03	7.49E-03
Primary Energy [MJ]									
Primary Energy - non renewable	254.1	261.8	269.4	277.1	284.7	292.4	300.0	307.7	315.3
Primary Energy -renewable Resources	22.6	22.7	22.8	22.9	23.0	23.1	23.2	23.4	23.5
Resources [Kg]									
Non Renewable Material Resources	9.7	9.9	10.1	10.3	10.5	10.7	10.9	11.1	11.3
Waste [Kg]									
Non Hazardous Wastes	10.6	10.8	11.1	11.3	11.5	11.8	12.0	12.2	12.4
Hazardous Waste	0	0	0	0	0	0	0	0	0

Yarn Face Weight [oz/sq yd]	21	22	23	24	25	26	27	28
CML Impact Categories								
Abiotic Depletion (ADP elements) [kg Sb-Equiv.]	2.66E-05	2.69E-05	2.71E-05	2.74E-05	2.76E-05	2.79E-05	2.82E-05	2.84E-05
Acidification (AP) [kg SO2-Equiv.]	4.47E-02	4.58E-02	4.70E-02	4.81E-02	4.92E-02	5.04E-02	5.15E-02	5.26E-02
Eutrophication (EP) [kg Phosphate-Equiv.]	8.38E-03	8.61E-03	8.85E-03	9.08E-03	9.31E-03	9.54E-03	9.77E-03	1.00E-02
Global Warming (GWP 100 years) [kg CO2-Equiv.]	20.52	21.10	21.69	22.28	22.86	23.45	24.03	24.62
Ozone Depletion (ODP, steady state) [kg R11-Equiv.]	1.79E-08	1.80E-08	1.81E-08	1.82E-08	1.83E-08	1.84E-08	1.85E-08	1.86E-08
Photochem. Ozone Creation Potential (POCP) [kg Ethene-Equiv.]	7.68E-03	7.87E-03	8.06E-03	8.24E-03	8.43E-03	8.62E-03	8.81E-03	9.00E-03
Primary Energy [MJ]								
Primary Energy - non renewable	323.0	330.6	338.3	345.9	353.6	361.2	368.9	376.5
Primary Energy -renewable Resources	23.6	23.7	23.8	23.9	24.0	24.1	24.2	24.4
Resources [Kg]								
Non Renewable Material Resources	11.6	11.8	12.0	12.2	12.4	12.6	12.8	13
Waste [Kg]								
Non Hazardous Wastes	12.7	12.9	13.1	13.4	13.6	13.8	14.1	14.3
Hazardous Waste	0	0	0	0	0	0	0	0

