Whether the user has a CPU, laptop, or tablet computer, ESI's technology solutions allow the latest technology tools to fit seamlessly into the workspace. ESI's technology solutions also include public access computer stations, as well as mobile and standing workstations.



1.24



The ErgoRise series introduces budget friendly sit-to-stand solutions.

0

- .



ERGORISE LIFT NON

SIT-TO-STAND WORKSTATION

- Clamps to the front or back of the work surface
- Can mount to work surfaces 30" deep or less
- 4" of clearance is needed underneath work surface for clamp
- Pneumatic height adjustment
- Weight Capacity: 20 lbs
- Height Adjustment Range: 16"
- Top Platform: 27" X 15.75"
- Top platform includes grommet hole for cable management
- Keyboard Platform: 27" X 10.5"
- Keyboard platform includes palm rest
- Palm rest can be positioned on left or right side of keyboard platform

PART #	LIST PRICE
LIFT-SLV	\$515
MONITOR ARM SOLD SEPARATELY	

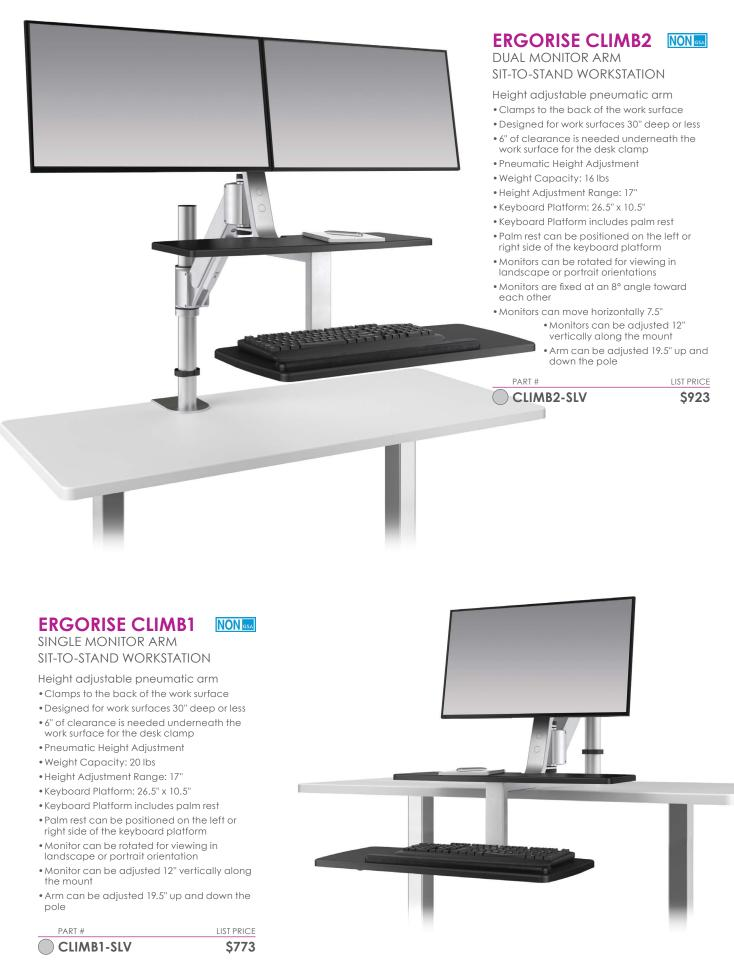
REVERSIBLE

The LIFT can be reversed to mount to the front or back of a work surface



EASY ACCESS Transitioning from sit to stand is simple, convenient, and always within reach.

TECHNOLOGY SOLUTIONS





TITAN SERIES PUBLIC ACCESS COMPUTER (PAC) STATION

- Keyboard Arm and Monitor Arm can be positioned anywhere along the wall track
- For left or right-handed users
- Keyboard tray folds up or down to save space
- Monitor weight range: 6.5 17.6 lbs
- Monitor arm Height Adjustment Range: 12.5"
- Monitor arm extension: 22.5"
- Keyboard arm extension: 23"
- Includes track covers to conceal cords



TITAN-EDGE SINGLE TRACK

• One 31.5" aluminum alloy wall track

LIST PRICE

\$1,170

- EDGE monitor arm (pg. 6)
- Keyboard platform



TITAN2-EDGE DUAL TRACK

- Two 31.5" aluminum alloy wall tracks (63" total)
- EDGE monitor arm (pg. 6)
- Keyboard platform
- PAC-CPUMINI CPU holder

PART # LIST PRICE TITAN2-EDGE \$1,355



PART #

TITAN-EDGE

48 HOUR SHIPPING

MOBILITY Make your technolog mobile with a Workstation On Whe

WOW SERIES WORKSTATION ON WHEELS

- Pneumatic lift platform with wire controller
- 5-star base with heavy-duty casters • 2 lockable
- Includes cable management system
- Platform measurement: 26.5" W x 22.5" D
- Platform height adjustment: 28"-41"
- Base measurement: 28" diameter
- Weight Capacity: 20 lbs

WOW COMPLETE WORKSTATION

- Includes:
- Adjustable CPU Holder
- Palm rest
- Fixed monitor mount
- CPU Holder dimensions: • Adjustable height: 13" - 21"
- Adjustable width: 2.5" 8.25" LIST PRICE PART #

FARI#	LISI	ΓR
WOW	\$1 ,	3

WOW01 BASE MODEL

- Effortless height adjustment
- Ideal for mobile height adjustability
- Additional accessories available

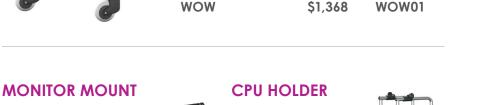
PART # **WOW01**

LIST PRICE

\$231



\$885



- Adjustable CPU Holder for WÓW
 - Nonporous foam material prevents CPU damage • Can be cleaned and sanitized to maintain a

• Fixed height

adjustment


• Monitor Tilt: +25°/-90°

•90° portrait/landscape

• 90° side-to-side rotation

41

28"



193	WOW-CPU	

For more information and options, please visit our website at esiergo.com

48 HOUR SHIPPING







CPUMINI SMALL PROFILE

- 360° swivel
- 13.4" ball bearing glide track
- Adjustable width: 3.25" 6"
- Adjustable height: 16" 23"
- Load capacity: 55 lbs
- Fits CPUs 5" to 20" in overall height

CPU05

HEAVY DUTY

- 360° swivel • 17.75" glide track
- Adjustable width: 2.5" 8.25"
- Adjustable height: 13" 21"
- Load capacity: 100 lbs

CPU01

- SIMPLE
- 360° swivel
- 17.75" glide track
- Adjustable 60" straps
- Load capacity: 125 lbs
- Nylon security bands

PART #	LIST PRICE	PART #	LIST PRICE	PART #	LIST PRICE
CPUMINI	\$178	CPU05	\$207	CPU01	\$159





CPUCART MOBILE CART

- Fits CPU's ranging from 3.8"W 9"W
- Load capacity: 160 lbs
- CPU sits in adjustable tray
- 4 swivel caster wheels (2 locking)
- Easy to assemble; no tools required to make adjustments

CPU-TC THIN CLIENT

- Mounts between the monitor arm and monitor (see right)
- Adjustable Width:
- 1.375" 2.25"
- Conforms to VESA 75mm/100mm
- Adjustment knobs are tamper and vibration resistant

PART #	
CPUCART-1	

\$14	3	CPU-TC
LIST PRI	CE	PART #



BLLT



FACTORY & SHOWROOM 4030 EAST QUENTON DRIVE MESA, ARIZONA 85215

CHICAGO SHOWROOM MERCHANDISE MART SHOWROOM 10-100 CHICAGO, ILLINOIS 60654

-

P: 800.833.3746 info@esiergo.com esiergo.com