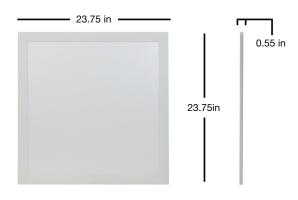


PRODUCT SPECIFICATIONS

2x2 Luminaire Flatlight™ Fixture

Replaces existing fluorescent 2x2 Luminaires

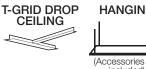


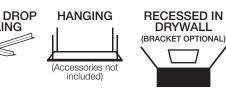
ADVANTAGES

- Internal driver allows for TruFlat™Mounting
- Edge-lit LED provides a thin energy efficient light source with excellent uniformity
- 90° bezel edge
- Lasts 60%* longer than standard troffer lighting
- Bright uniform light
- Low heat dissipation reduce HVAC costs
- Low energy consumption
- Replaces fluorescent fixture and tube
- Environmentally positive RoHS compliant
- Type IC Rated
- 5 year limited warranty

APPLICATIONS

Suitable for dry and damp locations





| SPECIFICATIONS | |
|-----------------------|--------------------|
| Model Number | FLT22C40MDUP44-A |
| Power | 48W |
| AC Voltage, Frequency | 110~300V, 50/60 Hz |
| Color Temp (nom.) | 4000K |
| Operation Temp | - 20°C ~ 40°C |
| CRI | ≥80 |
| Lumen Output (min.) | 4300 lm |
| Dimming | No |
| Lifetime Rating | 50,000 Hrs |

| PACKAGING | |
|----------------------------|-------------------------|
| Weight (±0.5 lb) | 10.0 lbs |
| Mounting plate | 2.8 lbs |
| Size (L x W x H) (±0.1 in) | 23.75 x 23.75 x 0.55 in |
| Box Dimensions | 28 x 27.5 x 2.6 in |
| Gross Weight | 15.4 lbs |
| UPC | 8 55158 00317 1 |









INCLUDED IN BOX

- Mounting plate
- Installation guide
- Installation bracket
- Grounding wire
- Wire Nuts (3)
- Junction box screws (2)
- Dry wall screws (4)
- Butterfly screw (4)



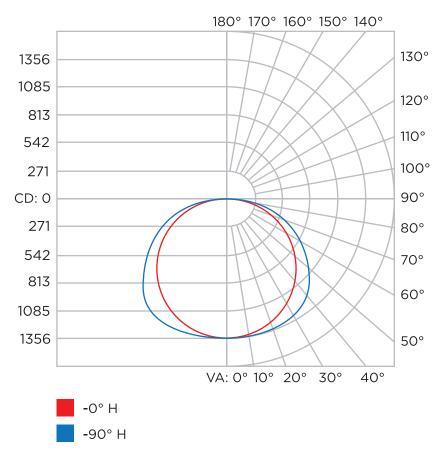


HARD SURFACE





Polar Candela Distribution



Illuminance at a Distance

