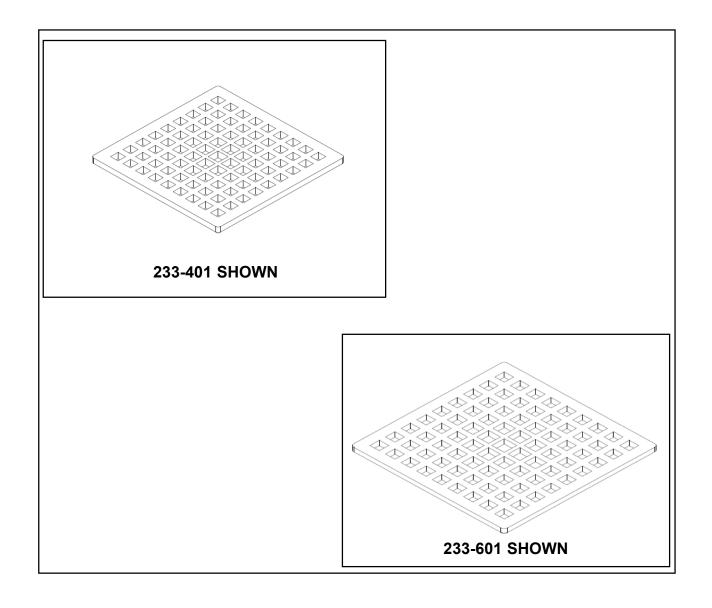
## 4" AND 6"DRAIN GRID



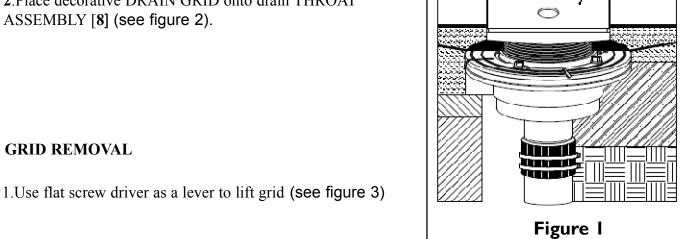
Model No: NWP 233-401, 233-402, 233-403, 233-404, 233-405 NWP 233-601, 233-602, 233-603, 233-604, 233-605

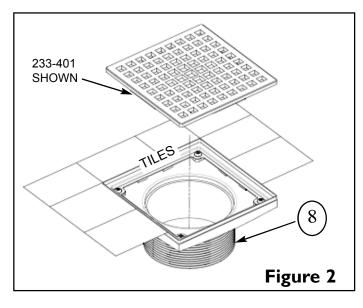


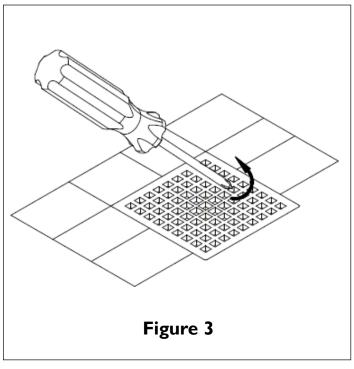
## INSTALLATION INSTRUCTIONS

## **GRID INSTALLATION**

- 1. After completion of finished flooring, remove plastic MUDGUARD [10] by drilling a hole in the center and pull out.(see figure 1)
- 2.Place decorative DRAIN GRID onto drain THROAT ASSEMBLY [8] (see figure 2).







10