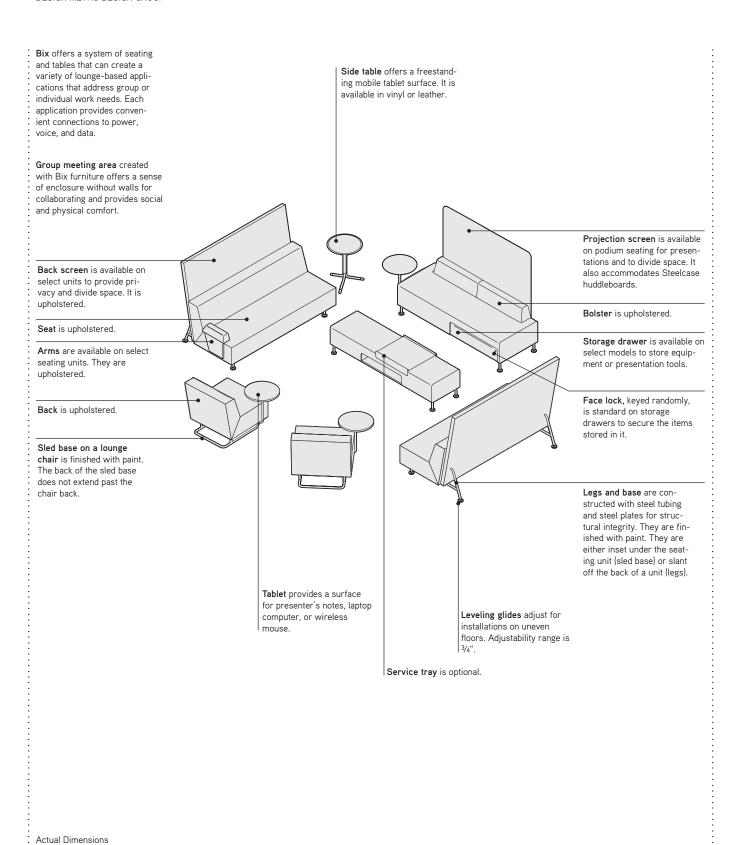
## Bix

#### DESIGN METRO DESIGN GROUP



►See page 102

#### **Product Details**

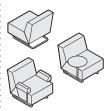


Individual work-booth area provides an alternative to a confined workstation. It offers a semi-private setting for temporary tasks that require projects to be spread out. It is created by grouping two straight sectionals or lounge chairs with a 27"H work-booth table.

Tip: Extended corner sectionals or straight sections with arms should not be used in a workbooth application because access to the seating area is obstructed.



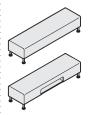
Lounge chairs are available with or without upholstered back screens. Models with upholstered arms are also available.



Sled lounge chairs feature a compact base that is designed for small spaces or to be used flush against the wall. They are available with or without upholstered arms or a tablet arm.



Sectional seating is offered in corner, extended corner, and straight units to provide a variety of configurations. They are offered with or without back screens and with or without arms. All sections include an integrated ganging device. Corner sectional units are handed. Handedness is determined by the location of the back screen or back support legs.

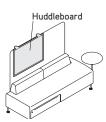


Bench provides a backless seating option. It can also be used as an alternative soft occasional table. An open storage space that is accessible from either side is available for storing magazine and media equipment. Bench can accommodate a service tray.

18" seat height is an available option on all lounge, sectional seating, bench, and podiums. This option should not be used in conjunction with work booth tables. It allows a higher sit for healthcare applications.



Podium serves as a focal point for lounge-based meeting spaces and provides comfortable seating for the presenter. A lockable storage drawer secures projection equipment or presentation tools. A fixed tablet arm provides a surface for presenter's notes, laptop computer, or wireless mouse. Podium can accommodate a service tray.



Integrated projection screen is available on select podium units for slides or projected digital media. It can also be used to divide an open space. The screen is a fine white mesh that allows light to filter through when the screen is used as a space divider. It also accommodates a Steelcase huddleboard.



Service tray rests on benches and podium units for food service or to support projection equipment in a loungebase meeting space. A dark gray vinyl mat provides a nonslip surface.

Multiple fabrics can be specified on lounge, sectional, and podium seating units for an additional fee per specified fabric.

- Seat cushion and sides of seat cushion - no additional fee
- Back cushion and sides of back cushion additional fee
- Back screen (if selected) -
- no additional fee • Armrest (if selected) - no

additional fee

See Bix Multi-Fabric
Diagram and Yardage
Request Form, page 118.
Tip: Fabric for the seat and back
is specified separate from the
back screen, if selected. For a
monochromatic look, specify the
same fabric for both the seat and
back and back screen.

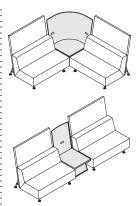




30"W corner sectional units are available with the two fabric direction options for the seat – railroaded or cut-right. Seat fabric direction is determined by its relationship to the back screen or back support legs.

Tip: Seat fabric on extended corner and straight sections is always railroaded.

▶ Page 120



Bridge tables integrate with Bix sectional seating to create a range of loungebased applications and are available with two top shapes - rectangular and corner. Translucent screens are available to create a sense of visual privacy for open space environments. The worksurface is available with or without a grommet and an optional power, voice, and data module. The rectangular table features an integrated 18"W x 121/2"H tilted display surface for magazines or project folders. Tip: Bridge tables are used with sectional seating. They do not attach to benches or podiums.

Corner bridge tables are offered in 20" table height option to be used with the 18" seat height option only.



Occassional tables are freestanding 18"H tables that can be used a variety of lounge applications. They are available with a round, square, or rectangular top. The tops are available with or without a grommet and an optional power, voice, and data module.

## Bix continued

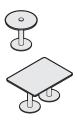
#### DESIGN METRO DESIGN GROUP





Plastic edge Wood edge

Edge detail is available in either plastic or wood edge.



Work-booth tables are freestanding 27"H tables that are used with sectional seating to create a work-booth configuration. They are available with either a round or rectangular top. The tops are available with or without a grommet and an optional power, voice, and data module. Base features a low profile for foot clearance.



Side table offers a freestanding, mobile tablet surface. The tripod base allows it to be positioned close to a seating unit. The top is available in vinyl or leather.

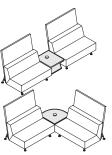


Back screen is available on lounge and sectional seating. It is fully upholstered with a zipper detail. However, it is not removable. Back screens must be ordered with the chair. It cannot be retrofitted to an existing backless lounge chair or seating sections.

#### Connections



Integrated ganging device, included, connects sectional seating units together in the field. It is not intended for user reconfiguration.

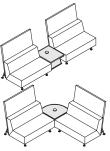


Bridge tables connect on both sides between sectional seating units. A rectangular top is used in an in-line configuration. A corner top is used in an L-shape configuration. Exception: Bridge tables cannot attach to a seating unit with

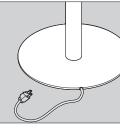
Lounge chairs are independent and are not intended to connect to sectional units or bridge tables.

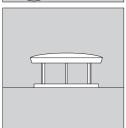
►See How To Plan, page 104

#### Wiring & Cabling

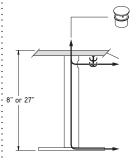


Bridge tables are available with a grommet, factory installed, to allow cords and cables to pass through the top. Wire management clips, attached to the underside of the top, are used to route cords and cables. A power, voice, and data module can be inserted in the grommet.





Occasional and work-booth tables are available with a factory-installed grommet located over each column and base to allow cords and cables to pass through the top. A power, voice, and data module can be inserted in each grommet location



Column and base of occasional and work-booth tables are used to route and conceal cords. The cords pass through the worksurface down through the column and out through a mouse hole in the base plate. Bases have mouse holes facing four directions so cords can be directed to power and communication sources. Cords should be routed through the concealed channels and out the mouse holes during the installation of the table base.

Hole at the top of each column allows cords to be routed between tables directly below the worksurfaces. Wire management clips are included for routing purposes.





Power, voice, and data module can be installed in the grommet locations to bring power and communication to the worksurface. Each module is equipped with two 110volt electrical outlets and one snap-in voice/data module insert consisting of dual CAT 5 RJ45 universal T568A/B jacks. It is UL listed and CSA certified. It has a 6' power cord. For additional data/voice outlet options, please contact Metro customer service at 1.800.627.6770.

Hardwired applications

require on-site modifications by a licensed electrician following all local electrical code requirements.

Tip: The base will accommodate a 3/8" diameter flex-conduit.

#### Surface Materials

#### Seat and back

• Fabric

#### Arms

• Fabric

Bolster

• Fabric

#### Legs

Paint

#### Sled base

• Paint

#### Glides

• Paint and nylon bottom

#### Back screen

• Fabric

#### Projection screen

· White mesh only

#### Projection screen frame Paint

#### Tablet surface

• Dark gray vinyl only

#### Tablet support

Paint

## Open storage interior

Paint

#### Storage drawer front

- Laminate (standard)
- Wood (option)
- · Custom wood finish (option)

#### Integrated storage drawer pull

Paint

#### Service tray frame

Paint

#### Service tray mat

· Dark gray vinyl only

#### Bridge, occasional, and work-booth table surface

- Laminate with matching 3 mm plastic edge
- Wood with matching wood
- Custom wood finish (option)

#### Bridge table frame and tilted display surface

Paint

#### Bridge table screen

• Translucent material

#### Occasional and work-booth table base

• Paint (textured only)

#### Grommet

· Black plastic only

## Side table surface and base

- Dark gray vinyl
- · Cream Bix leather

#### Side table base

- Paint (vinyl)
- Silver (leather)

Note: Refer to pages 418 for additional surface materials information.

#### Programs & Services

Fire code seating (FCS) modifications are available to meet CAL TB133 requirements. ►See page 11.

#### Customer's Own Material/Leather (COM/COL)

Program is available.

▶See Surface Materials for additional information, page 418.

Note: Due to unusual upholstery conditions inherent in the design of Bix, not all seating fabrics may be specified. Refer to www.metrofurniture.com for a list of pre-approved Designtex fabrics on Bix. Pre-approval is required for all COM fabric. Also, due to the geometric shapes and flat planes of the Bix design, seat fabric tautness will vary depending upon the amount of stretch in the fabric. Leather naturally stretches with use.

#### Designers

Metro Design Group I San Francisco

## Bix continued

## DESIGN METRO DESIGN GROUP

Actual Dimensions								
	<b>Overall</b> Depth	Width	Height	<b>Seat</b> Depth	Width	Seat Height From Floor	Back Height From Seat	Arm Height
Lounge	381/2"	26" or 30"	29" or 31"	191/2"	26"	16" or 18"	131/2"	22"
Sled lounge	301/2"	26" or 30"	29"	191/2"	26"	16"	131/2"	22"
Corner sectional	381/2"	30"	29" or 31" 49½" or 51½"	191⁄2"	191/2"	16" or 18"	131/2"	N.A.
Extended corner sectional	381/2"	54" or 56"	29" or 31" 49½" or 51½"	191⁄2"	48" or 72"	16" or 18"	131/2"	221/2"
Straight sectional, no arms	381/2"	48" or 72"	29" or 31" 49½" or 51½"	191⁄2"	48" or 72"	16" or 18"	131/2"	N.A.
Straight sectional, one arm	381/2"	50" or 74"	29" or 31" 49½" or 51½"	191⁄2"	48" or 72"	16" or 18"	131/2"	221/2"
Straight sectional, two arms	381/2"	52" or 76"	29" or 31"	191/2"	48" or 72"	16" or 18"	131/2"	221/2"
Back screen	13/4"	23½", 45½", 51½", or 69"	431/2"	N.A.	N.A.	N.A.	N.A.	N.A.
Bench	191/2"	48" or 72"	16" or 18"	N.A.	N.A.	16" or 18"	N.A.	N.A.
Podium	261/2"	811/8" Includes tablet	25" or 27" 52" or 54"	191⁄2"	N.A.	16" or 18"	7" or 34"	N.A.
Podium tablet arm	17" Dia.	N.A.	26"	N.A.	N.A.	N.A.	N.A.	N.A.
Projection screen	N.A.	59"	27"	N.A.	N.A.	N.A.	N.A.	N.A.
Service tray	20"	22"	4"	N.A.	N.A.	N.A.	N.A.	N.A.
Service tray mat area	181/4"	211/2"	N.A.	N.A.	N.A.	N.A.	N.A.	N.A.
Rectangular bridge table	26"	22"	18" or 46"	N.A.	N.A.	N.A.	N.A.	N.A.
Corner bridge tables	26"	26"	18" or 20" 46" or 48"	N.A.	N.A.	N.A.	N.A.	N.A.
Bridge table screen	N.A.	22"	46"	N.A.	N.A.	N.A.	N.A.	N.A.
Round occasional tables	20" or 28" Dia.	N.A.	18"	N.A.	N.A.	N.A.	N.A.	N.A.
Square occasional tables	24"	24"	18"	N.A.	N.A.	N.A.	N.A.	N.A.
Rectangular occasional tables	24"	48" or 72"	18"	N.A.	N.A.	N.A.	N.A.	N.A.
Occasional table base	18" Dia.	N.A.	N.A.	N.A.	N.A.	N.A.	N.A.	N.A.
Occasional table column	4" Dia.	N.A.	N.A.	N.A.	N.A.	N.A.	N.A.	N.A.
Round work-booth tables	20" or 28" Dia.	N.A.	27"	N.A.	N.A.	N.A.	N.A.	N.A.
Rectangular work-booth tables	36"	48" or 72"	27"	N.A.	N.A.	N.A.	N.A.	N.A.
Side table	17" Dia.	N.A.	23"	N.A.	N.A.	N.A.	N.A.	N.A.

Coalesse

Bix

DESIGN METRO DESIGN GROUP

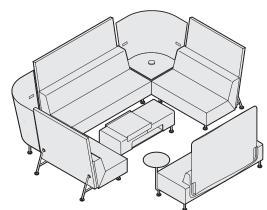
Lounge Seatir

## Bix How To Plan

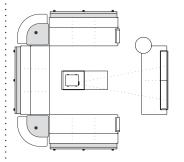
DESIGN METRO DESIGN GROUP

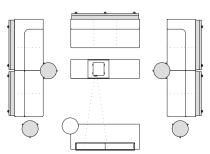
# Configuration guidelines — work settings with podium, benches & bridge tables

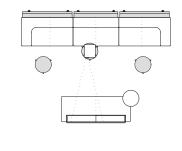
A variety of configurations may be created to support lounge-based meeting spaces using the Bix podium as a focal point. Benches and bridge tables support media projection equipment. As projection equipment varies, you will need to verify the distance required between the equipment and projection screen when planning your space. The examples below are suggested layouts.

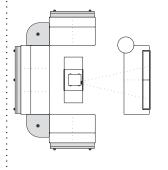


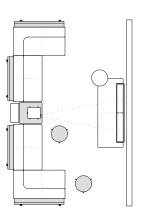
#### Configuration Examples

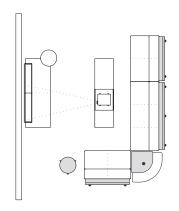


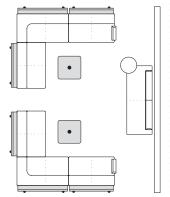












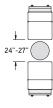
Configuration guidelines work-booths with 27" high tables

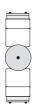
Two straight sections are grouped with 27" high tables to create work-booth applications. Lounge chairs may also be specified with 27" high tables to create a two-person work-booth. Facing seats edges should be spaced 24"-27" apart from one another to accommodate leg clearance

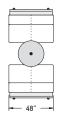
and maintain the correct user relationship to the worksurface. The table base is centered within the 24"-27" space.

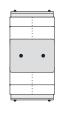


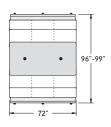
#### Configuration Examples







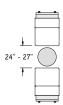


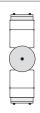


Configuration guidelines work settings with 18" high tables

A variety of configurations may be created by combining sectional seating and 18" high tables. The Bix system is built upon

a 12"/24" dimension module for planning. Seats are 24" wide. Rectangular tables are 24" deep. Tables are spaced 12" from seat edges. A 24" opening should be maintained for large 360° group enclaves.

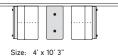




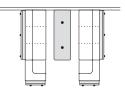
#### Configuration Examples



Size: 26" x 10' 7" Seats: 2



Size: 4' x 10' 3" Seats: 4



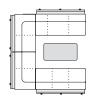
Size: 9' 1" x 10' 3" Seats: 6 - 8



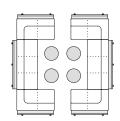
Size: 10' 3" x 7' 1" Seats: 5 - 6



Size: 9' x 10' 3"



Size: 10' 3" x 9' 1" Seats: 6 - 8



Size: 12' 3" x 12' 3" Seats: 8 - 10

## Bix How To Plan continued

#### DESIGN METRO DESIGN GROUP

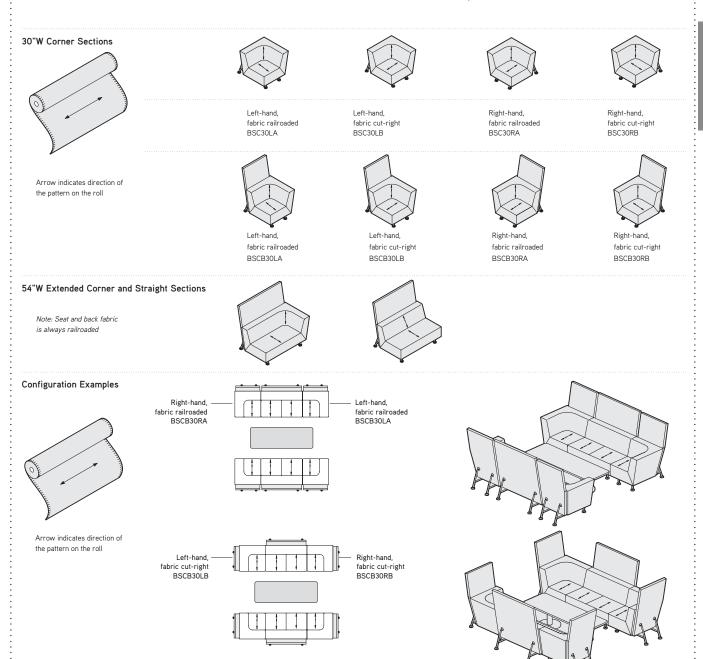
## Configuration guidelines – DON'TS • 30" wide corner sections are not intended to be freestanding. 30" wide corner sections must always be connected to an adjoining 54" wide extended corner or straight section, using the ganging hardware provided. • Individual lounge chairs are independent elements not designed as a module within the seating system. The lounge chair seat is wider than the 24" system module and lounge chairs do not include ganging hardware. Bridge tables also do not connect to lounge chairs. • Do not create a U-shaped configuration with a 27" high rectangular table. Access to the closed end is difficult and the table edge is too far from reach for the user. • Do not use 54" wide extended corner sections or straight sections with arms to create a workbooth configuration with 27" high tables. Access is obstructed. • Bridge tables must be connected on both sides to a seating section. • Bridge tables do not connect to seating sections with arms. Seating sections do not gang with arms at the seam. • Do not attach 30" wide corner sections to a corner bridge table. This application does not allow enough leg room for two users. • Bridge tables do not attach to benches or podiums.

#### Orientation & fabric direction

Corner units are handed from a facing position. Handedness for 30"W corner units is determined by the location of the back-screen or back support legs. Location of back-screens should be considered for each configuration. In order to create a consistent pattern across seats in the configuration, 30"W corner units are available with two seat fabric direction options. Seat fabric direction is determined by its relationship to the back-screen or back

support legs. Seat and back fabric on 54"W extended corner and straight sections is always railroaded.

Examples below assume a striped patterned fabric:



## Bix Lounge Chairs

DESIGN METRO DESIGN GROUP

Tip: Fabric for the seat and back is specified separate from the back screen, if selected. For a monochromatic look, specify the same fabric for both the seat and back and back screen.

Tip: Fabrics and leathers will appear loose with comfort wrinkles when upholstered.

Need help?
Product details

page 98

#### Standard Includes Required to Specify

• Seat, back, and arms, if selected: fabric or leather

• Legs: paint

Adjustable glides: paint to match legs

• Back screen, if selected: fabric

· Leveling wrench

- 1 Style number
- 2 Number of fabrics if contrasting fabric style number is selected
- 3 Fabric or leather color number for seat, back, and arms, if selected
- 4 Paint color number for legs and glides
- 5 Fabric color number for back screen, if selected
- 6 Options, if selected (see below)
- ► See Surface Materials, page 418.

Tip: When specifying fabric
in different price grades, the
highest price grade prevails.

Tip: The COM yards and COL square footage listed on this page reflect the requirements for a single fabric that are based on non-directional 54"W material applied railroaded. For multi-fabric COM requirements, please refer to Multi-Fabric Yardage.

Page 119

	Options	U.S. Price	Required to Specify
Surface Materials	Contrasting fabric	+\$100 per fabric	Add suffix ${\bf K}$ to the style number and select fabric color number.
	Fire code seating (CAL TI	B133)	
	Lounge	+\$350	Specify with CAL TB133.
	<ul> <li>Lounge with arms</li> </ul>	+\$490	Specify with CAL TB133.
	-		► See CAL TB133 Compliance Program
			Chart in resources section, page 14.
Seat Height	• 18" seat height	+\$200	Specify with 18" seat height.
Related	Sectional seating		▶ Page 110
Products	Bench		▶ Page 116
	<ul> <li>Podium</li> </ul>		▶ Page 117
	<ul> <li>Occasional tables</li> </ul>		▶ Page 124
	<ul> <li>Work booth tables</li> </ul>		▶ Page 125
	<ul> <li>Side tables</li> </ul>		▶ Page 126

# Specification Information Style U.S. Base Prices Number Fabric Grades: Leather Grades: COM 6 7 8 9 10 11 12 13 14 COL C E







#### Lounge Chair

BL26XX \$1450 \$1525 \$1562 \$1591 \$1662 \$1702 \$1734 \$1805 \$1930 \$1993 \$1630 \$2465 \$2615 COM/yds = 2<sup>3</sup>/<sub>4</sub>, COL/sq ft = 55

#### Lounge Chair with Arms

**BL26AA** \$2017 \$2132 \$2182 \$2221 \$2319 \$2372 \$2416 \$2514 \$2685 \$2770 \$2284 \$3202 \$3382 COM/yds = 3<sup>3</sup>/<sub>4</sub>, COL/sq ft = 73

#### Lounge Chair with Back Screen

**BLB26XX** \$2063 \$2208 \$2269 \$2315 \$2432 \$2496 \$2549 \$2666 \$2872 \$2974 \$2337 \$3588 \$3828

Chair: COM/yds = 23/4, COL/sq ft = 55

Screen: COM/yds = 13/4



For Canadian Pricing
Multiply U.S. Price by the
Canadian price factor.

See page 1 for details.

►Need help?

Tip: The COM yards and COL square footage listed on this page reflect the requirements for a single fabric that are based on non-directional 54"W material applied railroaded. For multi-fabric COM requirements, please refer to Multi-Fabric Yardage. ▶Page 119

Tip: When specifying fabric in different price grades, the highest price grade prevails.

#### Standard Includes

• Seat, back, and arms, if selected: fabric or leather

Product details, • Base and tablet support, if selected: paint page 98

• Tablet surface: dark gray vinyl only

1 Style number

Required to Specify

- 2 Number of fabrics if contrasting fabric style number is selected
- 3 Fabric or leather color number for seat, back, and arms, if selected
- 4 Paint color number for base and tablet, if selected
- 5 Options, if selected (see below)
- ► See Surface Materials, page 418.

Options	U.S. Price	Required to Specify
Contrasting fabric	+\$100 per fabric	Add suffix <b>K</b> to the style number and select fabric color number.
Fire code seating		
<ul> <li>Lounge</li> </ul>	+\$350	Specify with CAL TB133.
<ul> <li>Lounge with arms</li> </ul>	+\$490	Specify with CAL TB133.
		► See CAL TB133 Compliance Program
		Chart in resources section, page 14.
Bench		▶ Page 116
<ul> <li>Podium</li> </ul>		▶ Page 117
<ul> <li>Occasional tables</li> </ul>		▶ Page 124
<ul> <li>Side tables</li> </ul>		▶ Page 126
	Contrasting fabric      Fire code seating     Lounge     Lounge with arms      Bench     Podium     Occasional tables	Contrasting fabric +\$100 per fabric  Fire code seating     Lounge +\$350     Lounge with arms +\$490   Bench     Podium     Occasional tables

Specificati	on Inforr	nation											
Style	U.S. B	ase Pri	ces										
Number	Fabric	Grades	5:								Leathe	r Grad	es:
	COM	6	7	8	9	10	11	12	13	14	COL	С	Е













### Sled Lounge Chair

BLD26XX \$1290 \$1365 \$1402 \$1431 \$1502 \$1542 \$1574 \$2305 \$2455 \$1645 \$1770 \$1833 \$1411  $COM/yds = 2^3/4$ , COL/sq ft = 55

#### Sled Lounge Chair with Arms

BLD26AA \$1857 \$1972 \$2022 \$2061 \$2159 \$2212 \$2256 \$2354 \$2525 \$2610 \$2031 \$3042 \$3222 COM/yds = 33/4, COL/sq ft = 73

## Sled Lounge Chair with Left-Hand Tablet Arm

BLD26TX \$1568 \$1643 \$1680 \$1709 \$1780 \$1820 \$1852 \$1923 \$2048 \$2111 \$1715 \$2583 \$2733  $COM/yds = 2^{3/4}$ , COL/sq ft = 55

#### Sled Lounge Chair with Right-Hand Tablet Arm

BLD26XT \$1568 \$1643 \$1680 \$1709 \$1780 \$1820 \$1852 \$1923 \$2048 \$2111 \$1715 \$2583 \$2733 COM/yds = 23/4, COL/sq ft = 55



For Canadian Pricing Multiply U.S. Price by the Canadian price factor. ► See page 1 for details.

## Bix Sectional Seating

DESIGN METRO DESIGN GROUP

Tip: Fabric for the seat and back is specified separate from the back screen, if selected. For a monochromatic look, specify the same fabric for both the seat and back, and back screen.

Tip: The COM yards and COL square footage listed on these pages reflect the requirements for a single fabric that are based on non-directional 54"W material applied railroaded. For multi-fabric COM requirements, please refer to Multi-Fabric Yardage.

Page 119

Tip: When specifying fabric in different price groups, the highest price group prevails.

Tip: Fabrics and leathers will appear loose with comfort wrinkles when upholstered.

Tip: 30"W corner sections are available with two seat fabric direction options – railroaded or cut-right. Illustrations assume a striped patterned fabric.

▶ Page 120

#### Standard Includes Required to Specify

► Need help? Product details, page 98

- Seat, back, and arms, if selected: fabric or leather
- Legs: paint
- Adjustable glides: paint to match legs
- Back screen, if selected: fabric
- Leveling wrench

- 1 Style number
- 2 Number of fabrics if contrasting fabric style number is selected
- 3 Fabric or leather color number for seat, back, and arms, if selected
- 4 Paint color number for legs and glides
- 5 Fabric color number for back screen, if selected
- 6 Options, if selected (see below)
- ► See Surface Materials, page 418.

	Options	U.S. Price	Required to Specify				
Surface Materials	Contrasting fabric	+\$100 per fabric	Add suffix $\mathbf{K}$ to the style number and select fabric color number.				
	Fire code seating (CAL TB133	3)					
	• 30" Corner	+\$560	Specify with CAL TB133.				
	• 54" Corner	+\$630	Specify with CAL TB133.				
	<ul> <li>54" Corner with one arm</li> </ul>	+\$700	Specify with CAL TB133.				
	<ul> <li>48" Straight</li> </ul>	+\$490	Specify with CAL TB133.				
	<ul> <li>48" Straight with one arm</li> </ul>	+\$560	Specify with CAL TB133.				
	<ul> <li>48" Straight with two arms</li> </ul>	+\$630	Specify with CAL TB133.				
	<ul> <li>72" Straight</li> </ul>	+\$560	Specify with CAL TB133.				
	<ul> <li>72" Straight with one arm</li> </ul>	+\$630	Specify with CAL TB133.				
	<ul> <li>72" Straight with two arms</li> </ul>	+\$700	Specify with CAL TB133.				
			See CAL TB133 Compliance Program				
			Chart in resources section, page 14.				
Seat Height	• 18" seat height	+\$200	Specify with 18" seat height.				
Related	Bench		▶ Page 116				
Products	<ul> <li>Podium</li> </ul>		▶ Page 117				
	<ul> <li>Bridge tables</li> </ul>		▶ Page 122				
	<ul> <li>Occasional tables</li> </ul>		▶ Page 124				
	<ul> <li>Work booth tables</li> </ul>		▶ Page 125				
	<ul> <li>Side tables</li> </ul>		▶ Page 126				

Specificat	ion Inforn	nation											
Style	U.S. Ba	se Pri	ces										
Number	Fabric	Grades	s:								Leathe	er Grad	es:
	СОМ	6	7	8	9	10	11	12	13	14	COL	С	E

#### 30"W Corner Section-Left Section with Seat Fabric Railroaded

BSC30LA \$2049 \$2194 \$2255 \$2301 \$2418 \$2482 \$2535 \$2652 \$2858 \$2960 \$2320 \$3234 \$3414 \$2049 \$472, COL/sq ft = 90

#### 30"W Corner Section-Left Section with Seat Fabric Cut-Right

**BSC30LB** \$2049 \$2194 \$2255 \$2301 \$2418 \$2482 \$2535 \$2652 \$2858 \$2960 \$2320 \$3234 \$3414 COM/yds = 4½, COL/sq ft = 90

▶Specification Information, continued on next page







For Canadian Pricing
Multiply U.S. Price by the
Canadian price factor.

▶ See page 1 for details.

#### ▶Specification Information, continued from previous page

Specificat	tion Inforr	nation											
Style	U.S. B	ase Pri	ces										
Number	Fabric	Grades	i:								Leathe	er Grad	es:
	COM	6	7	8	9	10	11	12	13	14	COL	С	E



## 30"W Corner Section-Right Section with Seat Fabric Railroaded

BSC30RA	\$2049	\$2194	\$2255	\$2301	\$2418	\$2482	\$2535	2652	\$2858	\$2960	\$2320	\$3234	\$3414
COM/yds = 41/2	, COL/sq ft	= 90											



#### 30"W Corner Section-Right Section with Seat Fabric Cut-Right

BSC30RB	\$2049	\$2194	\$2255	\$2301	\$2418	\$2482	\$2535	2652	\$2858	\$2960	\$2320	\$3234	\$3414	
COM/vds - 41/2	COI /sn ft :	- 90												



#### 30"W Corner Section with Back Screen-Left Section with Seat Fabric Railroaded

BSCB30LA	\$2718	\$2944	\$3031	\$3098	\$3267	\$3360	\$3436	\$3605	\$3901	\$4050	\$3080	\$4583	\$4883
Chair: COM/yds	= 4½, CO	L/sq ft = 9	90										

Screen: COM/yds = 472, C



#### 30"W Corner Section with Back Screen-Left Section with Seat Fabric Cut-Right

BSCB30LB	\$2718	\$2944	\$3031	\$3098	\$3267	\$3360	\$3436	\$3605	\$3901	\$4050	\$3080	\$4583	\$4883

Chair: COM/yds = 41/2, COL/sq ft = 90

Screen: COM/yds = 2



#### 30"W Corner Section with Back Screen-Right Section with Seat Fabric Railroaded

**BSCB30RA** \$2718 \$2944 \$3031 \$3098 \$3267 \$3360 \$3436 \$3605 \$3901 \$4050 \$3080 \$4583 \$4883 **Chair:**  $COM/yds = 4\frac{1}{2}$ , COL/sq ft = 90

Screen: COM/yds = 2



#### 30"W Corner Section with Back Screen-Right Section with Seat Fabric Cut-Right

BSCB30RB \$2718 \$2944 \$3031 \$3098 \$3267 \$3360 \$3436 \$3605 \$3901 \$4050 \$3080 \$4583 \$4883

Chair: COM/yds = 41/2, COL/sq ft = 90

Screen: COM/yds = 2

▶Specification Information, continued on next page



For Canadian Pricing
Multiply U.S. Price by the
Canadian price factor.
See page 1 for details.

## Bix Sectional Seating continued

DESIGN METRO DESIGN GROUP

Tip: Extended corner sections are standard with a railroaded seat and back fabric direction.
▶Page 120

Tip: Fabrics and leathers will appear loose with comfort wrinkles when upholstered.

















#### ▶Specification Information, continued from previous page

Specificat	ion Inforr	mation											
Style	U.S. B	ase Pri	ces										
Number	Fabric	Grades	5:								Leathe	r Grade	es:
	COM	6	7	8	9	10	11	12	13	14	COL	С	E

54"W Ex	tended	Corn	er Se	ction-	-Left \$	Sectio	n						
BSE54LX	\$2847	\$3093	\$3187	\$3259	\$3441	\$3541	\$3623	\$3805	\$4124	\$4284	\$3226	\$4542	\$4812
COM/vds = 7 C	:OI /sa ft =	140											

54"W Exte	nded	Corn	er Se	ction-	Left S	Sectio	n with	Arm					
BSE54LA	\$3131	\$3397	\$3498	\$3575	\$3770	\$3878	\$3965	\$4160	\$4502	\$4673	\$3548	\$4996	\$5296
COM/yds = 7½, C	OL/sq ft	= 149											

54"W Exte	ended	Corn	er Se	ction-	Right	Secti	on						
BSE54RX	\$2847	\$3093	\$3187	\$3259	\$3441	\$3541	\$3623	\$3805	\$4124	\$4284	\$3226	\$4542	\$4812
COM/yds = 7, CO	L/sq ft = 1	140											

54"W Ext	54"W Extended Corner Section-Right Section with Arm													
BSE54RA	\$3131	\$3397	\$3498	\$3575	\$3770	\$3878	\$3965	\$4160	\$4502	\$4673	\$3548	\$4996	\$5296	
$COM/yds = 7\frac{1}{2}$	COL/sq ft	= 149												

54"W Ext	ended	Corne	er Se	ction-	-Left S	Sectio	n with	n Back	(Scre	een			
BSEB54LX	\$3679	\$4086	\$4233	\$4346	\$4632	\$4790	\$4918	\$5204	\$5706	\$5957	\$4170	\$6479	\$6944
Chair: COM/yd	, .	sq ft = 140	)										

54 W EXT	enaea	Corn	er Se	ction-	-Lett 3	ectio	n with	Back	Scre	en an	a Arr	n	
BSEB54LA	\$3962	\$4389	\$4543	\$4661	\$4960	\$5125	\$5259	\$5558	\$6083	\$6345	\$4489	\$7102	\$7627
Chair: COM/yds Screen: COM/yd	,	L/sq ft = 1	149										

54"W Exte	54"W Extended Corner Section-Right Section with Back Screen													
BSEB54RX	\$3679	\$4086	\$4233	\$4346	\$4632	\$4790	\$4918	\$5204	\$5706	\$5957	\$4170	\$6479	\$6944	
Chair: COM/vds	= 7 COL/9	sa ft = 140	)											

Chair: COM/yds = 7, COL/sq ft = 140 Screen: COM/yds = 4

## 54"W Extended Corner Section-Right Section with Back Screen and Arm

BSEB54RA	\$3962	\$4389	\$4543	\$4661	\$4960	\$5125	\$5259	\$5558	\$6083	\$6345	\$4489	\$7102	\$7627

Chair: COM/yds = 7½, COL/sq ft = 149 Screen: COM/yds = 4

▶Specification Information, continued on next page

▶ Page 120

			mation
I a Y ~ Y all list	l l'ai-lu		001-11/010

Style U.S. Base Prices
Number Fabric Grades:

Fabric Grades: Leather Grades: COM 6 7 8 9 10 11 12 13 14 COL C E

### 48"W Straight Section

BSS48XX \$2121 \$2266 \$2327 \$2373 \$2490 \$2554 \$2607 \$2724 \$2930 \$3032 \$2401 \$3561 \$3786

 $COM/yds = 4\frac{1}{2}$ , COL/sq ft = 90

## 48"W Straight Section with Left Arm

**BSS48AX** \$2404 \$2569 \$2636 \$2688 \$2818 \$2890 \$2948 \$3078 \$3306 \$3420 \$2723 \$3929 \$4169

COM/yds = 5, COL/sq ft = 99

#### 48"W Straight Section with Right Arm

BSS48XA \$2404 \$2569 \$2636 \$2688 \$2818 \$2890 \$2948 \$3078 \$3306 \$3420 \$2723 \$3929 \$4169

COM/yds = 5, COL/sq ft = 99

#### 48"W Straight Section with Two Arms

**BSS48AA** \$2687 \$2873 \$2946 \$3003 \$3146 \$3225 \$3289 \$3432 \$3683 \$3808 \$3043 \$4382 \$4652

 $COM/yds = 5\frac{1}{2}$ , COL/sq ft = 108

### 48"W Straight Section with Back Screen

BSSB48XX \$2893 \$3159 \$3260 \$3337 \$3532 \$3640 \$3727 \$3922 \$4264 \$4435 \$3279 \$5353 \$5758

Chair: COM/yds =  $4\frac{1}{2}$ , COL/sq ft = 90

Screen: COM/yds = 3

#### 48"W Straight Section with Back Screen and Left Arm

BSSB48AX \$3176 \$3462 \$3570 \$3652 \$3860 \$3975 \$4068 \$4276 \$4641 \$4823 \$3599 \$5721 \$6141

Chair: COM/yds = 5, COL/sq ft = 99

Screen: COM/yds = 3

#### 48"W Straight Section with Back Screen and Right Arm

**BSSB48XA** \$3176 \$3462 \$3570 \$3652 \$3860 \$3975 \$4068 \$4276 \$4641 \$4823 \$3599 \$5721 \$6141

Chair: COM/yds = 5, COL/sq ft = 99

Screen: COM/yds = 3

▶Specification Information, continued on next page



For Canadian Pricing
Multiply U.S. Price by the
Canadian price factor.

▶ See page 1 for details.















#### Bix Sectional Seating continued

DESIGN METRO DESIGN GROUP

Tip: Straight sections are standard with a railroaded seat and back fabric direction. ▶ Page 120

Tip: Fabrics and leathers will appear loose with comfort wrinkles when upholstered.

















#### ▶Specification Information, continued from previous page

Specifica	tion Infori	mation											
Style Number	U.S. B												
Number	Fabric	Grades	5:								Leathe	er Grad	es:
	COM	6	7	8	9	10	11	12	13	14	COL	С	Е

## 72"W Straight Section

BSS72XX	\$2996	\$3222	\$3309	\$3376	\$3545	\$3638	\$3714	\$3883	\$4179	\$4328	\$3395	\$4861	\$5161
$COM/yds = 6\frac{1}{2}$ , $COL/sq$ ft = 130													

#### 72"W Straight Section with Left Arm

BSS72AX	\$3278	\$3524	\$3618	\$3690	\$3872	\$3972	\$4054	\$4236	\$4555	\$4715	\$3717	\$5313	\$5643
COM/vds = 7 COI /sq ft = 139													

#### 72"W Straight Section with Right Arm

BSS72XA	\$3278	\$3524	\$3618	\$3690	\$3872	\$3972	\$4054	\$4236	\$4555	\$4715	\$3717	\$5313	\$5643
COM/yds = 7, CO	L/sq ft = '	139											

### 72"W Straight Section with Two Arms

BSS72AA	\$3563	\$3829	\$3930	\$4007	\$4202	\$4310	\$4397	\$4592	\$4934	\$5105	\$4037	\$5768	\$6128
COM/vds = 7Vz. $COL/sq$ ft = 148													

#### 72"W Straight Section with Back Screen

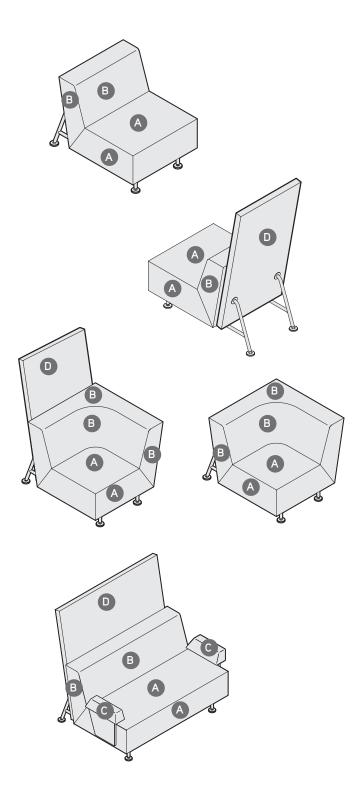
	_												
BSSB72XX	\$4027	\$4434	\$4581	\$4694	\$4980	\$5138	\$5266	\$5552	\$6054	\$6305	\$4564	\$7422	\$7992
Chair: COM/yds = Screen: COM/yds	,	L/sq ft = 1	130										

#### 72"W Straight Section with Back Screen and Left Arm

BSSB72AX	\$4308	\$4735	\$4889	\$5007	\$5306	\$5471	\$5605	\$5904	\$6429	\$6691	\$4883	\$7873	\$8473
Chair: COM/yds Screen: COM/yd	,	sq ft = 139	)										

## 72"W Straight Section with Back Screen and Right Arm

BSSB72XA	\$4308	\$4735	\$4889	\$5007	\$5306	\$5471	\$5605	\$5904	\$6429	\$6691	\$4883	\$7873	\$8473
Chair: COM/yds Screen: COM/yd		sq ft = 139	9										



FROM:	FROM
DATE:	
FAX888.413.5161	FAX.
A Seat (upholstery selections default for entire unit if B is not selected):	A
B Back:	В
C Arms (if applicable):	C

D Backscreen (if applicable):

TO:

<sup>\*</sup>Back screen defined separately when ordered.

 $<sup>\</sup>star$  \$100 U.S. list per contrasting fabric specified. List price based on highest fabric grade usage.

## Bix Benches

DESIGN METRO DESIGN GROUP

Tip: Fabrics and leathers will
appear loose with comfort
wrinkles when upholstered.

Tip: The COM yards and COL square footage listed on this page reflect the requirements for a single fabric that are based on non-directional 54"W material applied railroaded.

	Standard Includes	Required to Specify
Need help? Product details.	Seat: fabric or leather     Legs and open storage interior, if selected: paint	1 Style number 2 Fabric or leather color number for seat
page 98	Adjustable glides: paint to match legs     Leveling wrench	3 Paint color number for legs, glides, and open storage interior, if selected
		4 Options, if selected (see below)
		► See Surface Materials, page 418.

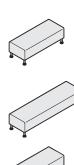
Options	U.S. Price	Required to Specify
Fire code seating (CAL TB133	1)	
<ul> <li>48" bench</li> </ul>	+\$330	Specify with CAL TB133.
• 72" bench	+\$400	Specify with CAL TB133.
		► See CAL TB133 Compliance Program
		Chart in resources section, page 14.
• 18" seat height	+\$200	Specify with 18" seat height.
Lounge chairs		▶ Page 108
<ul> <li>Sectional seating</li> </ul>		▶ Page 110
Podium		▶ Page 117
<ul> <li>Side tables</li> </ul>		▶ Page 126
	Fire code seating (CAL TB133  48" bench  72" bench  18" seat height  Lounge chairs Sectional seating Podium	Fire code seating (CAL TB133)  • 48" bench +\$330  • 72" bench +\$400  • 18" seat height +\$200  • Lounge chairs • Sectional seating • Podium

Specifica	tion Inforr	nation											
Style Number		ase Price Grades:									Leathe	er Grades	<u> </u>
	СОМ	6	7	8	9	10	11	12	13	14	COL	С	E
48"W B	ench												
BB48	\$1310	\$1365	\$1395	\$1419	\$1477	\$1509	\$1536	\$1594	\$1697	\$1748	\$1481	\$2240	\$2375
COM/vds = 2	1/4 COL/sa ft	= 41											

72"W Bench																							
BB72	\$1568	\$1653	\$1693	\$1724	\$1802	\$1845	\$1880	\$1958	\$2095	\$2164	\$1775	\$2753	\$2933										
COM/yds = 3	s, COL/sq ft =	54										<b>BB72</b> \$1568 \$1653 \$1693 \$1724 \$1802 \$1845 \$1880 \$1958 \$2095 \$2164 \$1775 \$2753 \$2933 COM/yds = 3, COL/sq ft = 54											

48 W Bench With Open Storage													
BBS48	\$1516	\$1571	\$1601	\$1625	\$1683	\$1715	\$1742	\$1800	\$1903	\$1954	\$1714	\$2446	\$2581
$COM/vds = 2\frac{1}{4}$	COL/sa ft	= 41											

72"W Bench with Open Storage													
BBS72	\$1774	\$1859	\$1899	\$1930	\$2008	\$2051	\$2086	\$2164	\$2301	\$2370	\$2007	\$2959	\$3139
COM/yds = 3, 0	COL/sq ft =	54											









For Canadian Pricing
Multiply U.S. Price by the
Canadian price factor.

See page 1 for details.

Tip: The COM yards and COL square footage listed on this page reflect the requirements for a single fabric that are based on non-directional 54"W material applied railroaded. For multi-fabric COM requirements, please refer to Multi-Fabric Yardage and Square Footage Requirements.

Page 119

►Need help?

page 98

Product details,

Tip: When specifying fabric in different price groups, the highest price group prevails.

#### Standard Includes

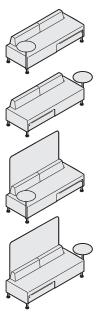
#### Seat and bolster: fabric or leather

- Legs, tablet support, drawer pull, and projection screen frame, if selected: paint
- Tablet surface: dark gray vinyl only
- Drawer front: laminate
- Face-mounted lock, keyed random: black only
- Projection screen, if selected: white mesh
- · Adjustable glides: paint to match legs
- Leveling wrench

#### Required to Specify

- 1 Style number
- 2 Number of fabrics if contrasting fabric style number is selected
- 3 Fabric or leather color number for seat and bolster
- 4 Paint color number for legs, glides, tablet support, drawer pull, and projection screen frame, if selected
- 5 Laminate color number for drawer front
- 6 Options, if selected (see below)
- ► See Surface Materials, page 418.

	Options	U.S. Price	Required to Specify				
Surface Materials	Contrasting fabric	+\$100 per fabric	Add suffix K to the style number and select fabric color number.				
	Fire code seating (CAL TB133)		O W W CAL TD400				
	<ul> <li>Podium</li> </ul>	+\$400	Specify with CAL TB133.				
			► See CAL TB133 Compliance Program				
			Chart in resources section, page 14.				
	Storage drawer						
	Wood veneer Grade 1	+\$ 27	Specify with wood drawer front and select wood veneer grade 1 color number.				
	Wood veneer Grade 2	+\$ 45	Specify with wood drawer front and select wood veneer grade 2 color number.				
	Grade 2 laminate drawer front	No cost	Specify laminate color number.				
	Wood						
	<ul> <li>Custom wood finish</li> </ul>		▶Page 420				
Seat Height	• 18" seat height	+\$200	Specify with 18" seat height.				
Related	Lounge chairs		▶ Page 108				
Products	Sectional seating		▶ Page 110				
	Bench		▶ Page 116				
	<ul> <li>Side tables</li> </ul>		▶ Page 126				



# Specification Information Style U.S. Base Prices Number Fabric Grades: Leather Grades: COM 6 7 8 9 10 11 12 13 14 COL C E

## Podium with Left Tablet

**BP72TX** \$3486 \$3692 \$3772 \$3834 \$3990 \$4076 \$4146 \$4302 \$4576 \$4713 \$3954 \$5691 \$6051 COM/yds = 6, COL/sq ft = 108

## Podium with Right Tablet

**BP72XT** \$3486 \$3692 \$3772 \$3834 \$3990 \$4076 \$4146 \$4302 \$4576 \$4713 \$3954 \$5691 \$6051 COM/yds = 6, COL/sq ft = 108

#### Podium with Projection Screen and Left Tablet

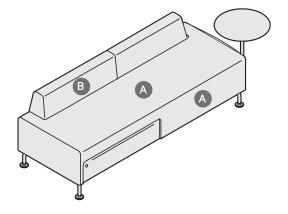
BPP72TX \$4256 \$4462 \$4542 \$4604 \$4760 \$4846 \$4916 \$5072 \$5346 \$5483 \$4828 \$6461 \$6821 COM/yds = 6, COL/sq ft = 108

#### Podium with Projection Screen and Right Tablet

**BPP72XT** \$4256 \$4462 \$4542 \$4604 \$4760 \$4846 \$4916 \$5072 \$5346 \$5483 \$4828 \$6461 \$6821 COM/yds = 6, COL/sq ft = 108

## Bix Multi-Fabric Diagram and Yardage Request Form

DESIGN METRO DESIGN GROUP



10:	
FROM	f:
DATE	:
FAX	.888.413.5161
A	Seat (upholstery selections default for entire unit if B is not selected):
В	Rack.

\* \$100 U.S. list per contrasting fabric specified. List price based on highest fabric grade usage.

## Bix Multi-Fabric Yardage

DESIGN METRO DESIGN GROUP

Multi-Fabric Yardage					
DESCRIPTION	STYLE NUMBER	COM YDS	*		
	NOMBER	SEAT	BACK	ARM(S)	BACK SCREEN
_ounge chair	BL26XX	13/4	13/4	N.A.	N.A.
ounge chair with arms	BL26AA	13/4	13/4	1	N.A.
ounge chair with back screen	BLB26XX	13/4	13/4	N.A.	13/4
Sled lounge chair	BLD26XX	13/4	13/4	N.A.	N.A.
Sled lounge chair with arms	BLD26AA	13/4	13/4	1	N.A.
Sled lounge chair with left-hand tablet arm	BLD26TX	13/4	13/4	N.A.	N.A.
Sled lounge chair with right-hand tablet arm	BLD26XT	13/4	13/4	N.A.	N.A.
30"W corner section-left section with seat fabric railroaded	BSC30LA	2	21/2	N.A.	N.A.
30"W corner section-left section with seat fabric cut-right	BSC30LB	2	21/2	N.A.	N.A.
30"W corner section-right section with seat fabric railroaded	BSC30RA	2	21/2	N.A.	N.A.
30"W corner section-right section with seat fabric cut-right	BSC30RB	2	21/2	N.A.	N.A.
30"W corner section with back screen-left section with seat fabric railroaded	BSCB30LA	2	21/2	N.A.	2
30"W corner section with back screen-left section with seat fabric cut-right	BSCB30LB	2	21/2	N.A.	2
30"W corner section with back screen-right section with seat fabric railroaded	BSCB30RA	2	21/2	N.A.	2
30"W corner section with back screen-right section with seat fabric cut-right	BSCB30RB	2	21/2	N.A.	2
54"W extended corner section-left section	BSE54LX	21/2	3	N.A.	N.A.
54"W extended corner section-left section with arm	BSE54LA	21/2	3	1/2	N.A.
54"W extended corner section-right section	BSE54RX	21/2	3	N.A.	N.A.
54"W extended corner section-right section with arm	BSE54RA	21/2	3	1/2	N.A.
54"W extended corner section-left section with back screen	BSEB54LX	21/2	3	N.A.	4
54"WW extended corner section-left section with back screen and arm	BSEB54LA	21/2	3	1/2	4
54"W extended corner section-right section with back screen	BSEB54RX	21/2	3	N.A.	4
54"W extended corner section-right section with back screen and arm	BSEB54RA	21/2	3	1/2	4
48"W straight section	BSS48XX	21/2	21/2	N.A.	N.A.
48"W straight section with left arm	BSS48AX	21/2	21/2	1/2	N.A.
48"W straight section with right arm	BSS48XA	21/2	21/2	1/2	N.A.
48"W straight section with two arms	BSS48AA	21/2	21/2	1	N.A.
48"W straight section with back screen	BSSB48XX	21/2	21/2	N.A.	3
48"W straight section with back screen and left arm	BSSB48AX	21/2	21/2	1/2	3
48"W straight section with back screen and right arm	BSSB48XA	21/2	21/2	1/2	3
72"W straight section	BSS72XX	41/2	41/2	N.A.	N.A.
72"W straight section with left arm	BSS72AX	41/2	41/2	1/2	N.A.
72"W straight section with right arm	BSS72XA	41/2	41/2	1/2	N.A.
72"W straight section with two arms	BSS72AA	41/2	41/2	1	N.A.
72"W straight section with back screen	BSSB72XX	41/2	41/2	N.A.	41/2
72"W straight section with back screen and left arm	BSSB72AX	41/2	41/2	1/2	41/2
72"W straight section with back screen and right arm	BSSB72XA	41/2	41/2	1/2	41/2

## Bix Multi-Fabric Yardage continued

DESIGN METRO DESIGN GROUP

Multi-Fabric Yardage									
DESCRIPTION	STYLE NUMBER	COM YDS*							
		SEAT CUSHION	BACK CUSHION	ARM(S)	BACK SCREEN				
Podium with left tablet	BP72TX	31/2	21/2	N.A.	N.A.				
Podium with right tablet	BP72XT	31/2	21/2	N.A.	N.A.				
Podium with projection screen and left tablet	BPP72TX	31/2	21/2	N.A.	N.A.				
Podium with projection screen and right tablet	BPP72XT	31/2	21/2	N.A.	N.A.				

<sup>\*</sup>Fabric yardage is based on non-directional/solid fabrics. Use conversion chart below for repeat/printed fabric yardage.

#### Non-standard fabric requirements

Yardage requirements shown are based on non-directional 54"W material applied railroaded.

Coalesse will apply fabric railroaded unless instructed otherwise on the dealer's purchase order. The following conversion chart should be used to determine yardage requirements when COM has a repeat of 2" or more. Please contact Coalesse customer service for a yardage quotation if the fabric is less than 54" wide, has a repeat of more than 24", or if the fabric must be cut- right.

CONVERSION CHART

PRODUCT	REPEAT		
	2"-8"	9″-14″	15″- 24″
Bix	15%	30%	75%

Yardage quotations will also be provided for order of 10 or more pieces.

#### Pattern matching on Bix

Due to Coalesse's high standards for pattern matching, we reserve the right to apply the following upcharges for extra labor incurred by a pattern or material that poses such challenges:

Lounge or seat	\$100 U.S. net per piece
Backscreen	\$50 U.S. net per piece

Customers will be informed if an upcharge will be applied to their order during the approval process. Should Coalesse receive an order without prior approval, it will be held as pending until the customer accepts such charges. The upcharge will be applied per item where applicable.

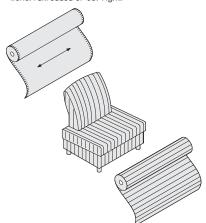


For Canadian Pricing
Multiply U.S. Price by the
Canadian price factor.

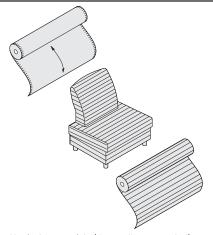
▶ See page 1 for details.

#### Cutting direction guidelines

Cutting direction is based on the fabric width and the way the fabric is cut from the roll and applied to Coalesse products. There are two cutting directions: railroaded or cut-right.



Horizontal or railroaded (across roll, warp horizontal) means fabric is cut across the roll; selvages are on the top and bottom.



Vertical or cut-right (down roll, warp vertical) means fabric is cut in the same direction it is woven; selvages are on the left and right sides.

Coalesse reserves the right to railroad or apply fabric according to weave unless instructions specify otherwise. Fabrics are railroaded when possible to avoid seams in large upholstered areas and/or single cushion units. If a fabric is questionable, a cutting of adequate size showing full repeat (if any) should be sent to Coalesse for a fabric requirement quotation.



	St	andard Include	s	Required to Specify				
Need help? Product details, page 98		ay: paint at: dark gray vinyl o	nly	1 Style number 2 Paint color number for tray ▶See <i>Surface Materials</i> , page 418.				
Related Pro	ducts							
Bench Podium				▶ Page 116 ▶ Page 117				
Specification	on Informa	ation						
Specification Dimensions D W	on Informa	stion Style Number	U.S. Price					
Dimensions	н	Style						



#### Bix Bridge Tables

DESIGN METRO DESIGN GROUP



#### Standard Includes

Product details,

page 98

- - Laminate top (Grade 1 laminates) with matching plastic edge
  - Laminate top (Grade 1 Steelcase) with
  - contrasting plastic edge
- Wood top with matching flat wood edge
- Frame, tilted display surface for rectangular tables, and support leg for corner tables, if selected: paint
- Grommet, if selected: black plastic only
- Screens, if selected: translucent material only
- Wire management clips: black plastic only
- Attachment hardware

#### Required to Specify

- 1 Style number
- 2 Laminate or wood color number for top
- ▶See Hardwood and Veneer Matrix, page 456
- 3 Plastic edge color number for top with Grade 1 Steelcase or Grade 2 laminate, if selected
- 4 Paint color number for frame, tilted display surface for rectangular tables, and support leg for corner tables, if selected
- 5 Options, if selected (see below)
- ► See Surface Materials, page 418.

	Options	U.S. Price	Required to Specify
Surface Materials	Wood • Custom wood finish		▶ Page 420
Cable Management	PDV module: black plastic	+\$320	Specify with PDV module.
Corner Bridge Table Height	• 20" table height	+\$200	Specify with 20" table height.
Related Products	Sectional seating		▶ Page 110

Tip: 20" table height must be used in conjunction with 18" seat height in the sectional seating.





## Rectangular Bridge Table with Grommet

BTB2226U \$1013

▶Specification Information, continued on next page



For Canadian Pricing Multiply U.S. Price by the Canadian price factor. ► See page 1 for details.





Plastic edge Wood edge

Sp	Specification Information											
Dime	ensions		Style	U.S. Base	Prices							
D	W	Н	Number	Lam 1	Lam 2	Wood 1	Wood 2					

## Rectangular Bridge Table with Screen

26"	22"	46"	BTBS2226	\$1180	\$1239	\$1362	\$1460

## Rectangular Bridge Table with Grommet and Screen

26"	22"	46"	BTBS2226U	\$1230	\$1292	\$1412	\$1510

## Corner Bridge Table

26"	22"	18"	BTB2626	\$ 886	\$ 930	\$1092	\$1190

## Corner Bridge Table with Grommet

26"	22"	18"	BTB2626U	\$ 935	\$ 982	\$1141	\$1239

## Corner Bridge Table with Screen

		_						
26"	22"	46"	BTBS2626	\$1407	\$1477	\$1613	\$1711	

## Corner Bridge Table with Grommet and Screen

26"	22"	46"	BTBS2626U	\$1456	\$1529	\$1662	\$1760
-----	-----	-----	-----------	--------	--------	--------	--------

For Canadian Pricing

Multiply U.S. Price by the Canadian price factor.

▶ See page 1 for details.

#### Bix 18"H Occasional Tables

DESIGN METRO DESIGN GROUP

	Standard Includes	Required to Specify
Need help?	Top: - Laminate top (Grade 1 laminates) with matching	1 Style number 2 Laminate or wood color number for top
Product details, page 98	plastic edge - Laminate top (Grade 1 Steelcase) with	<ul> <li>See Hardwood and Veneer Matrix, page 456</li> <li>Plastic edge color number for top with Grade</li> </ul>
	contrasting plastic edge - Wood top with matching flat wood edge	Steelcase or Grade 2 laminate, if selected 4 Textured paint color number for base
	Base: textured paints only	5 Options, if selected (see below)
	<ul> <li>Grommet, if selected: black plastic only</li> </ul>	► See Surface Materials, page 418.

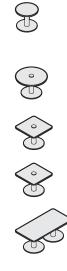
Required to Specify Options Surface Wood

Tip: One or two power, data, and voice modules are available on rectangular occasional tables.











Materials	• 0	Custom wood finish	ı		▶Pa	age 420		
Cable Management	• F	PDV module: black	plastic	+\$320 each	S	pecify with	PDV module.	
Related Products		ounge chair Sectional seating				age 108 age 110		
Specification	n Inform	nation						
Dimensions D W	Н	Diameter	Style Number	U.S. Base Lam 1	Prices Lam 2	Wood 1	Wood 2	

Dimensions				Style	U.S. Bas	U.S. Base Prices			
D	W	Н	Diameter	Number	Lam 1	Lam 2	Wood 1	Wood 2	
Rou	nd Oc	casion	al Tables						
N.A.	N.A.	18"	20"	BTC20001	\$ 905	\$ 999	\$ 999	\$1044	
N.A.	N.A.	18"	28"	BTC28001	\$ 942	\$1044	\$1044	\$1142	
Rou	nd Oc	casion	al Table w	ith Grommet					
N.A.	N.A.	18"	28"	BTC28001U	\$1004	\$1106	\$1106	\$1204	
Squ	are O	ccasio	nal Table						
24"	24"	18"	N.A.	BTC24241	\$ 930	\$1030	\$1030	\$1092	-
Squ	are O	ccasio	nal Table v	vith Gromme	et .				
24"	24"	18"	N.A.	BTC24241U	\$ 991	\$1091	\$1091	\$1153	
Rec	tangul	ar Tab	le						
24"	48"	18"	N.A.	BTC24481	\$1504	\$1660	\$1660	\$1785	
24"	72"	18"	N.A.	BTC24721	\$1541	\$1713	\$1713	\$1900	
Rec	tangul	ar Occ	asional Ta	bles with Gr	ommets				
24"	48"	18"	N.A.	BTC24481U	\$1627	\$1783	\$1783	\$1908	

\$1664

\$1836

BTC24721U

#### Edge Profiles

72"

24"





18"

N.A.

Wood edge Plastic edge

For Canadian Pricing

\$2023

\$1836

#### Standard Includes Required to Specify

► Need help? Product details, page 98

- Top:
- Laminate top (Grade 1 laminates) with matching plastic edge
- Laminate top (Grade 1 Steelcase) with contrasting plastic edge
- Wood top with matching flat wood edge
- · Base: textured paints only
- Grommet, if selected: black plastic only

- 1 Style number
- 2 Laminate or wood color number for top
- See Hardwood and Veneer Matrix, page 456
- 3 Plastic edge color number for top with Grade 1 Steelcase or Grade 2 laminate, if selected 4 Textured paint color number for base
- 5 Options, if selected (see below)
- ► See Surface Materials, page 418.

	Options	U.S. Price	Required to Specify
Surface Materials	Wood • Custom wood finish		▶ Page 420
Cable Management	PDV module: black plastic	+\$320 each	Specify with PDV module.
Related Products	Lounge chair     Sectional seating		▶ Page 108 ▶ Page 110

Tip: One or two power, data, and voice modules are available on rectangular occasional tables.









Spe	cificatio	n Inform	ation						
Dimen	sions			Style	U.S. Base Prices				
D	W	Н	Diameter	Number	Lam 1	Lam 2	Wood 1	Wood 2	
Rou	nd Wo	rk-Boo	oth Tables						
N.A.	N.A.	27"	20"	BTW20003	\$ 930	\$ 976	\$1024	\$1069	
N.A.	N.A.	27"	28"	BTW28003	\$ 967	\$1015	\$1069	\$1167	
Rou	nd Wo	rk-Boo	oth Table v	vith Gromme	t				
N.A.	N.A.	27"	28"	BTW28003U	\$1028	\$1079	\$1130	\$1228	
Rec	tangul	ar Wor	k-Booth T	ables					
36"	48"	27"	N.A.	BTW36483	\$1767	\$1855	\$1964	\$2151	
36"	72"	27"	N.A.	BTW36723	\$1956	\$2054	\$2153	\$2434	
Rec	tangul	ar Wor	k-Booth T	ables with G	rommet	S			
36"	48"	27"	N.A.	BTW36483U	\$1890	\$1984	\$2087	\$2274	
36"	72"	27"	N.A.	BTW36723U	\$2079	\$2183	\$2276	\$2557	



► See page 1 for details.





Plastic edge

## Side Table-Vinyl Version



	5	Standard Includ	des	Required to Specify		
Need help? Product details, page 98		ase: paint able surface and b	pase cover: dark gray vinyl only	1 Style number 2 Paint color number for base ▶See <i>Surface Materials</i> , page 418.		
Related Prod	ducts					
Lounge chairs Sectional seatin Podium				<ul><li>▶ Page 108</li><li>▶ Page 110</li><li>▶ Page 117</li></ul>		
Specification	n Inform	ation				
Dimensions Diameter	Н	Style Number	U.S. Price			
Side Table	with	Vinyl Surf	ace			
17"	23"	BTS1700	\$451			

## Side Table-Leather Version



	S	tandard Includ	les	Required to Specify
Need help? Product details, page 98	_	ase: silver able surface and b	ase cover: cream Bix leather	<ul> <li>1 Style number</li> <li>2 Leather color number for table surface and base cover</li> <li>See Surface Materials, page 418.</li> </ul>
Related Prod	ucts			
Lounge chairs Sectional seating Podium	al seating			<ul><li>▶ Page 108</li><li>▶ Page 110</li><li>▶ Page 117</li></ul>
Specification	Inform	ation		
Dimensions Diameter	4	Style Number	U.S. Price	
Side Table	with	Leather Su	ırface	
17" 2	23"	BTSL1700	\$680	

