



S8\_SY\_EN - 27.11.2009 - www.vs-furniture.com

#### SYSTEM INFORMATION Serie 80000 Cupboard programme based on the DIN 18000 Euro design grid.

**Construction:** The body is either glued together or capable of being knocked-down and can be combined with other cupboards to form walls.

**Body** is of melamine-resin laminated LIGNOpal chipboard with glued-on (KU) plastic or (BU) beech edges. Some bodies have glued structural shelves and partitions (in the middle or displaced) to divide the body vertically and horizontally. Rows of holes or a perforated aluminium section (25 mm spacing) for adjustable shelves. Body with concealed adjustable feet and optionally with a plinth of solid beech or steel and with removable back panel.

Fronts are either open (shelves) or fitted with wing, sliding or glass doors as well as tambours or drawers.

Cylinder locks either keyed alike.

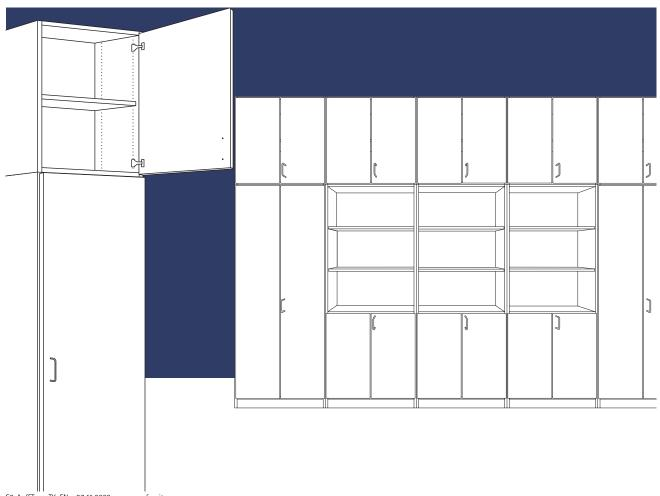
Bow handles of steel, wood or plastic as well as flush handles of plastic and knobs of steel.

Features: Optional panels, top covers, end and/or plinth panels as well as wall and ceiling closers.

Internal fittings: Adjustable shelves or wardrobes. Suspension files, drawers, "English drawers" and many others storage and filing accessories for special cupboards.

Following materials are available: Front LIGNOpal = L1,4,6,F1; Carcass/bases LIGNOpal = L1,4,6; Cover plate LIGNOpal = L1,4,6.





S8-AufFTuer\_TY\_EN - 27.11.2009 - www.vs-furniture.com

#### PRODUCT INFORMATION Serie 80000 Add-on cupboard with single and double wing door. 2 OH.

**Construction:** The body is either glued together or capable of being knocked-down and can be combined with other cupboards to form walls.

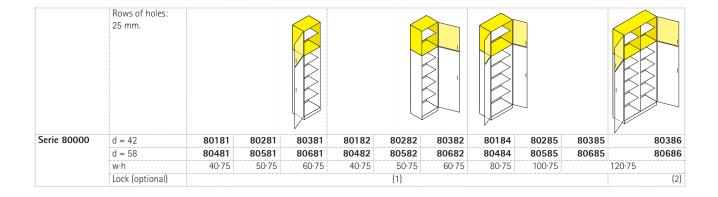
**Body** is of melamine-resin laminated LIGNOpal chipboard with glued-on (KU) plastic or (BU) beech edges. Some cupboards have glued partition as well as rows of holes or a perforated aluminium section. With removable back panel.

Fronts with 1 double wing door or 2 separately-opening single wing doors in the case of a partition flush with front.

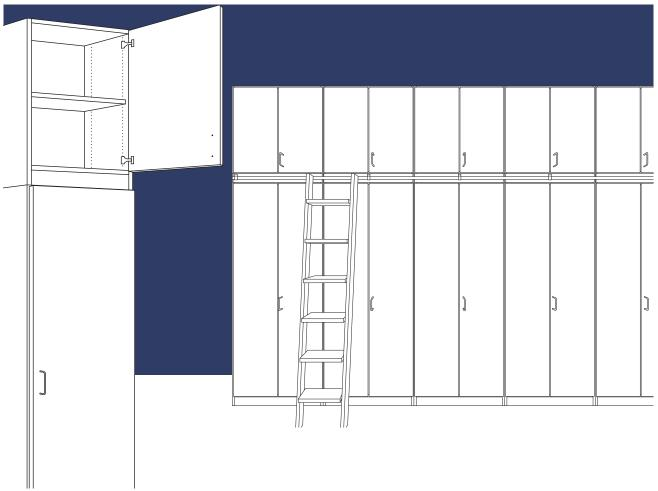
Optionally with cylinder or turning knob locks.

Bow handles of steel, wood or plastic as well as flush handles of plastic and knobs of steel.

Internal fittings: Adjustable shelves.







S8-AufLeiFTuer\_TY\_EN - 27.11.2009 - www.vs-furniture.com

# PRODUCT INFORMATION Serie 80000

# Add-on cupboard for ladder with single and double wing doors. 2 OH.

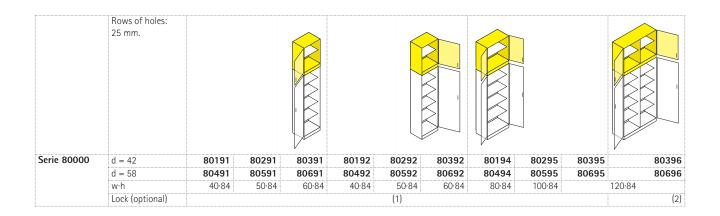
**Construction:** The body is either glued together or capable of being knocked-down and can be combined with other cupboards to form walls.

**Body** is of melamine-resin laminated LIGNOpal chipboard with glued-on (KU) plastic or (BU) beech edges. Some cupboards have a glued partition as well as rows of holes or a perforated aluminium section. Body has a base for attachment of a cupboard ladder. With removable back panel.

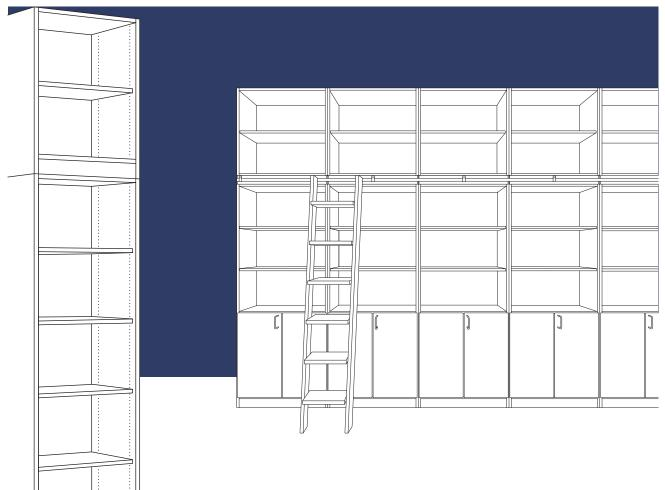
**Fronts** with 1 double wing door or 2 separately-opening single wing doors in the case of a partition flush with front. Optionally with **cylinder** or **turning knob locks**.

Bow handles of steel, wood or plastic as well as flush handles of plastic and knobs of steel.

Internal fittings: Adjustable shelves.







S8-AufLeiReg\_TY\_EN - 27.11.2009 - www.vs-furniture.com

#### PRODUCT INFORMATION Serie 80000 Add-on cupboard with open shelves and ladder. 2 OH.

**Construction:** The body is either glued together or capable of being knocked-down and can be combined with other cupboards to form walls.

**Body** is of melamine-resin laminated LIGNOpal chipboard with glued-on (KU) plastic or (BU) beech edges. Some cupboards have a glued partition as well as rows of holes or a perforated aluminium section. Body has a base for attachment of a cupboard ladder. With removable back panel.

Internal fittings: Adjustable shelves.

	Rows of holes: 25 mm.								
Serie 80000	d = 42	 80190	80290	80390	80193	80293	80393	80294	80394
	d = 58	80490	80590	80690	80493	80593	80693	80594	80694
	w∙h	40.84	50.84	60.84	80.84	100.84	120.84	100.84	120.84
	Lock (optional)				-				





S8-AufReg\_TY\_EN - 27.11.2009 - www.vs-furniture.com

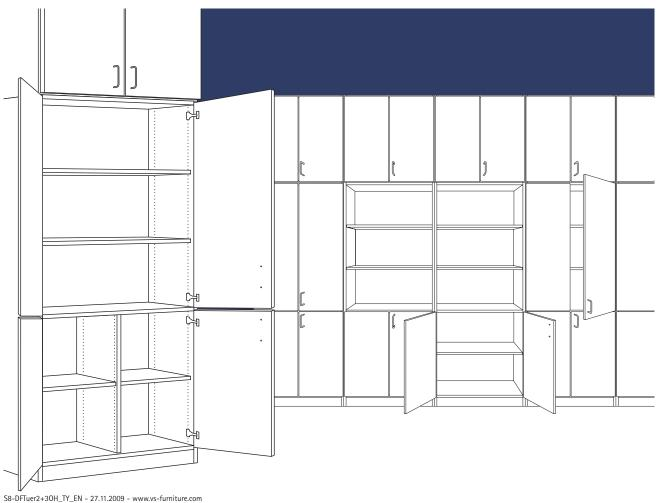
#### PRODUCT INFORMATION Serie 80000 Add-on cupboard with open shelves. 2 OH.

**Construction:** The body is either glued together or capable of being knocked-down and can be combined with other cupboards to form walls.

**Body** is of melamine-resin laminated LIGNOpal chipboard with glued-on (KU) plastic or (BU) beech edges. Some cupboards have glued partition as well as rows of holes or a perforated aluminium section. With removable back panel. **Internal fittings:** Adjustable shelves.

	Rows of holes: 25 mm.								
Serie 80000	d = 42	80180	80280	80380	80183	80283	80383	80284	80384
	d = 58	80480	80580	80680	80483	80583	80683	80584	80684
	w∙h	40.75	50.75	60.75	80.75	100.75	120.75	100.75	120.75
	Lock (optional)				-				





# PRODUCT INFORMATION

## Serie 80000 Double wing doors. 2+3 OH.

**Construction:** The body is either glued together or capable of being knocked-down and can be combined with other cupboards to form walls.

**Body** is of melamine-resin laminated LIGNOpal chipboard with glued-on (KU) plastic or (BU) beech edges. The cupboards have glued structural shelves and some have partitions as well as rows of holes or a perforated aluminium section. Body with concealed adjustable feet and optionally with a plinth of solid beech or steel and with removable back panel.

Fronts with 1 or 2 double wing doors.

Optionally with cylinder or turning knob locks.

**Bow handles** of steel, wood or plastic as well as flush handles of plastic and knobs of steel. **Internal fittings:** Adjustable shelves.

	Rows of holes: 25 mm.		E				
Serie 80000	d = 42	80116	80117	80216	80319	80217	80320
	d = 58	80416	80417	80516	80619	80517	80620
	w∙h	80.197		100.197	120.197	100.197	120.197
	Lock (optional)	(1)	(2)	(1)		(2)	





#### PRODUCT INFORMATION Serie 80000 Low cupboard with single and double wing door. 2 OH.

**Construction:** The body is either glued together or capable of being knocked-down and can be combined with other cupboards to form walls.

**Body** is of melamine-resin laminated LIGNOpal chipboard with glued-on (KU) plastic or (BU) beech edges. Some cupboards have a glued partition as well as rows of holes or a perforated aluminium section. Body with concealed adjustable feet and optionally with a plinth of solid beech or steel and with removable back panel.

**Fronts** with 1 double wing door or 2 separately-opening single wing doors in the case of a partition flush with front. Optionally with **cylinder** or **turning knob locks**.

**Bow handles** of steel, wood or plastic as well as flush handles of plastic and knobs of steel. **Internal fittings:** Adjustable shelves.

	Rows of holes: 25 mm.				BB		
Serie 80000	d = 42	80114	80214	80314	80215	80315	80316
	d = 58	80414	80514	80614	80515	80615	80616
	w∙h	80.84,5	100.84,5	120.84,5	100.84,5	120.84,5	120.84,5
	Lock (optional)		(1)		(2)		(1)





#### PRODUCT INFORMATION Serie 80000 Double wing doors. 4+2 OH.

**Construction:** The body is capable of being knocked-down and can be combined with other cupboards to form walls. **Body** is of melamine-resin laminated LIGNOpal chipboard with glued-on (KU) plastic or (BU) beech edges. The cupboards have glued structural shelves, some have partitions as well as rows of holes or a perforated aluminium section. Body with concealed adjustable feet and optionally with a plinth of solid beech or steel and with removable back panel. **Fronts** with 2 double wing doors.

Optionally with cylinder or turning knob locks.

**Bow handles** of steel, wood or plastic as well as flush handles of plastic and knobs of steel.

**Internal fittings:** Adjustable shelves.

	Rows of holes: 25 mm.			-
Serie 80000	d = 42	80724	80732	80736
	d = 58	80774	80782	80786
	w∙h	80.234,5	100.234,5	120.234,5
	Lock (optional)	(2	)	





#### PRODUCT INFORMATION Serie 80000 Cupboard with double-wing door. 6 OH.

**Construction:** The body is capable of being knocked-down and can be combined with other cupboards to form walls. **Body** is of melamine-resin laminated LIGNOpal chipboard with glued-on (KU) plastic or (BU) beech edges as well as rows of holes or a perforated aluminium section for adjustable shelves. Body with concealed adjustable feet and optionally with a plinth of solid beech or steel and with removable back panel.

Fronts with one double wing door.

Optionally with cylinder or turning knob locks.

Bow handles of steel, wood or plastic as well as flush handles of plastic and knobs of steel.

Internal fittings: Adjustable shelves.

	Rows of holes:			
	25 mm.	E		
Serie 80000	d = 42	80722	80730	80734
	d = 58	80772	80780	80784
	w∙h	80·234,5	100.234,5	120.234,5
	Lock (optional)		(1)	





S8-F-DFGlas50H\_TY\_EN - 27.11.2009 - www.vs-furniture.com

#### PRODUCT INFORMATION Serie 80000 Single and double-wing door with glass insert. 5 OH.

**Construction:** The body is either glued together or capable of being knocked-down and can be combined with other cupboards to form walls.

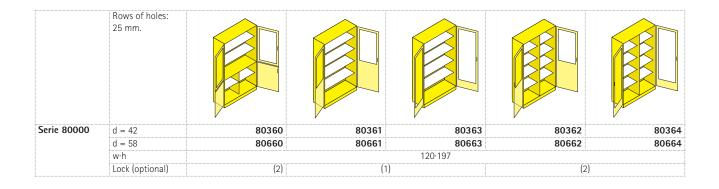
**Body** is of melamine-resin laminated LIGNOpal chipboard with glued-on (KU) plastic or (BU) beech edges. Some cupboards have glued structural shelves as well as rows of holes or a perforated aluminium section for adjustable shelves. Body with concealed adjustable feet and optionally with a plinth of solid beech or steel and with removable back panel.

**Fronts** with one double wing door or when the partition is flush with the body, 2 separately-opening single wing doors, each with safety glass insert.

Optionally with cylinder or turning knob locks.

Bow handles of steel, wood or plastic as well as flush handles of plastic and knobs of steel.

Internal fittings: Adjustable shelves.







#### PRODUCT INFORMATION Serie 80000 Wing and double wing doors. 2+4 / 2+3 OH.

**Construction:** The body is either glued together or capable of being knocked-down and can be combined with other cupboards to form walls.

**Body** is of melamine-resin laminated LIGNOpal chipboard with glued-on (KU) plastic or (BU) beech edges. The cupboards have glued structural shelves and some have partitions as well as rows of holes or a perforated aluminium section. Body with concealed adjustable feet and optionally with a plinth of solid beech or steel and with removable back panel.

Fronts with 2 separately-opening single wing doors or 2 double wing doors.

Optionally with cylinder or turning knob locks.

**Bow handles** of steel, wood or plastic as well as flush handles of plastic and knobs of steel. **Internal fittings:** Adjustable shelves.

	Rows of holes: 25 mm.			REE						
Serie 80000	d = 42	80703	80710	80717	80704	80711	80718	80723	80731	80735
	d = 58	80753	80760	80767	80754	80761	80768	80773	80781	80785
	w∙h	40.234,5	50.234,5	60.234,5	40.234,5	50.234,5	60·234,5	80.234,5	100.234,5	120.234,5
	Lock (optional)					(2)				





S8-F-DFTuer40H\_TY\_EN - 27.11.2009 - www.vs-furniture.com

#### PRODUCT INFORMATION Serie 80000 Cupboard with single and double-wing door. 4 OH.

**Construction:** The body is either glued together or capable of being knocked-down and can be combined with other cupboards to form walls.

**Body** is of melamine-resin laminated LIGNOpal chipboard with glued-on (KU) plastic or (BU) beech edges. Some cupboards have a glued partition as well as rows of holes or a perforated aluminium section for adjustable shelves. Body with concealed adjustable feet and optionally with a plinth of solid beech or steel and with removable back panel.

**Fronts** with one double wing door or when the partition is flush with the body, 2 separately-opening single wing doors. Optionally with **cylinder** or **turning knob locks**.

**Bow handles** of steel, wood or plastic as well as flush handles of plastic and knobs of steel. **Internal fittings:** Adjustable shelves.

	Rows of holes:			~
	Rows of holes: 25 mm.			<b>B</b>
Serie 80000	d = 42	80115	80317	80318
	d = 58	80415	80617	80618
	w∙h	80.159,5	120.159,5	120.159,5
	Lock (optional)	(1	)	(2)





S8-F-DFTuer5OH\_TY\_EN - 27.11.2009 - www.vs-furniture.com

#### PRODUCT INFORMATION Serie 80000 Cupboard with single and double-wing door. 5 OH.

**Construction:** The body is either glued together or capable of being knocked-down and can be combined with other cupboards to form walls.

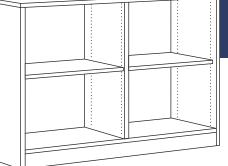
**Body** is of melamine-resin laminated LIGNOpal chipboard with glued-on (KU) plastic or (BU) beech edges. Some cupboards have a glued partition as well as rows of holes or a perforated aluminium section for adjustable shelves. Body with concealed adjustable feet and optionally with a plinth of solid beech or steel and with removable back panel.

**Fronts** with one double wing door or when the partition is flush with the body, 2 separately-opening single wing doors. Optionally with **cylinder** or **turning knob locks**.

**Bow handles** of steel, wood or plastic as well as flush handles of plastic and knobs of steel. **Internal fittings:** Adjustable shelves.

	Rows of holes: 25 mm.								
Serie 80000	d = 42	80118	80218	80321	80119	80219	80322	80220	80323
	d = 58	80418	80518	80621	80419	80519	80622	80520	80623
	w∙h	80.197	100.197	120.197	80.197	100.197	120.197	100.197	120.197
	Lock (optional)		(1)			(2)		(1)	





1	111111

S8-Fach2OH\_TY\_EN - 27.11.2009 - www.vs-furniture.com

#### PRODUCT INFORMATION Serie 80000 Low cupboard with compartments. 2 OH.

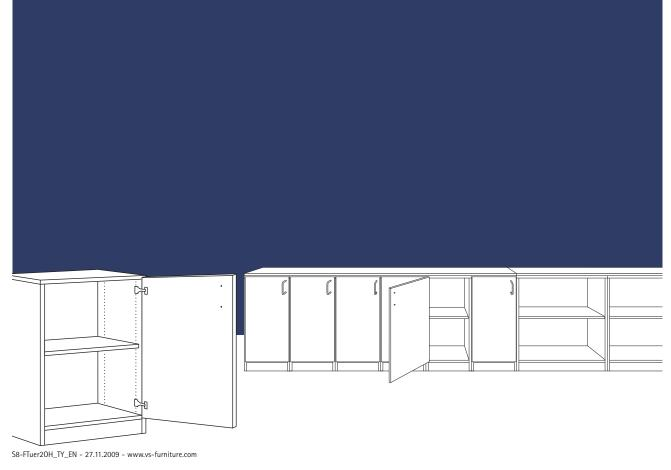
**Construction:** The body is either glued together or capable of being knocked-down and can be combined with other cupboards to form walls.

**Body** is of melamine-resin laminated LIGNOpal chipboard with glued-on (KU) plastic or (BU) beech edges. With glued partitions as well as rows of holes or a perforated aluminium section. Body with concealed adjustable feet and optionally with a plinth of solid beech or steel and with removable back panel.

Internal fittings: Adjustable shelves.

	Rows of holes: 25 mm.			
Serie 80000	d = 42	80203 80303 80304	80305	80306
	d = 58	80503 80603 80604		
	w∙h	100.84,5 120	84,5	
	d = 58 w·h Lock (optional)	-	-	





#### PRODUCT INFORMATION Serie 80000 Low cupboard with wing door. 2 OH.

**Construction:** The body is either glued together or capable of being knocked-down and can be combined with other cupboards to form walls.

**Body** is of melamine-resin laminated LIGNOpal chipboard with glued-on (KU) plastic or (BU) beech edges as well as rows of holes or a perforated aluminium section. Body with concealed adjustable feet and optionally with a plinth of solid beech or steel and with removable back panel.

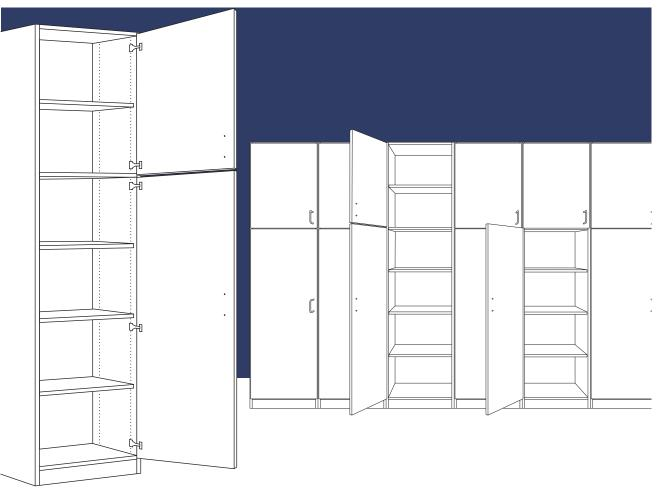
Fronts with 1 single wing door.

Optionally with cylinder or turning knob locks.

**Bow handles** of steel, wood or plastic as well as flush handles of plastic and knobs of steel. **Internal fittings:** Adjustable shelves.

	Rows of holes: 25 mm.						
				B			
Serie 80000	d = 42	80110	80210	80310	80111	80211	80311
	d = 58	80410	80510	80610	80411	80511	80611
	w∙h	40.84,5	50.84,5	60.84,5	40.84,5	50.84,5	60.84,5
	Lock (optional)			(1)			





S8-FTuer4+20H\_TY\_EN - 27.11.2009 - www.vs-furniture.com

#### PRODUCT INFORMATION Serie 80000 Wing doors. 4+2 OH.

**Construction:** The body is either glued together or capable of being knocked-down and can be combined with other cupboards to form walls.

**Body** is of melamine-resin laminated LIGNOpal chipboard with glued-on (KU) plastic or (BU) beech edges, glued structural shelves as well as rows of holes or a perforated aluminium section. Body with concealed adjustable feet and optionally with a plinth of solid beech or steel and with removable back panel.

Fronts with 2 separately-opening single wing doors.

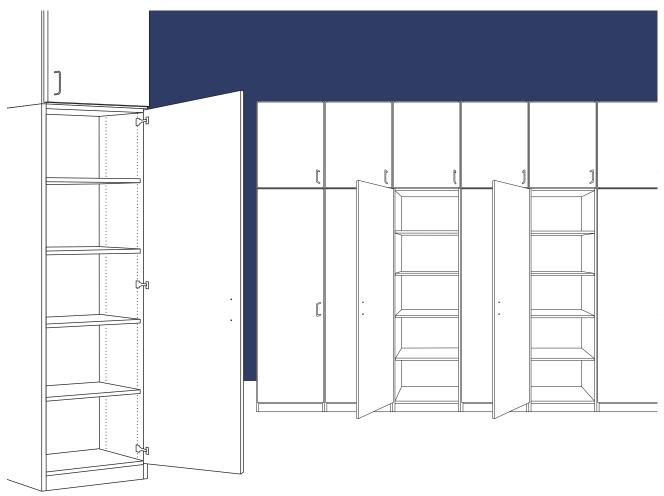
Optionally with cylinder or turning knob locks.

Bow handles of steel, wood or plastic as well as flush handles of plastic and knobs of steel.

Internal fittings: Adjustable shelves.

	Rows of holes: 25 mm.			REE			
Serie 80000	d = 42	80705	80712	80719	80706	80713	80720
	d = 58	80755	80762	80769	80756	80763	80770
	w∙h	40.234,5	50.234,5	60.234,5	40.234,5	50·234,5	60.234,5
	Lock (optional)	(2)	(2)	(2)	(2)	(2)	(2)





S8-FTuer50H\_TY\_EN - 27.11.2009 - www.vs-furniture.com

#### PRODUCT INFORMATION Serie 80000 Wing door. 5 OH.

**Construction:** The body is either glued together or capable of being knocked-down and can be combined with other cupboards to form walls.

**Body** is of melamine-resin laminated LIGNOpal chipboard with glued-on (KU) plastic or (BU) beech edges as well as rows of holes or a perforated aluminium section for adjustable shelves. Body with concealed adjustable feet and optionally with a plinth of solid beech or steel and with removable back panel.

Fronts with a single wing door.

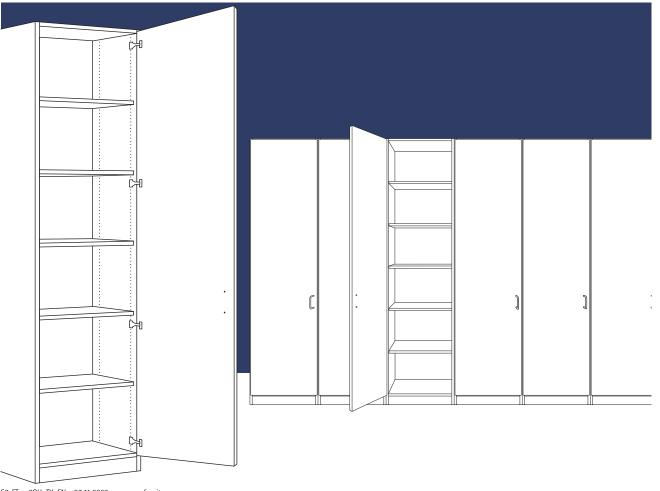
Optionally with cylinder or turning knob locks.

Bow handles of steel, wood or plastic as well as flush handles of plastic and knobs of steel.

Internal fittings: Adjustable shelves.

	Rows of holes: 25 mm.						
Serie 80000	d = 42	80112	80212	80312	80113	80213	80313
	d = 58	80412	80512	80612	80413	80513	80613
	w∙h	40·197	50.197	60.197	40.197	50.197	60.197
	Lock (optional)	(1)	(1)	(1)	(1)	(1)	(1)





S8-FTuer60H\_TY\_EN - 27.11.2009 - www.vs-furniture.com

#### PRODUCT INFORMATION Serie 80000 Wing door. 6 OH.

**Construction:** The body is capable of being knocked-down and can be combined with other cupboards to form walls. **Body** is of melamine-resin laminated LIGNOpal chipboard with glued-on (KU) plastic or (BU) beech edges as well as rows of holes or a perforated aluminium section for adjustable shelves. Body with concealed adjustable feet and optionally with a plinth of solid beech or steel and with removable back panel.

Fronts with a single wing door.

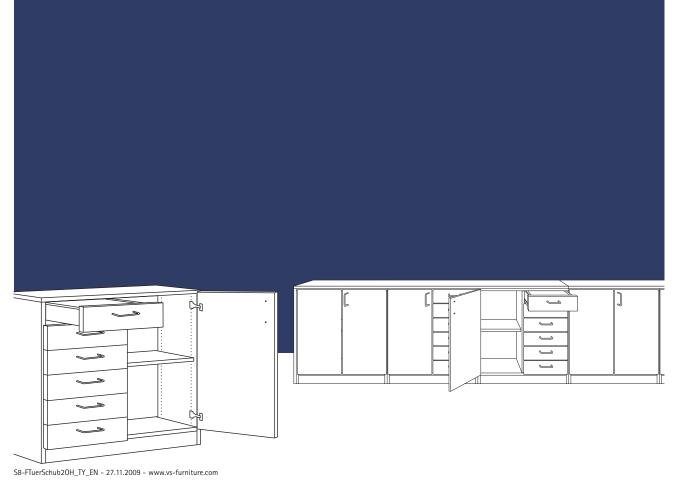
Optionally with cylinder or turning knob locks.

Bow handles of steel, wood or plastic as well as flush handles of plastic and knobs of steel.

Internal fittings: Adjustable shelves.

	Rows of holes: 25 mm.						
Serie 80000	d = 42	80701	80708	80715	80702	80709	80716
	d = 58	80751	80758	80765	80752	80759	80766
	w∙h	40.234,5	50.234,5	60·234,5	40.234,5	50·234,5	60.234,5
	Lock (optional)	(1)	(1)	(1)	(1)	(1)	(1)





#### PRODUCT INFORMATION Serie 80000 Low cupboard with wing doors, drawers. 2 OH.

**Construction:** The body is either glued together or capable of being knocked-down and can be combined with other cupboards to form walls.

**Body** is of melamine-resin laminated LIGNOpal chipboard with glued-on (KU) plastic or (BU) beech edges. With glued structural shelves as well as rows of holes or a perforated aluminium section. Body with concealed adjustable feet and optionally with a plinth of solid beech or steel and with removable back panel.

Fronts with drawers and one single wing door.

Optionally with cylinder or turning knob locks.

Bow handles of steel, wood or plastic as well as flush handles of plastic and knobs of steel.

Internal fittings: Adjustable shelves.

	Rows of holes: 25 mm.						
Serie 80000	d = 42	80131	80231	80331	80132	80232	80332
	d = 58	80431	80531	80631	80432	80532	80632
	w∙h	80.84,5	100.84,5	120.84,5	80.84,5	100.84,5	120.84,5
	Lock (optional)			(2)			





#### PRODUCT INFORMATION Serie 80000 Wardrobe. 5 OH.

**Construction:** The body is either glued together or capable of being knocked-down and can be combined with other cupboards to form walls.

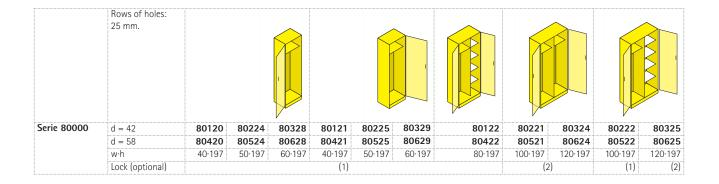
**Body** is of melamine-resin laminated LIGNOpal chipboard with glued-on (KU) plastic or (BU) beech edges. With glued partition as well as rows of holes or a perforated aluminium section. Body with concealed adjustable feet and optionally with a plinth of solid beech or steel and with removable back panel.

**Fronts** with 1 single wing door, 1 double wing door or 2 separately-opening single wing doors in the case of a partition flush with front.

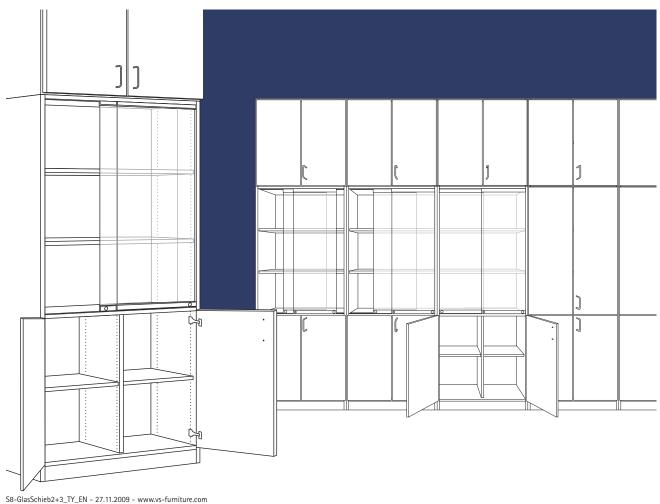
Optionally with cylinder or turning knob locks.

Bow handles of steel, wood or plastic as well as flush handles of plastic and knobs of steel.

**Internal fittings:** Adjustable shelves and wardrobe. Fixed hat shelf with hanging rail. Optional with dressing mirror. **Following materials are available:** Front LIGNOpal = L1,4,6,F1; Carcass/bases LIGNOpal = L1,4,6.







### PRODUCT INFORMATION

# Serie 80000 Glass sliding door. 2+3 OH.

**Construction:** The body is either glued together or capable of being knocked-down and can be combined with other cupboards to form walls.

**Body** is of melamine-resin laminated LIGNOpal chipboard with glued-on (KU) plastic or (BU) beech edges. The cupboards have glued structural shelves and partitions as well as rows of holes or a perforated aluminium section. Body with concealed adjustable feet and optionally with a plinth of solid beech or steel and with removable back panel.

Fronts with 2 glass sliding doors (at top) and 1 double wing door (at bottom).

Optionally with cylinder or turning knob locks.

**Bow handles** of steel, wood or plastic as well as flush handles of plastic and knobs of steel. **Internal fittings:** Adjustable shelves.

	Rows of holes: 25 mm.			
Serie 80000	d = 42	80151	80252	80352
	d = 58	80451	80552	80652
	w∙h	80·197	100.197	120.197
	Lock (optional)		(2)	





S8-Haeng\_TY\_EN - 27.11.2009 - www.vs-furniture.com

#### PRODUCT INFORMATION Serie 80000 Hanging cupboard with open shelves or wing door. 2 OH.

**Construction:** The body is either glued together or capable of being knocked-down and can be combined with other cupboards to form walls.

**Body** is of melamine-resin laminated LIGNOpal chipboard with glued-on (KU) plastic or (BU) beech edges. Some cupboards have a glued partition as well as rows of holes or a perforated aluminium section.

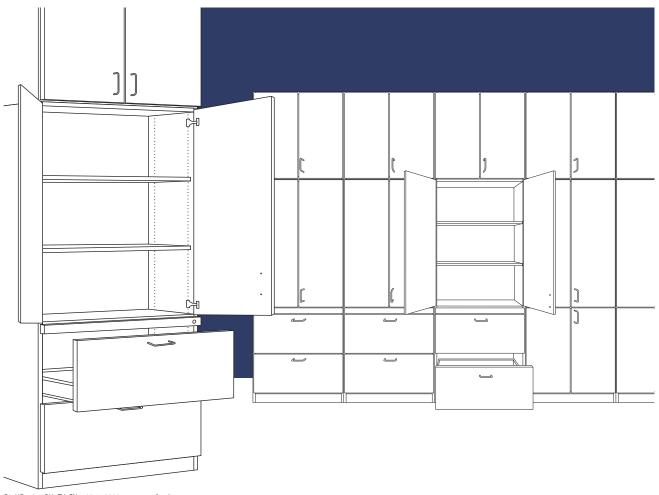
**Fronts** with 1 double wing door or 2 separately-opening single wing doors in the case of a partition flush with front. Optionally with **cylinder** or **turning knob locks**.

Bow handles of steel, wood or plastic as well as flush handles of plastic and knobs of steel.

Internal fittings: Adjustable shelves.

	Rows of holes: 25 mm.	ß	F			
Serie 80000	d = 33	80820	80821	80822	80800	80801
	w∙h		60.	75		80.75
	Lock (optional)	-		(1)	-	(1)





S8-HReg2+30H\_TY\_EN - 27.11.2009 - www.vs-furniture.com

#### PRODUCT INFORMATION Serie 80000 Suspension files, wide drawer. 2+3 / 3+2 OH.

**Construction:** The body is either glued together or capable of being knocked-down and can be combined with other cupboards to form walls.

**Body** is of melamine-resin laminated LIGNOpal chipboard with glued-on (KU) plastic or (BU) beech edges. The bodies have glued structural shelves as well as rows of holes or a perforated aluminium section. Body with concealed adjustable feet and optionally with a plinth of solid beech or steel and with removable back panel.

**Fronts** with 1 double wing door (at top) as well as wide drawers or suspension files (at bottom). Optionally with **cylinder** or **turning knob locks.** 

Bow handles of steel, wood or plastic as well as flush handles of plastic and knobs of steel. Internal fittings: Adjustable shelves.

	Rows of holes: 25 mm.						
Serie 80000	d = 42	80144	80146	80145	80147		
	d = 58	80444	80446	80445	80447		
	w∙h		80.197				
	Lock (optional)		(2)				





#### PRODUCT INFORMATION Serie 80000 Suspension files, wide drawer. 2+4 / 3+3 OH.

**Construction:** The body is capable of being knocked-down and can be combined with other cupboards to form walls. **Body** is of melamine-resin laminated LIGNOpal chipboard with glued-on (KU) plastic or (BU) beech edges. The cupboards have glued structural shelves as well as rows of holes or a perforated aluminium section. Body with concealed adjustable feet and optionally with a plinth of solid beech or steel and with removable back panel.

Fronts with 1 double wing door (at top) as well as wide drawers or suspension files (at bottom).

Optionally with cylinder or turning knob locks.

Bow handles of steel, wood or plastic as well as flush handles of plastic and knobs of steel.

Internal fittings: Adjustable shelves.

	Rows of holes: 25 mm.				
Serie 80000	d = 42	80725	80726	80727	80728
	d = 58	80775	80776	80777	80778
	w∙h		80.234,5		
	Lock (optional)		(2)		





	 ļļ		
~			
	1		
2		_	~
		<u> </u>	
		<u> </u>	~
			ļ
	1		

S8-HReg20H\_TY\_EN - 27.11.2009 - www.vs-furniture.com

#### PRODUCT INFORMATION Serie 80000 Low cupboard with suspension files, wide drawers. 2 OH.

**Construction:** The body is either glued together or capable of being knocked-down and can be combined with other cupboards to form walls.

**Body** is of melamine-resin laminated LIGNOpal chipboard with glued-on (KU) plastic or (BU) beech edges. Body with concealed adjustable feet and optionally with a plinth of solid beech or steel and with removable back panel.

**Fronts** with wide drawers or suspension files.

Optionally with cylinder or turning knob locks.

Bow handles of steel, wood or plastic as well as flush handles of plastic and knobs of steel.

	Rows of holes: 25 mm.			
Serie 80000	d = 42	80140	80141	80148
	d = 58	80440		80448
	w∙h		80.84,5	
	Lock (optional)		(1)	





#### PRODUCT INFORMATION Serie 80000 Low cupboard with suspension files, wide drawers. 3 OH.

**Construction:** The body is either glued together or capable of being knocked-down and can be combined with other cupboards to form walls.

**Body** is of melamine-resin laminated LIGNOpal chipboard with glued-on (KU) plastic or (BU) beech edges. Body with concealed adjustable feet and optionally with a plinth of solid beech or steel and with removable back panel.

Fronts with wide drawers or suspension files.

Optionally with cylinder or turning knob locks.

Bow handles of steel, wood or plastic as well as flush handles of plastic and knobs of steel.

	Rows of holes: 25 mm.			
Serie 80000	d = 42	80142	80143	80149
	d = 58	80442	80443	80449
	w∙h		80.122	
	Lock (optional)		(1)	





#### PRODUCT INFORMATION Serie 80000

# Special compartment for cooking/washing-up. 5 OH.

**Construction:** The body is either glued together or capable of being knocked-down and can be combined with other cupboards to form walls.

**Body** is of melamine-resin laminated LIGNOpal chipboard with glued-on (KU) plastic or (BU) beech edges. Some cupboards have a glued partition as well as rows of holes or a perforated aluminium section. The body has concealed adjustable feet as well as an optional plinth of solid beech. Models 80327 und 80627 with steel plinth.

Fronts with 1 double wing doors.

Optionally with cylinder or turning knob locks.

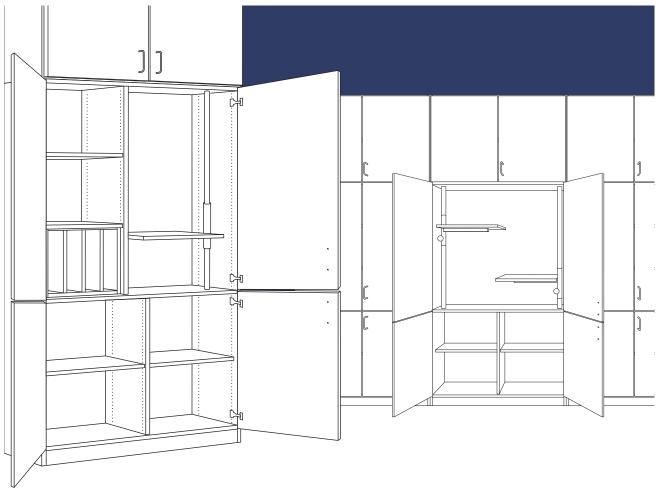
Bow handles of steel, wood or plastic as well as flush handles of plastic and knobs of steel.

Internal fittings: Adjustable shelves and special built-in facilities for cooking and washing-up.

**Note:** The connected load of the cabinet kitchenette can be up to 7,000 W. The customer must provide a connection of at least 3x2.5 mm<sup>2</sup> for this purpose. The connected loads of the individual appliances: hotplate=3,500 W, boiler=2,000 W, refrigerator=150 W, lamp 2x25 W, socket-outlet (in the lamp) max. 1,300 W.

	Rows of holes: 25 mm.			
Serie 80000	d = 42	80327		
	d = 58	80627	80677	80678
	w∙h		120.197	
	Lock (optional)		(1)	





S8-Medien50H\_TY\_EN - 27.11.2009 - www.vs-furniture.com

#### PRODUCT INFORMATION Serie 80000 Special media compartments. 5 OH.

**Construction:** The body is either glued together or capable of being knocked-down and can be combined with other cupboards to form walls.

**Body** is of melamine-resin laminated LIGNOpal chipboard with glued-on (KU) plastic or (BU) beech edges. With glued structural shelves, some with partitions and rows of holes or a perforated aluminium section. Body with concealed adjustable feet and optionally with a plinth of solid beech or steel and with removable back panel.

Fronts with 1 or 2 double wing doors.

Optionally with cylinder or turning knob locks.

Bow handles of steel, wood or plastic as well as flush handles of plastic and knobs of steel.

**Internal fittings:** Adjustable shelves and special facilities such as a vertical tube with a projector shelf which can be rotated and adjusted in height as well as further small compartments.

	Rows of holes: 25 mm.			
Serie 80000	d = 42	80367	80368	80369
	d = 58	80667	80668	80669
	w∙h		120.197	
	Lock (optional)		(2)	





S8-Musik5OH\_TY\_EN - 27.11.2009 - www.vs-furniture.com

#### PRODUCT INFORMATION Serie 80000 Special compartment for musical instruments. 5 OH.

**Construction:** The body is either glued together or capable of being knocked-down and can be combined with other cupboards to form walls.

**Body** is of melamine-resin laminated LIGNOpal chipboard with glued-on (KU) plastic or (BU) beech edges. With glued structural shelves and partitions as well as rows of holes or a perforated aluminium section. Body with concealed adjustable feet and optionally with a plinth of solid beech or steel and with removable back panel.

Fronts with 1 double wing door.

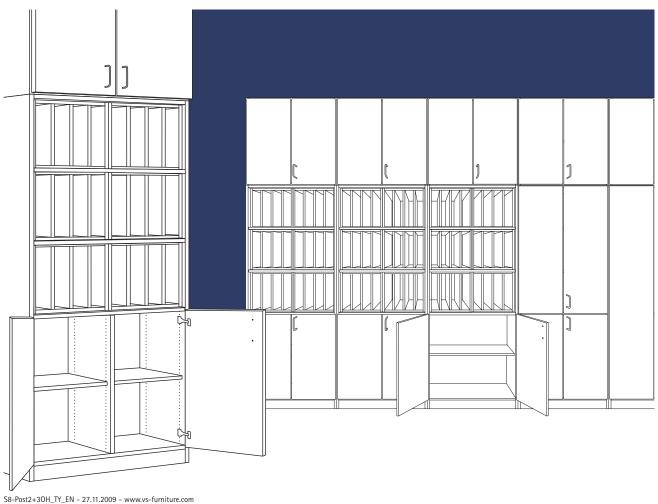
Optionally with cylinder or turning knob locks.

Bow handles of steel, wood or plastic as well as flush handles of plastic and knobs of steel.

Internal fittings: Adjustable shelves and special built-in facilities for Orff musical instruments.

	Rows of holes: 25 mm.	
Serie 80000	d = 58	80671
	w∙h	120-197
	Lock (optional)	(1)





#### PRODUCT INFORMATION Serie 80000 Pigeon holes. 2+3 OH.

**Construction:** The body is either glued together or capable of being knocked-down and can be combined with other cupboards to form walls.


**Body** is of melamine-resin laminated LIGNOpal chipboard with glued-on (KU) plastic or (BU) beech edges as well as glued structural shelves and rows of holes or a perforated aluminium section. Body with concealed adjustable feet and optionally with a plinth of solid beech or steel and with removable back panel.

**Fronts** of vertical pigeon holes (3x1 OH) with name and number plates as well as 1 single or 1 double wing door (at the bottom). Optionally with **cylinder** or **turning knob locks.** 

**Bow handles** of steel, wood or plastic as well as flush handles of plastic and knobs of steel. **Internal fittings:** Adjustable shelves.

	Rows of holes: 25 mm.			
Serie 80000	d = 42	80260	80261	80262
	w·h	40.19		80.197
	Lock (optional)		(1)	





	Ĵ	

S8-Reg2OH\_TY\_EN - 27.11.2009 - www.vs-furniture.com

#### PRODUCT INFORMATION Serie 80000 Low cupboard with open shelves. 2 OH.


**Construction:** The body is either glued together or capable of being knocked-down and can be combined with other cupboards to form walls.

**Body** is of melamine-resin laminated LIGNOpal chipboard with glued-on (KU) plastic or (BU) beech edges as well as rows of holes or a perforated aluminium section. Body with concealed adjustable feet and optionally with a plinth of solid beech or steel and with removable back panel.

Internal fittings: Adjustable shelves.

	Rows of holes: 25 mm.						
					R		
Serie 80000	d = 42	80100	80200	80300	80102	80202	80302
	d = 58	80400	80500	80600	80402	80502	80602
	w∙h	40.84,5	50.84,5	60.84,5	80.84,5	100.84,5	120.84,5
	Lock (optional)	-	-	-	-	-	-





	0~	 ·		
e			1	
			J	

S8-Reg4OH\_TY\_EN - 27.11.2009 - www.vs-furniture.com

#### PRODUCT INFORMATION Serie 80000 Open cupboard. 4 OH.

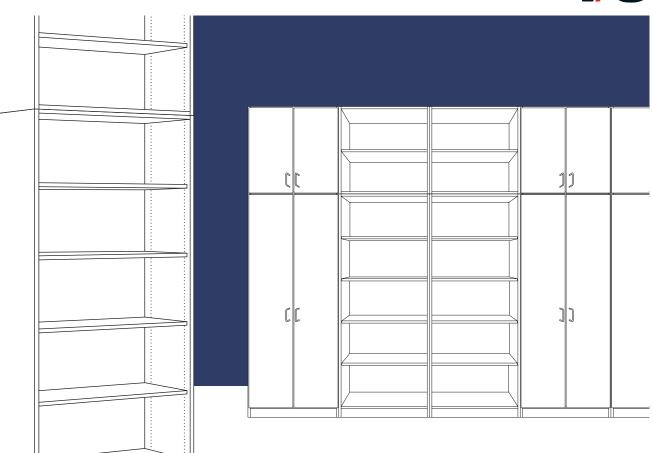
**Construction:** The body is either glued together or capable of being knocked-down and can be combined with other cupboards to form walls.

**Body** is of melamine-resin laminated LIGNOpal chipboard with glued-on (KU) plastic or (BU) beech edges as well as rows of holes or a perforated aluminium section for adjustable shelves. Body with concealed adjustable feet and optionally with a plinth of solid beech or steel and with removable back panel.

Internal fittings: Adjustable shelves.

	Rows of holes: 25 mm.	
	25 mm.	
Serie 80000	d = 42	80103
	d = 58	80403
	w∙h	80.159,5
	Lock (optional)	-





S8-Reg5OH\_TY\_EN - 27.11.2009 - www.vs-furniture.com

#### PRODUCT INFORMATION Serie 80000 Open cupboard. 5 OH.

**Construction:** The body is either glued together or capable of being knocked-down and can be combined with other cupboards to form walls.

**Body** is of melamine-resin laminated LIGNOpal chipboard with glued-on (KU) plastic or (BU) beech edges. Some cupboards have glued partition as well as rows of holes or a perforated aluminium section for adjustable shelves. Body with concealed adjustable feet and optionally with a plinth of solid beech or steel and with removable back panel.

Internal fittings: Adjustable shelves.

	Rows of holes:								
	25 mm.								
Serie 80000	d = 42	80101	80201	80301	80104	80204	80307	80205	80308
	d = 58	80401	80501	80601	80404	80504	80607	80505	80608
	w∙h	40.197	50·197	60.197	80.197	100.197	120.197	100.197	120.197
	Lock (optional)	-	-	-	-	-	-	-	-





S8-Reg6OH\_TY\_EN - 27.11.2009 - www.vs-furniture.com

#### **PRODUCT INFORMATION** Serie 80000 Open cupboard. 6 OH.

Construction: The body is either glued together or capable of being knocked-down and can be combined with other cupboards to form walls.

Body is of melamine-resin laminated LIGNOpal chipboard with glued-on (KU) plastic or (BU) beech edges as well as rows of holes or a perforated aluminium section for adjustable shelves. Body with concealed adjustable feet and optionally with a plinth of solid beech or steel and with removable back panel.

**Internal fittings:** Adjustable shelves. **Following materials are available:** Carcass/bases LIGNOpal = L1,4,6.

	Rows of holes: 25 mm.						
Serie 80000	d = 42	80700	80707	80714	80721	80729	80733
	d = 58	80750	80757	80764	80771	80779	80783
	w∙h	40.234,5	50.234,5	60·234,5	80.234,5	100.234,5	120.234,5
	Lock (optional)	-	-	-	-	-	-





#### PRODUCT INFORMATION Serie 80000 Side opening tambour cupboard. 2 to 5 OH.

Construction: The body is glued together and can be combined with other cupboards to form walls.

**Body** is of melamine-resin laminated LIGNOpal chipboard with glued-on (KU) plastic or (BU) beech edges. With rows of holes or a perforated aluminium section. The body has concealed adjustable feet as well as an optional plinth of solid beech. **Fronts** with side opening tambour.

Optional with cylinder lock.

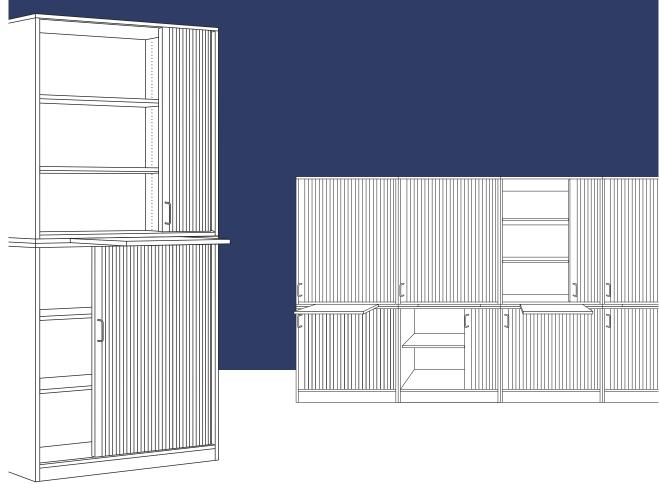
**Bow handles** of steel, wood or plastic.

Internal fittings: Adjustable shelves.

**Following materials and colours are available:** (L) laminate colours. Body: L9 and off-white Body edges: L9, off-white, natural beech or stained. Front: off-white, anthracite. Front edges: off-white, anthracite.

Serie 80000	d = 44	80254	80255	80256	80257
	w·h	100.87	100.124,5	100.162	100.197
	Lock (optional)		(1)		





S8-Roll-B90\_TY\_EN - 12.01.2009 - www.vs-furniture.com

#### PRODUCT INFORMATION Serie 80000 Side opening tambour cupboard.

**Construction:** The body is glued together and can be combined with other cupboards to form walls. As cupboard, add-on cupboard or already combined with a pull-out writing surface (optional).

**Body** is of melamine-resin laminated LIGNOpal chipboard with glued-on (KU) plastic or (BU) beech edges. With rows of holes or a perforated aluminium section. The body has concealed adjustable feet.

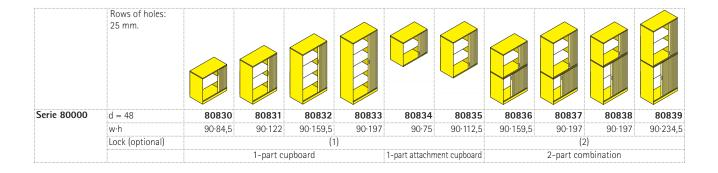
Fronts with side opening tambour.

Optional with cylinder lock.

Bow handles of steel, wood or plastic.

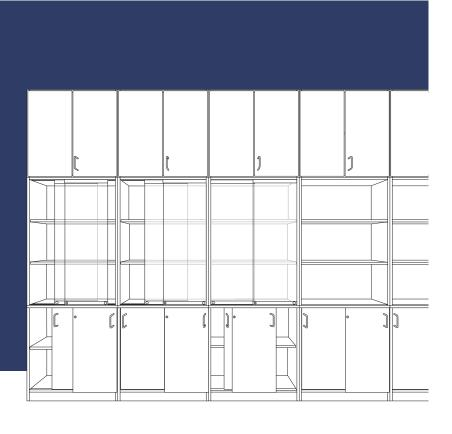
Internal fittings: Adjustable shelves.

Following materials and colours are available: Body: L6 and off-white Body edges: L6, off-white, natural beech. Front: off-white, anthracite. Front edges: off-white, anthracite.









S8-Schieb2+3\_TY\_EN - 27.11.2009 - www.vs-furniture.com

# PRODUCT INFORMATION Serie 80000 Sliding door. 2+3 OH.

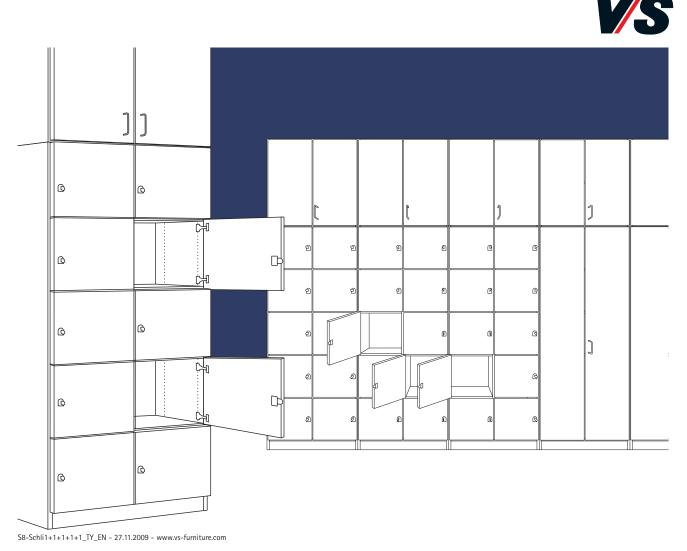
**Construction:** The body is either glued together or capable of being knocked-down and can be combined with other cupboards to form walls.

**Body** is of melamine-resin laminated LIGNOpal chipboard with glued-on (KU) plastic or (BU) beech edges. The cupboards have glued structural shelves and partitions as well as rows of holes or a perforated aluminium section. Body with concealed adjustable feet and optionally with a plinth of solid beech or steel and with removable back panel.

**Fronts** with open shelves and 2 glass sliding doors (at top) and 2 LIGNOpal sliding doors (at bottom). Optionally with **cylinder** or **turning knob locks**.

**Bow handles** of steel, wood or plastic as well as flush handles of plastic and knobs of steel. **Internal fittings:** Adjustable shelves.

	Rows of holes: 25 mm.				
Serie 80000	d = 42	80251	80351	80253	80353
	d = 58	80551	80651	80553	80653
	w∙h	100.197	120.197	100.197	120.197
	Lock (optional)	(1)		(2)	



#### PRODUCT INFORMATION Serie 80000 Lockers. 1+1+1+1+1 OH.

**Construction:** The body is either glued together or capable of being knocked-down and can be combined with other cupboards to form walls.

**Body** is of melamine-resin laminated LIGNOpal chipboard with glued-on (KU) plastic or (BU) beech edges. Some cupboards have glued structural shelves and partitions as well as rows of holes or a perforated aluminium section. Body with concealed adjustable feet and optionally with a plinth of solid beech or steel and with removable back panel.

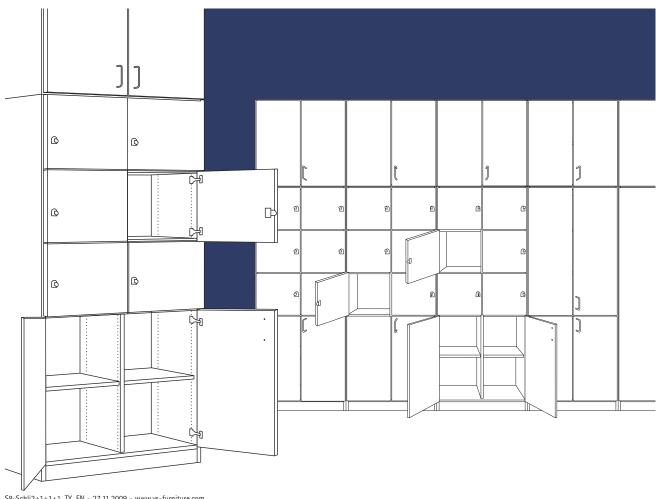
Fronts of small lockers (1 OH) with name and number plates.

Optionally with cylinder or turning knob locks.

Internal fittings: Adjustable shelves.

Rows of holes: 25 mm.				
d = 42	80168	80169	80178	80179
d = 58	80468		80478	80479
w∙h	40.1	197	80.197	
 Lock	5	5	10	





#### S8-Schli2+1+1+1\_TY\_EN - 27.11.2009 - www.vs-furniture.com

# PRODUCT INFORMATION Serie 80000 Lockers. 2+1+1+1 OH.

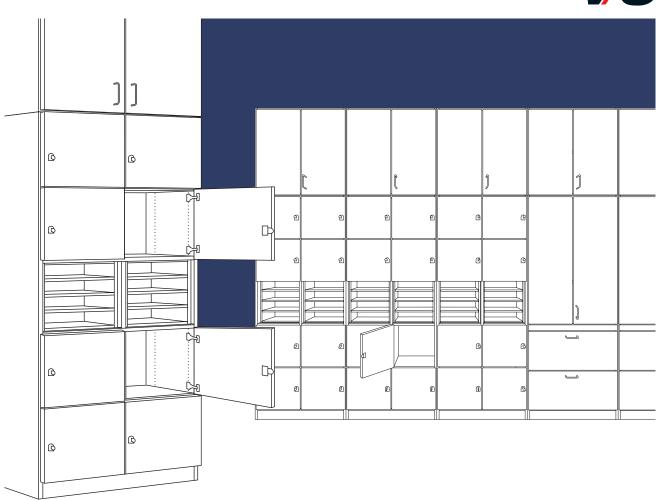
**Construction:** The body is either glued together or capable of being knocked-down and can be combined with other cupboards to form walls.

**Body** is of melamine-resin laminated LIGNOpal chipboard with glued-on (KU) plastic or (BU) beech edges. Some cupboards have glued structural shelves and partitions as well as rows of holes or a perforated aluminium section. Body with concealed adjustable feet and optionally with a plinth of solid beech or steel and with removable back panel.

**Fronts** of small lockers (1 OH) with name and number plates as well as 1 single or 1 double wing door (at bottom). Optionally with **cylinder** or **turning knob locks**.

**Bow handles** of steel, wood or plastic as well as flush handles of plastic and knobs of steel. **Internal fittings:** Adjustable shelves.

	Rows of holes:			^	~
	25 mm.				
Serie 80000	d = 42	80166	80167	80176	80177
	d = 58	80466	80467	80476	80477
	w∙h	40.1	97	80.1	97
	Lock	3		6	



S8-SchliPo1+1+1+1+1\_TY\_EN - 27.11.2009 - www.vs-furniture.com

# PRODUCT INFORMATION Serie 80000 Lockers, pigeon holes. 1+1+1+1+1 OH.

**Construction:** The body is either glued together or capable of being knocked-down and can be combined with other cupboards to form walls.

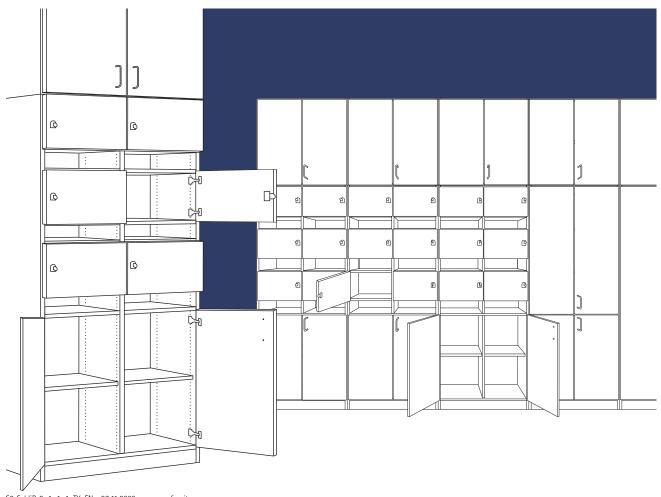
**Body** is of melamine-resin laminated LIGNOpal chipboard with glued-on (KU) plastic or (BU) beech edges. Some cupboards have glued structural shelves and middle partitions as well as rows of holes or a perforated aluminium section. Body with concealed adjustable feet and optionally with a plinth of solid beech or steel and with removable back panel.

**Fronts** each of small lockers (1 OH) with name and number plates as well as pigeon holes (in the middle). Optionally with **cylinder** or **turning knob locks**.

	Rows of holes:				
	Rows of holes: 25 mm.				
Serie 80000	d = 42	80164	80165	80174	80175
	d = 58	80464		80474	80475
	w∙h	40.		80.197	
	Lock	4		8	







S8-SchliPo2+1+1+1\_TY\_EN - 27.11.2009 - www.vs-furniture.com

# PRODUCT INFORMATION Serie 80000 Lockers, pigeon holes. 2+1+1+1 OH.

**Construction:** The body is either glued together or capable of being knocked-down and can be combined with other cupboards to form walls.

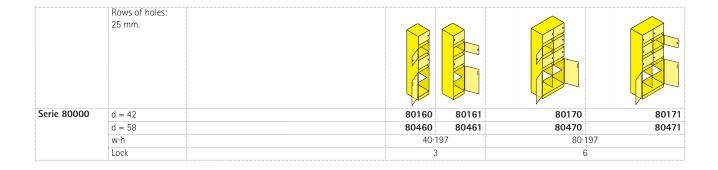
**Body** is of melamine-resin laminated LIGNOpal chipboard with glued-on (KU) plastic or (BU) beech edges. Some cupboards have glued structural shelves and middle partitions as well as rows of holes or a perforated aluminium section. Body with concealed adjustable feet and optionally with a plinth of solid beech or steel and with removable back panel.

Fronts each with a small locker and pigeon hole (1 OH) with name and number plates as well as 1 single or 1 double wing door (at bottom).

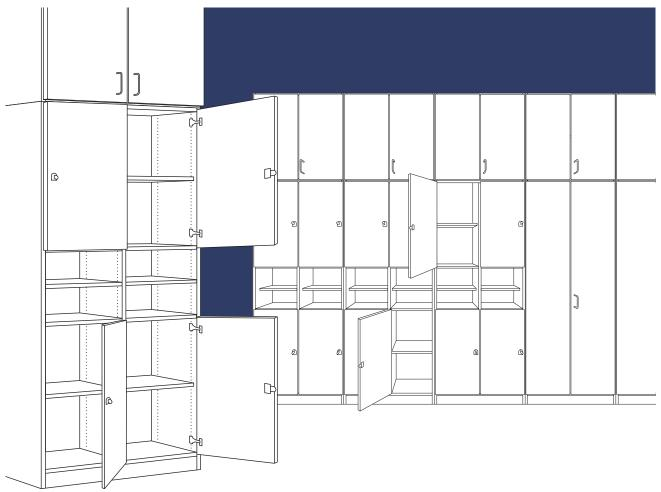
Optionally with cylinder or turning knob locks.

Bow handles of steel, wood or plastic as well as flush handles of plastic and knobs of steel.

Internal fittings: Adjustable shelves.







S8-SchliPo2+1+2\_TY\_EN - 27.11.2009 - www.vs-furniture.com

# PRODUCT INFORMATION Serie 80000 Lockers, pigeon holes. 2+1+2 OH.

**Construction:** The body is either glued together or capable of being knocked-down and can be combined with other cupboards to form walls.

**Body** is of melamine-resin laminated LIGNOpal chipboard with glued-on (KU) plastic or (BU) beech edges. Some cupboards have glued structural shelves and middle partitions as well as rows of holes or a perforated aluminium section. Body with concealed adjustable feet and optionally with a plinth of solid beech or steel and with removable back panel.

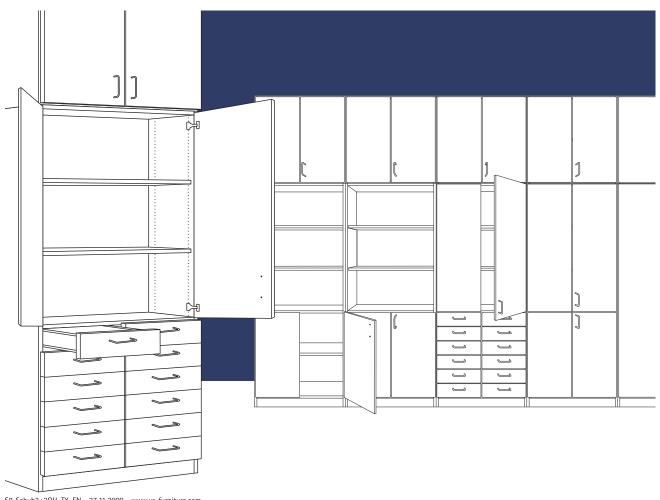
**Fronts** each of big lockers (2 OH) with name and number plates as well as pigeon holes (in the middle).

Optionally with cylinder or turning knob locks.

Internal fittings: Adjustable shelves.

	Rows of holes:			~	
	25 mm.				
Serie 80000	d = 42	80162	80163	80172	80173
	d = 58	80462	80463	80472	80473
	w∙h	40.	197	80.197	
	Lock	2	2	4	





S8-Schub2+30H\_TY\_EN - 27.11.2009 - www.vs-furniture.com

# **PRODUCT INFORMATION** Serie 80000 Drawers. 2+3 OH.

Construction: The body is either glued together or capable of being knocked-down and can be combined with other cupboards to form walls.

Body is of melamine-resin laminated LIGNOpal chipboard with glued-on (KU) plastic or (BU) beech edges. The cupboards have glued structural shelves as well as rows of holes or a perforated aluminium section. Body with concealed adjustable feet and optionally with a plinth of solid beech or steel and with removable back panel.

Fronts with 1 double wing door (at top) and drawers (at bottom).

Optionally with cylinder or turning knob locks.

Bow handles of steel, wood or plastic as well as flush handles of plastic and knobs of steel.

Internal fittings: Adjustable shelves.

	Rows of holes: 25 mm.			
Serie 80000	d = 42	80134	80234	80334
	d = 58	80434	80534	80634
	w∙h	80·197	100.197	120.197
	Lock (optional)		(3)	





			1	
2	 		2	2
2	 -	<u> </u>		
2	 			
2				
	 1			

#### S8-Schub20H\_TY\_EN - 27.11.2009 - www.vs-furniture.com

# PRODUCT INFORMATION Serie 80000 Low cupboard with drawers. 2 OH.

**Construction:** The body is either glued together or capable of being knocked-down and can be combined with other cupboards to form walls.

**Body** is of melamine-resin laminated LIGNOpal chipboard with glued-on (KU) plastic or (BU) beech edges. With glued structural shelves as well as rows of holes or a perforated aluminium section. Body with concealed adjustable feet and optionally with a plinth of solid beech or steel and with removable back panel.


Fronts with drawers.

Optionally with cylinder or turning knob locks.

Bow handles of steel, wood or plastic as well as flush handles of plastic and knobs of steel.

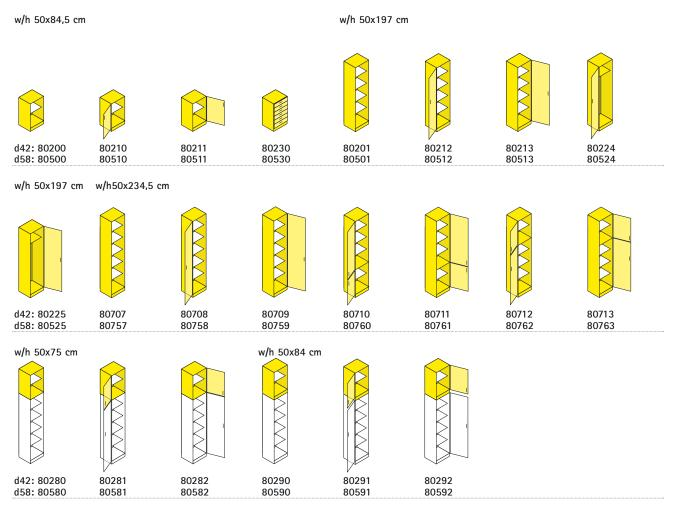
	Rows of holes: 25 mm.						
Serie 80000	d = 42	80130	80230	80330	80133	80233	80333
	d = 58	80430	80530	80630	80433	80533	80633
	w∙h	40.84,5	50.84,5	60.84,5	80.84,5	100.84,5	120.84,5
	Lock (optional)		(1)			(2)	





SYSTEM INFORMATION Serie 80000 Cupboard types 40 cm wide.

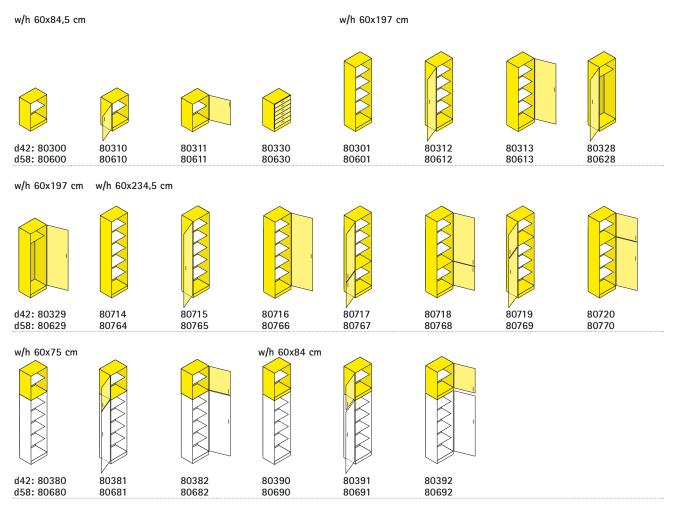




S8-Typen-B50\_SY\_EN - 16.12.2007 - www.vs-furniture.com

SYSTEM INFORMATION Serie 80000 Cupboard types 50 cm wide.






S8-Typen-B60\_SY\_EN - 16.12.2007 - www.vs-furniture.com

SYSTEM INFORMATION Serie 80000 Cupboard types 60 cm wide.



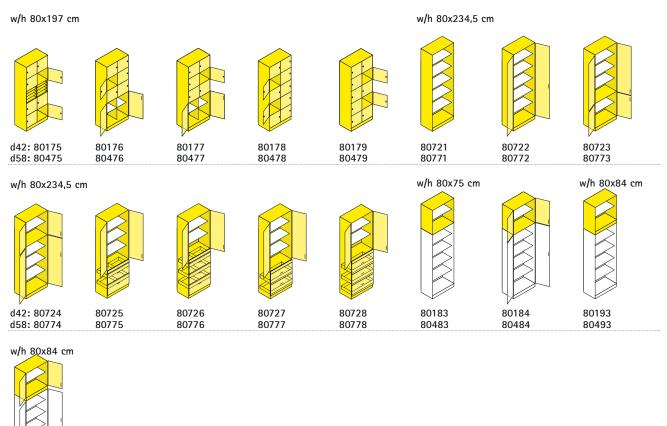
w/h 80x84,5 cm



S8-Typen-B80-1\_SY\_EN - 16.12.2007 - www.vs-furniture.com

# SYSTEM INFORMATION Serie 80000 Cupboard types 80 cm wide (Part 1).





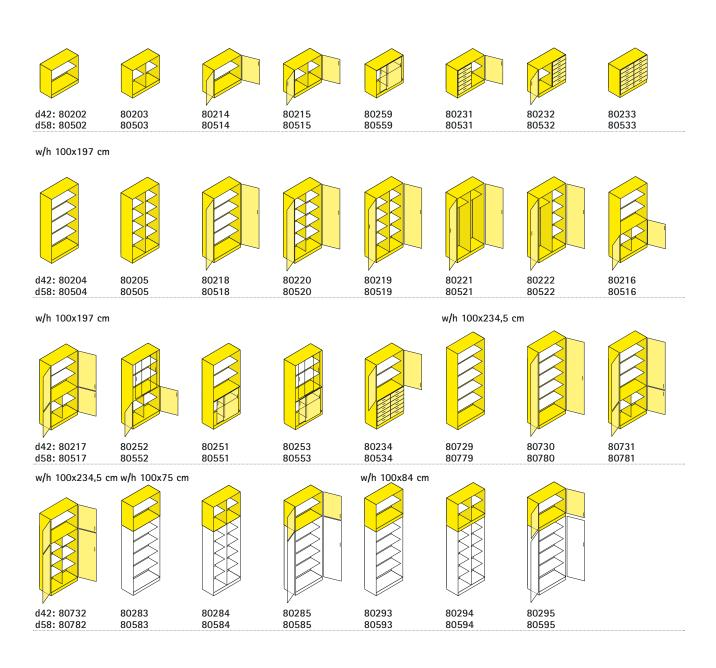
d42: 80194 d58: 80494

S8-Typen-B80-2\_SY\_EN - 16.12.2007 - www.vs-furniture.com

SYSTEM INFORMATION Serie 80000 Cupboard types 80 cm wide (Part 2).



w/h 100x84,5 cm




S8-Typen-B100\_SY\_EN - 16.12.2007 - www.vs-furniture.com

SYSTEM INFORMATION Serie 80000 Cupboard types 100 cm wide.



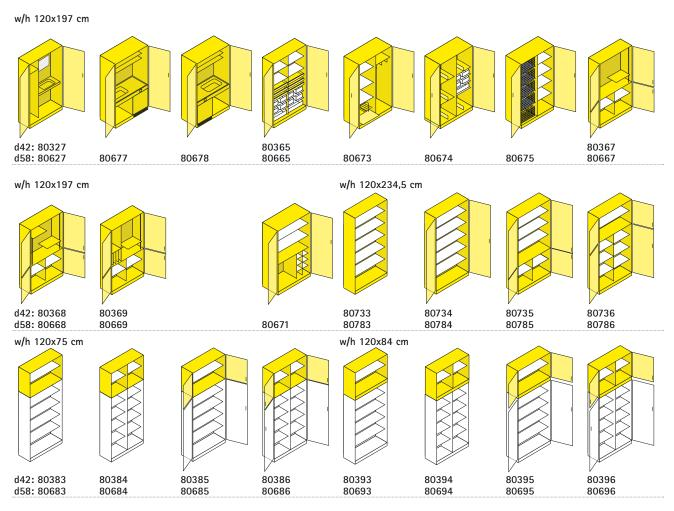
w/h 120x84,5 cm



S8-Typen-B120-1\_SY\_EN - 16.12.2007 - www.vs-furniture.com

# SYSTEM INFORMATION Serie 80000 Cupboard types 120 cm wide (Part 1).





S8-Typen-B120-2\_SY\_EN - 16.12.2007 - www.vs-furniture.com

# SYSTEM INFORMATION Serie 80000 Cupboard types 120 cm wide (Part 2).



w/h 70x84,5 cm w/h 105x84,5 cm w/h 140x84,5 cm

d42: 80840	80841	80842			 
w/h 60x75 cm		w/h 80x75 cm			
	F				
d33: 80820	80821	80822	80800	80801	 

S8-Typen-Spezial\_SY\_EN - 03.03.2009 - www.vs-furniture.com

Serie 80000 Cupboard types. Special.