

GENERAL

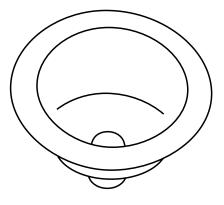
#16 gauge, type 316 stainless steel cup sink. 1-3/16" (30mm) flat rim with crimped edges. Drain is 1-1/2" (38mm) I.P.S. x 2-1/4" (57mm) long type 316 stainless steel nipple with cross bar.

(CHECK MODEL SPECIFIED)

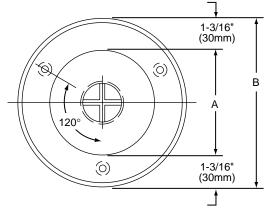
- ☐ CUPR4
- ☐ CUPR5
- ☐ CUPR6

SINK DIMENSIONS

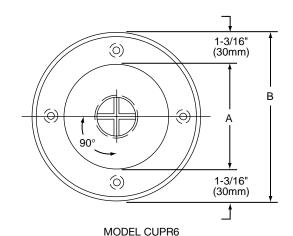
Model	A		В		С		D		Cutout in Countertop		Ship Wt.
Number	in.	mm	in.	mm	in.	mm	in.	mm	in.	mm	Lbs.
CUPR4	4	102	63/8	162	4	102	2	51	53/4	146	3
CUPR5	5	127	73/8	187	4	102	13/4	44	63/4	171	3
CUPR6	61/2	165	87/8	225	5	127	31/4	83	81/4	210	4

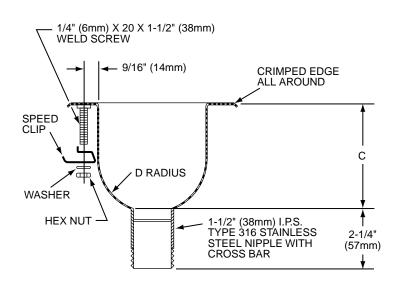


Model CUPR4









In keeping with our policy of continuing product improvement, Elkay reserves the right to change product specifications without notice.

This specification describes an Elkay product with design, quality and functional benefits to the user. When making a comparison of other producers' offerings, be certain these features are not overlooked.

(Rev. 11/04) 3-57A