

Mystic® and Asana® Undermount Single Bowl Sinks Models ELUH9, ELUH12, ELUH16, ELUH12FB, ELUH16FB;

ELUH12LV and ELUH16LV Lavatory with Overflows

GENERAL

Highest quality sink formed of #18 (1.2mm) gauge, type 304 (18-8) nickel bearing stainless steel. Undermount.

DESIGN FEATURES

Bowl Depths: See chart on next page.

Finish: Exposed surfaces are hand blended to a lustrous satin finish.

Underside: Underside of sink is fully protected by heavy duty Sound Guard™ undercoating to reduce condensation and deaden sound.

Models ELUH12LV and ELUH16LV single bowl undermount lavatory sinks include overflow assembly.

OTHER

Drain Opening: 1-1/2" (38mm) (ELUH12LV and ELUH16LV), 2" (51mm) (ELUH9, ELUH12 and ELUH16), 3-1/2" (89mm) (ELUH12FB and ELUH16FB).

Note: All Elkay undermount sinks are designed to affix to the underside of any solid surface countertop.

These sinks comply with Standard ASME A112.19.3.



These sinks are listed by the International Association of Plumbing and Mechanical Officials as meeting the requirements of the Uniform Plumbing Code.

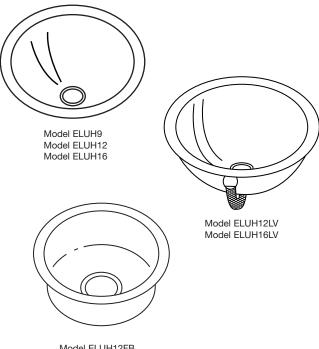
OPTIONAL ACCESSORIES

Bottom Grid: LKWRBG12SS (ELUH12FB); LKWRBG16SS (ELUH16FB).

Drain: LK174, LK175 (ELUH12LV, ELUH16LV); LK36 (ELUH9, ELUH12, ELUH16; LK99 (ELUH12FB, ELUH16FB).

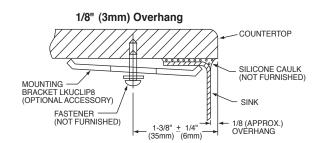
Rinsing Basket: LKWRB12SS (ELUH12FB).
Utensil Caddy for Rinsing Basket: LKWUCSS.

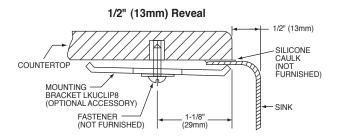
Mounting Bracket: LKUCLIP8. Recommended Cleaner: LKSB16EA.



Model ELUH12FB Model ELUH16FB

Installation Profile of ELUH Single Bowl Models





TEMPLATE IS NOT INCLUDED. PLEASE VISIT ELKAYUSA.COM FOR SINK TEMPLATE.

MAKE SURE THE TEMPLATE YOU CHOOSE WILL GIVE YOU THE DESIRED INSTALLATION LOOK.

ELKAY'S TEMPLATES PROVIDE EITHER A 1/2" REVEAL OF THE SINK FLANGE OR 1/8" OVERHANG

OF THE COUNTERTOP OVER THE SINK BOWL OPENING.

SEE OTHER SIDE FOR PRODUCT DIMENSIONS.

In keeping with our policy of continuing product improvement, Elkay reserves the right to change product specifications without notice.

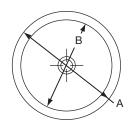
This specification describes an Elkay product with design, quality and functional benefits to the user. When making a comparison of other producers' offerings, be certain these features are not overlooked.

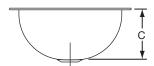


SINK DIMENSIONS*

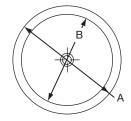
Model Number	Outside Diameter A	Inside Diameter B	Depth C	Drain Opening	Cutout in Countertop	Minimum Cabinet Size	Includes Overflow Assembly
ELUH9	11 ³ / ₈ (289mm)	9 (229mm)	4 ³ / ₄ (121mm)	2 (51mm)	See Template**	15 (381mm)	No
ELUH12	14 ³ / ₈ (365mm)	12 (305mm)	6 (152mm)	2 (51mm)		18 (457mm)	No
ELUH12FB	14 ³ / ₈ (289mm)	12 (229mm)	6 (121mm)	3 ¹ / ₂ (89mm)		18 (381mm)	No
ELUH12LV	14 ³ / ₈ (289mm)	12 (229mm)	6 (121mm)	1 ¹ / ₂ (38mm)		18 (381mm)	Yes
ELUH16	18 ³ / ₈ (467mm)	16 (406mm)	8 (203mm)	2 (51mm)		24 (610mm)	No
ELUH16FB	18 ³ / ₈ (467mm)	16 (406mm)	8 (203mm)	3 ¹ / ₂ (89mm)		24 (610mm)	No
ELUH16LV	18 ³ / ₈ (467mm)	16 (406mm)	8 (203mm)	1 ¹ / ₂ (38mm)		24 (610mm)	Yes

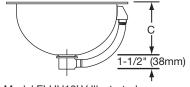
^{*}Length is left to right. Width is front to back.
**Template and countertop mounting clips are packed with every sink.



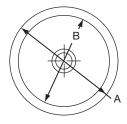


Model ELUH9 Illustrated Model ELUH12 Illustrated Model ELUH16 Illustrated





Model ELUH12LV Illustrated Model ELUH16LV Illustrated





Model ELUH12FB Illustrated Model ELUH16FB Illustrated