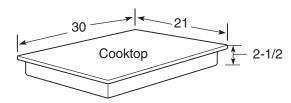
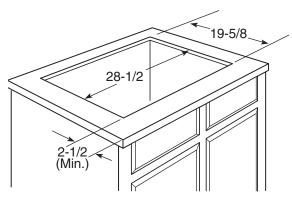


## **GE Appliances**

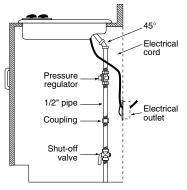
# JGP337SEJ/WEJ/CEJ/BEJ – GE® 30" Built-In Gas Cooktop

### **Dimensions (in inches)**



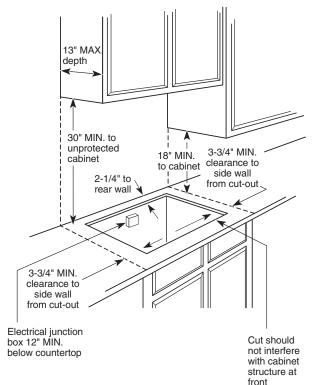


#### **Gas Connection**



**Specification Created 1/04** 

## **Counter Installation Dimensions (in inches)**



**AGA Requirement:** All gas cooktop models required 7/16" free area below cooktop height to combustible material. 0" Clearance is required between left and right sides of cooktop below countertop. Requires 18" minimum from countertop to adjacent overhead cabinets.

**Note:** If installing with a GE Profile™ Telescopic Downdraft System, consult both cooktop and downdraft installation instructions packed with product before installing. Cooktop gas/electric supply may need to be re-routed to install downdraft

Electrical Rating: 120V, 60Hz, 5A

### **Installation With Single Wall Oven Information:**

30" Gas Cooktops are approved for use over select GE 27" Wall Ovens. 30" and 36" Gas cooktops are approved for use over 30" Wall Ovens. Refer to cooktop and wall oven installation instructions packed with product for current dimensional data.

**Installation Information:** Before installing, consult installation instructions, packed with product, for current dimensional data.

#### **Optional Gas Range Wok Accessory**

(Available at Additional Cost)

**JXWK**-Wok Accessory sits on top of maximum burner grate to hold a round bottom wok.



For answers to your Monogram,® GE Profile™ or GE® appliance questions, visit our website at GEAppliances.com or call GE Answer Center® service, 800.626.2000.



# **GE Appliances**

# JGP337SEJ/WEJ/CEJ/BEJ – GE® 30" Built-In Gas Cooktop



### **Features and Benefits**

- Tempered glass cooktop Delivers a smooth, uniform surface for an attractive appearance that's easy-to-clean
- Sealed cooktop burners Eliminate the space between the burners and the cooktop to help contain spills and boil over liquids, ensuring easy cleanup
- High output burner Provides a powerful 12,000 BTU burner output for efficient heat-up and boiling
- Precise simmer burner Offers the low setting of 600 BTUs, ensuring more temperature control for simmering
- Porcelain drip bowls —Contain minor spills and are removable for cleaning in the sink or dishwasher
- Dishwasher safe grates Durable grate construction can be placed into the dishwasher for easy cleaning and maintenance
- Deluxe cast grates Constructed from a premium cast iron material for a long-lasting performance and durability
- Model JGP337SEJSS Stainless steel
- Model JGP337WEJWW White on white
- Model JGP337CEJCC Bisque on bisque
- Model JGP337BEJBB Black on black